

Period covered: May 20, 2021 to May 31, 2022

Date Range

5/20/2021

6/2/2022



5823

05-20-2021 To Date

Total Patients Served

1486

05-20-2021 To Date

Unique Patients Served

6228

05-20-2021 To Date

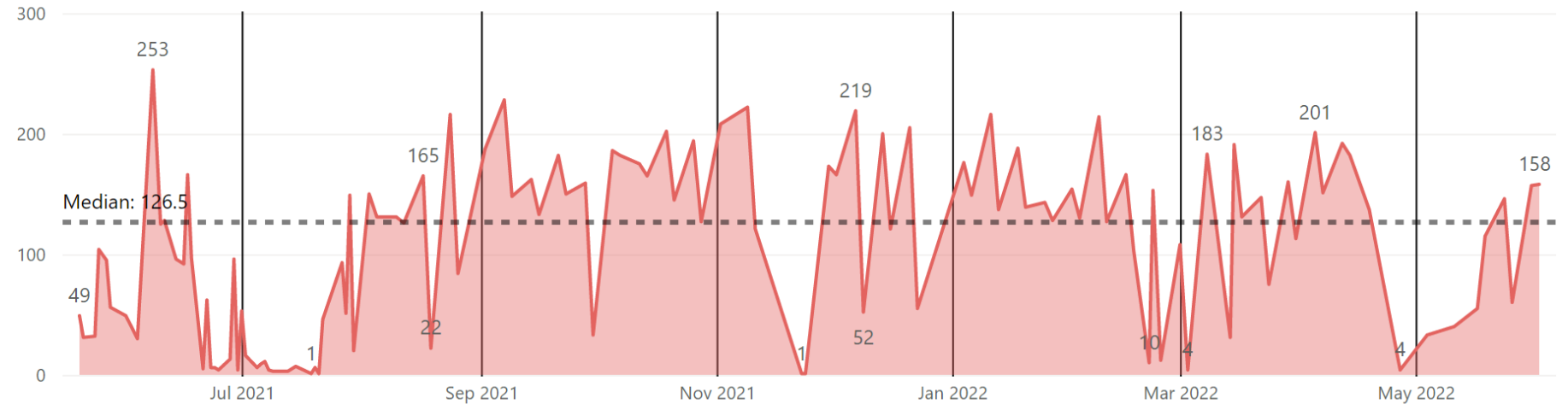
Prescriptions Dispensed

\$898K

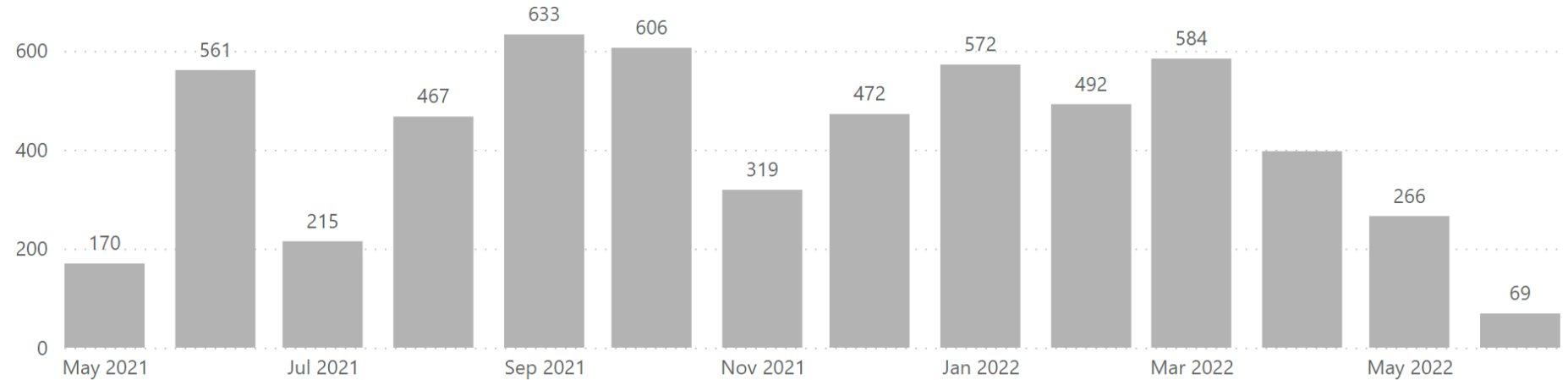
05-20-2021 To Date

Cost (TT\$)

Patients Served Daily



Patients Served Monthly



Date Range

5/20/2021

6/2/2022



5823

05-20-2021 To Date
Total Patients Served

1486

05-20-2021 To Date
Unique Patients Served

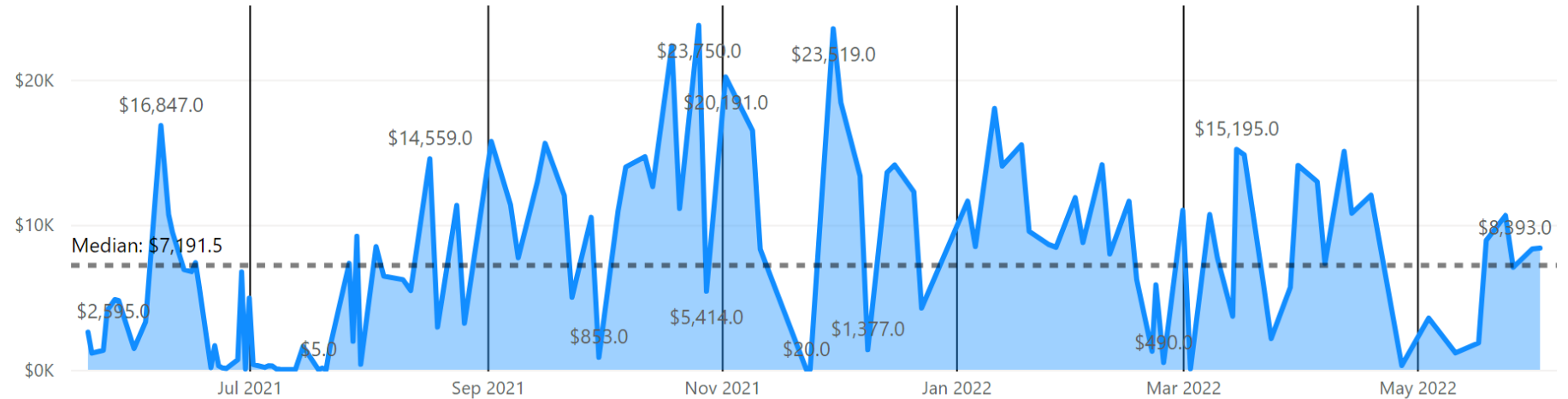
6228

05-20-2021 To Date
Prescriptions Dispensed

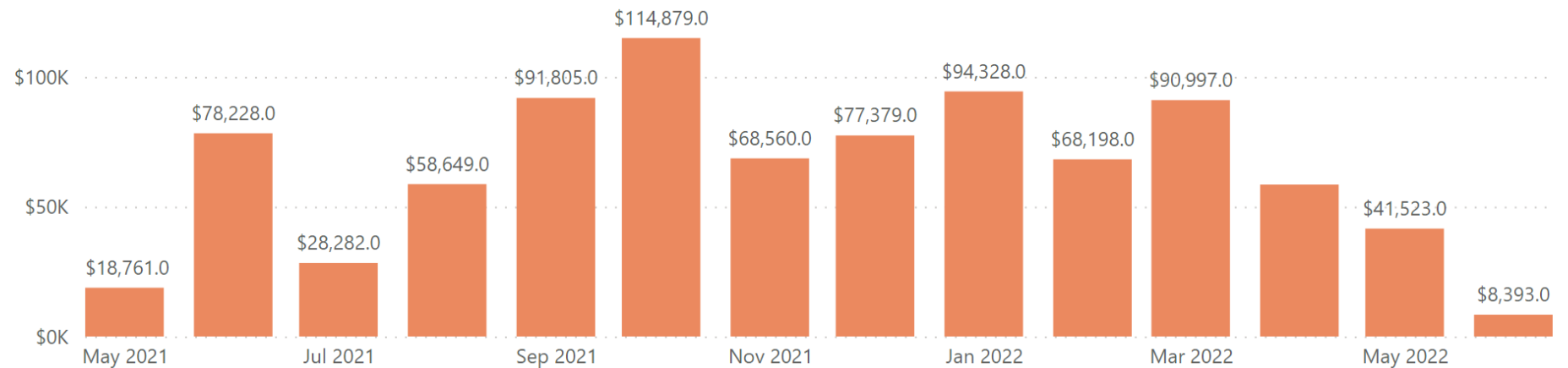
\$898K

05-20-2021 To Date
Cost (TT\$)

Cost By Date



Cost(TT\$) by Month



Date Range

5/20/2021

6/2/2022



5823

05-20-2021 To Date
Total Patients Served

1486

05-20-2021 To Date
Unique Patients Served

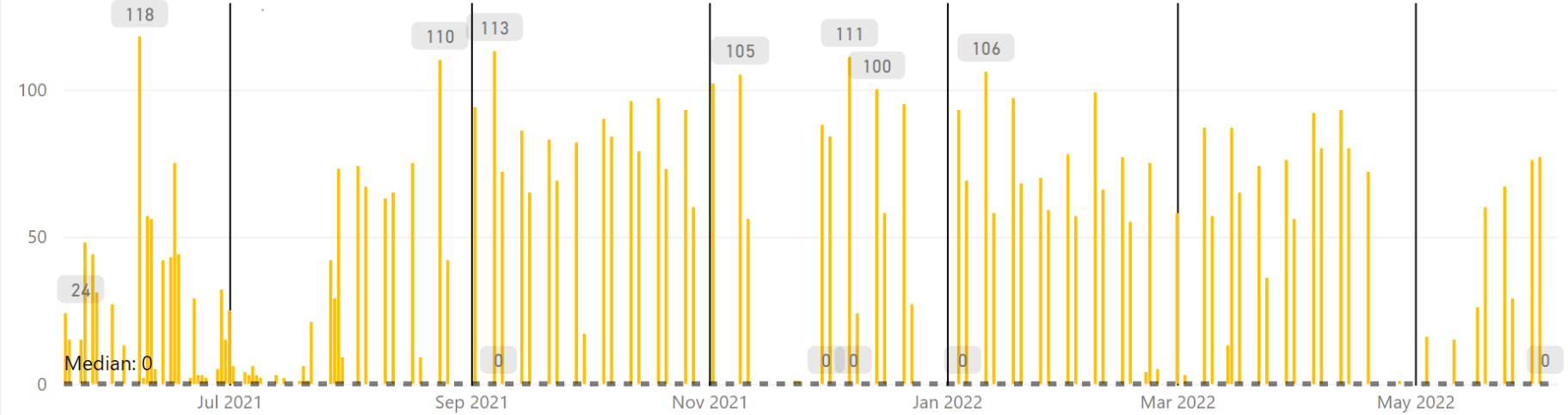
6228

05-20-2021 To Date
Prescriptions Dispensed

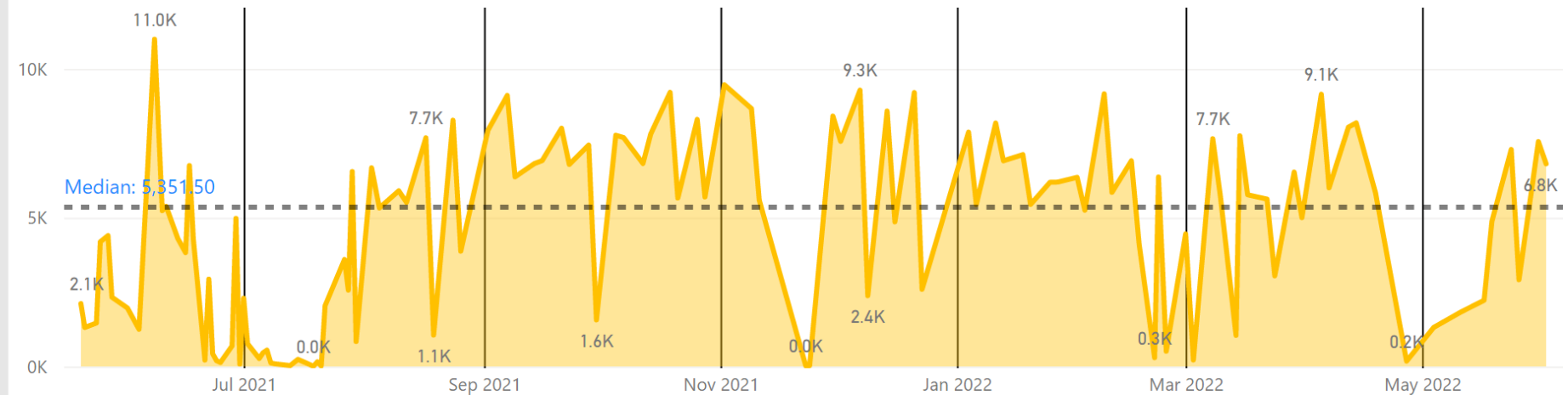
\$898K

05-20-2021 To Date
Cost (TT\$)

Prescriptions Dispensed



Medicines Dispensed



Date Range

5/20/2021

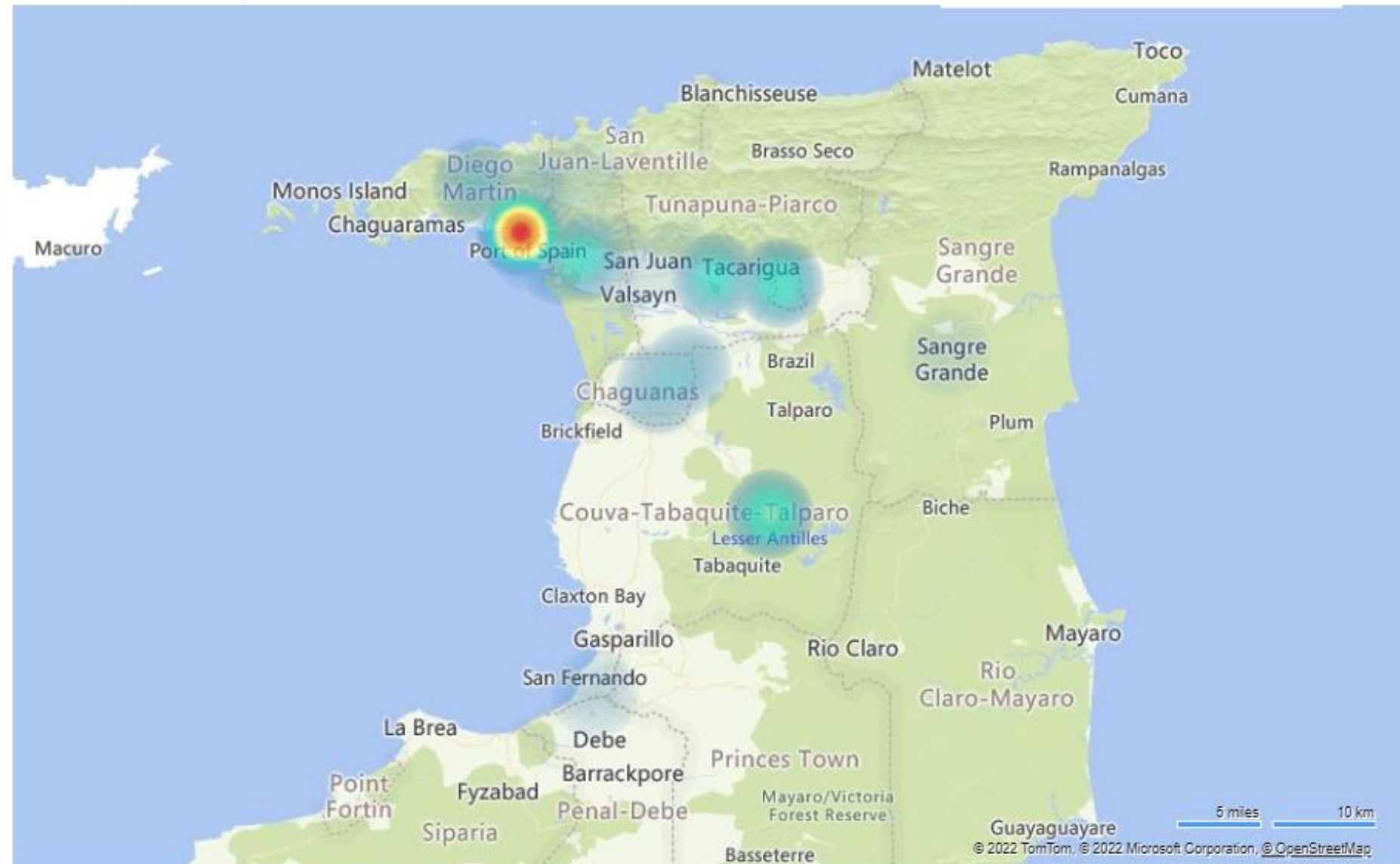
6/2/2022



Heat Map of Unique Patients Served

Total Unique Patients Served with known address : 1364

Total Unique Patients Served with unknown address : 122



Area Name	Unique Patients Served
San Juan	606
Barataria	194
Santa Cruz	184
Laventille	146
Aranguez	51
Port of Spain	48
Arouca	45
Tunapuna	42
Maracas	20
Diego Martin	12
Chaguanas	5
Valsayn	4
Arima	3
Cunupia	1
Maraval	1
San Fernando	1
Sangre Grande	1

Gender Split

Male
43%Female
57%

Unique Patients Served & Cost

BARATARIA

100%

1486

100%

\$898K

Cost By Patient (Top 5)

9% of Total Cost

Patient Type

☐ Barataria☐ Non Barataria

Medicine

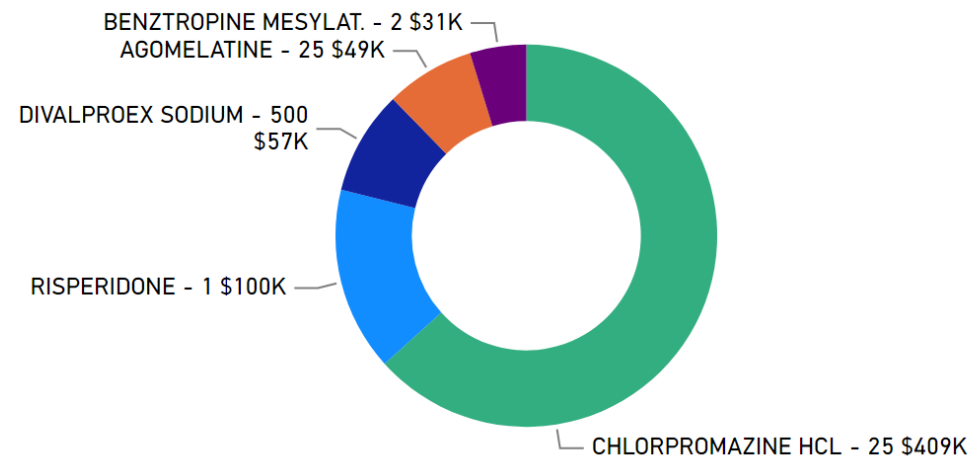
All

Gender

☐ Female☐ Male

Patients	Age	Units Dispensed	Cost(TT\$)
DIP-228520	63	60.00	\$13,941.0
DIP-228231	41	60.00	\$10,843.0
DIP-227753	61	60.00	\$9,324.0
DIP-226809	67	112.00	\$8,673.0
DIP-227709	90	56.00	\$7,225.0

Cost By Medicine (Top 5 Dispensed) \$645K

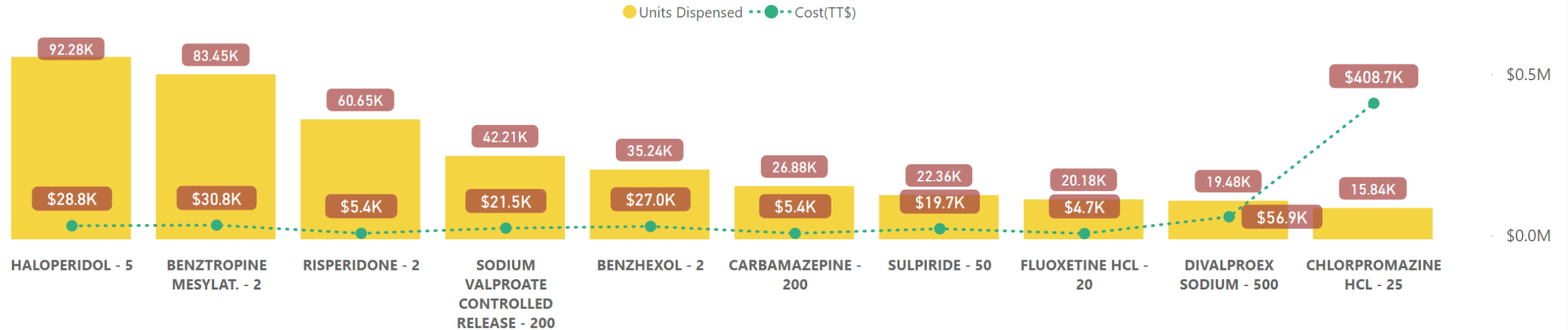


Top 5 dispensed medicines

72% of Total Cost

919 (62%) Female 481 (32%)
Male 438 (29%)of patients served have received
Top 5 medicines

Most Frequently Dispensed Medicines (Top 10)



The cost of Top 10 most frequently dispensed medicines is **\$609K**
68% of Total Cost

1,214 82% of patients served have received Top 10 most frequently dispensed medicines

Gender	Count	Percentage
Male	562	(44%)
Female	652	(38%)

Date Range

5/20/2021

6/2/2022



5823

05-20-2021 To Date
Total Patients Served

1486

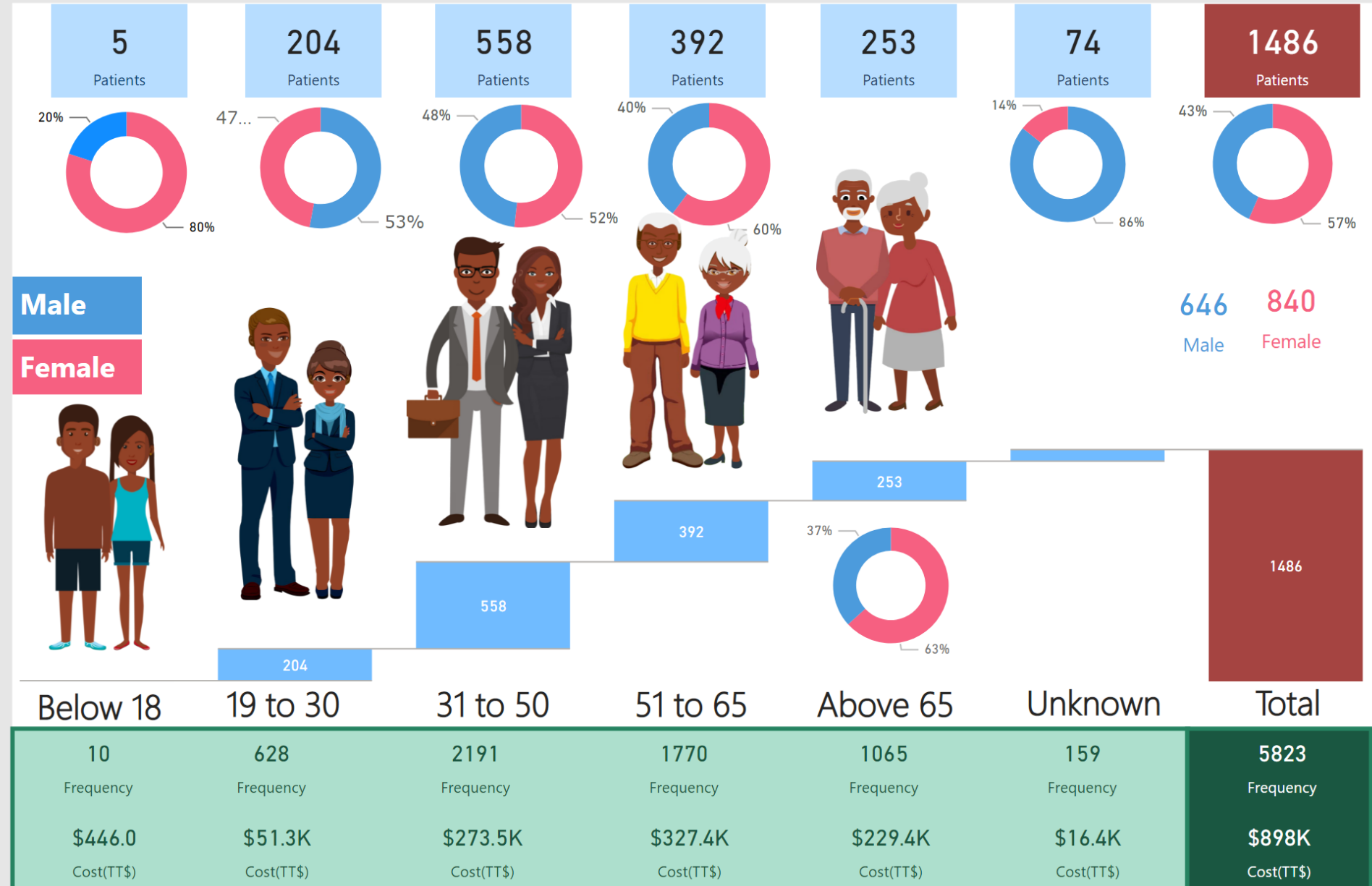
05-20-2021 To Date
Unique Patients Served

6228

05-20-2021 To Date
Prescriptions Dispensed

\$898K

05-20-2021 To Date
Cost (TT\$)



Date Range

5/20/2021

6/2/2022



Warehouse

- ☐ Select all
- ☐ Mainsite

Expiry Date

5/20/2021

4/27/2022



110

05-20-2021 To Date

#Units

\$67

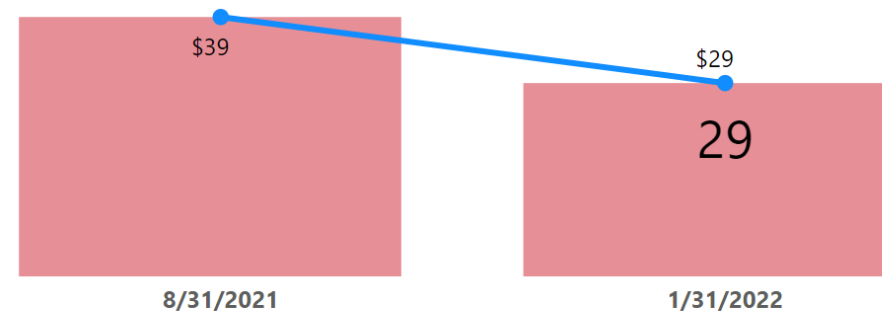
05-20-2021 To Date

Cost (TT\$)

List of Expired Medicines

Medicine Name	Batch Name	Catalog Number	Warehouse	Amount (TT\$)	#Units	Expiry Date
PHENOBARBITONE - 30	ET34869002	90000393	Mainsite	\$38.64	70	8/31/2021
PHENYTOIN SODIUM - 100	DR7065	90000252	Mainsite	\$28.80	40	1/31/2022

Amount of Expired Medicines (05-20-2021 To Date)





Warehouse

☐ Select all

Expiry Date

5/4/2022 5/4/2022



0

#Units

0

Amount (TT\$)

List of Expiring Medicines (Next 2 Months)

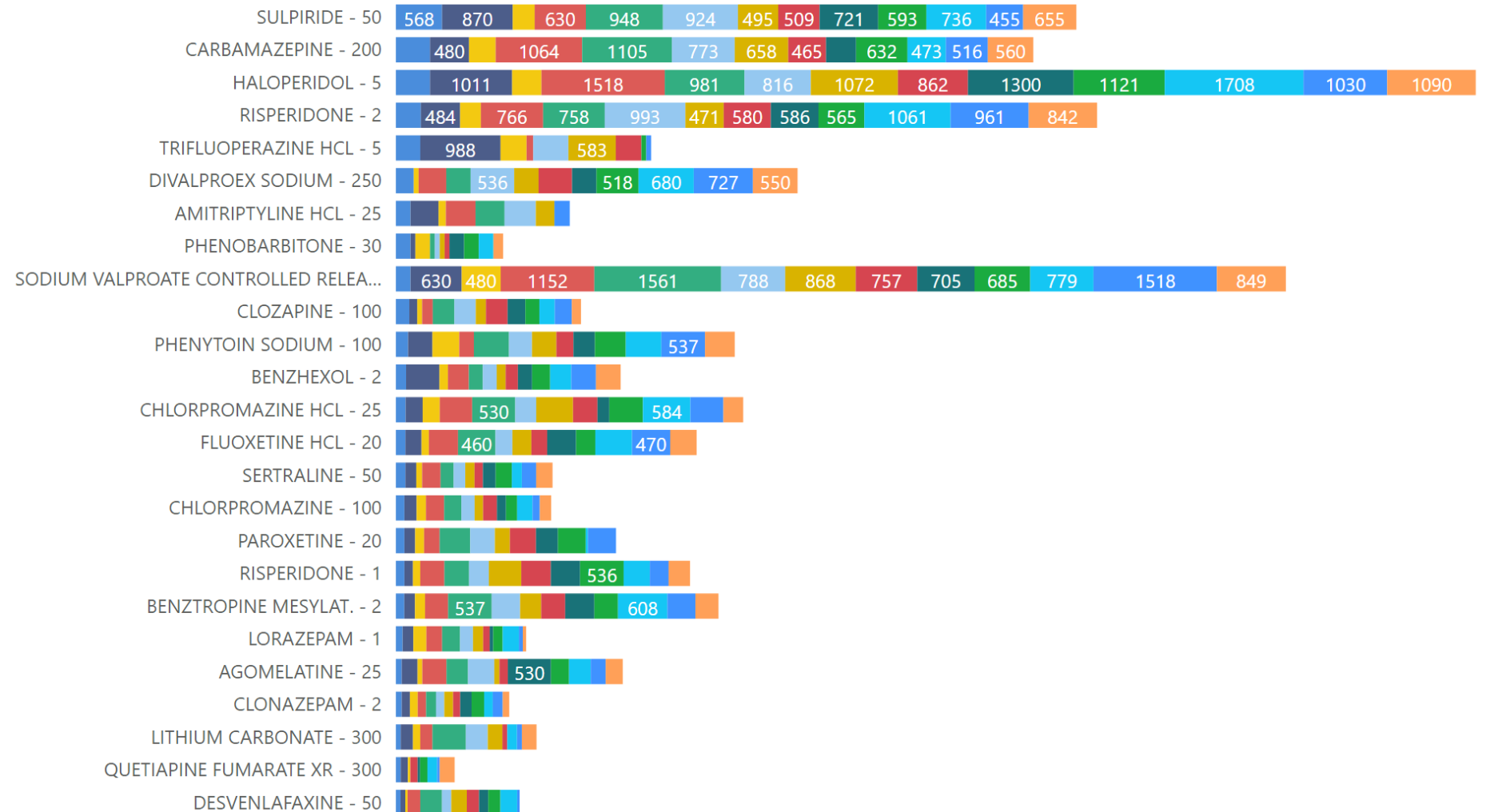
Medicine Name	Batch Name	Catalog Number	Warehouse	#Units Current Date	#Units 4 Weeks Back	#Units 8 Weeks back	Amount (TT\$)	Expiry Date
---------------	------------	----------------	-----------	---------------------	---------------------	---------------------	---------------	-------------



- ☐ AGOMELATINE - 25
- ☐ AMITRIPTYLINE HCL - 25
- ☐ BENZHEXOL - 2
- ☐ BENZTROPINE MESYLAT. - 2
- ☐ CARBAMAZEPINE - 200
- ☐ CHLORPROMAZINE - 100
- ☐ CHLORPROMAZINE HCL - 25
- ☐ CLONAZEPAM - 2
- ☐ CLOZAPINE - 100
- ☐ DESVENLAFAXINE - 50
- ☐ DIAZEPAM - 5
- ☐ DIVALPROEX SODIUM - 250

Total Requisition Stock To Buy/(Surplus)

Total Value of Requisition Stock (TT\$)

[illegible]

Date Range

5/20/2021

6/2/2022



5823

05-20-2021 To Date

Total Patients Served

1486

05-20-2021 To Date

Unique Patients Served

6228

05-20-2021 To Date

Prescriptions Dispensed

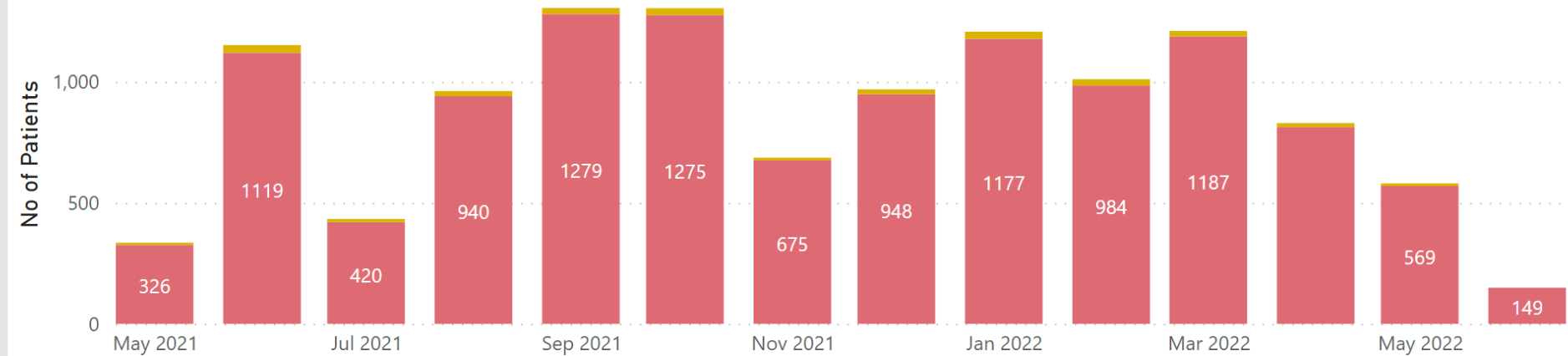
\$898K

05-20-2021 To Date

Cost (TT\$)

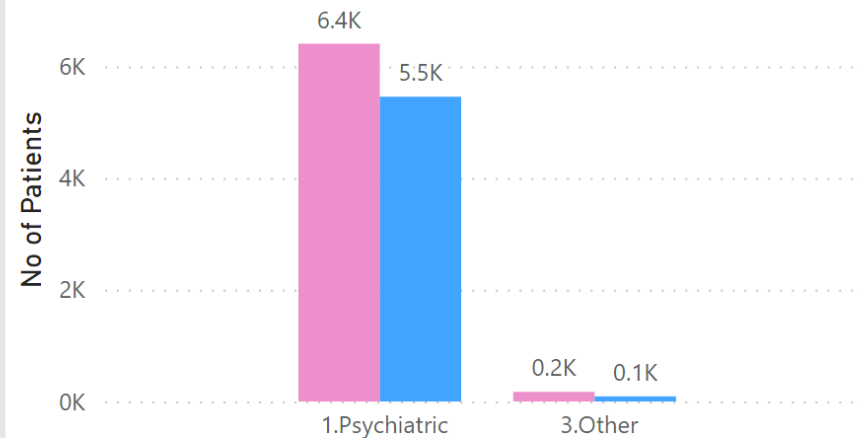
Distribution of Drugs to Number of Patients

Type of drug ● 1.Psychiatric ● 3.Other



Drugs Distribution Based On Gender

Gender ● Female ● Male



Distribution of Drugs Based On Cost

