

Credit Card Transaction Report

Total
Revenue
55M

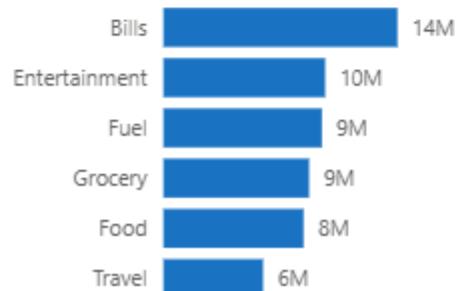
Transaction
Amount
45M

Total Interest
8M

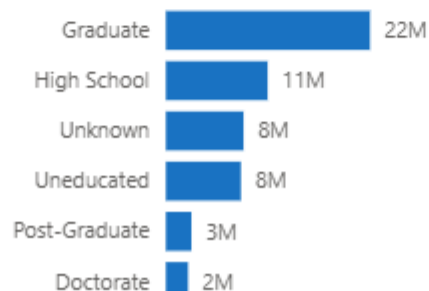
Transaction
Count
656K

Card_Category	Sum of Revenue	Sum of Total_Trans_Amt	Sum of Interest_Earned
Blue	4,61,39,397.74	36957875	64,95,887.74
Gold	24,54,072.16	2024078	3,73,784.16
Platinum	11,35,608.05	953314	1,61,629.05
Silver	55,86,332.28	4586746	8,12,081.28
Total	5,53,15,410.23	44522013	78,43,382.23

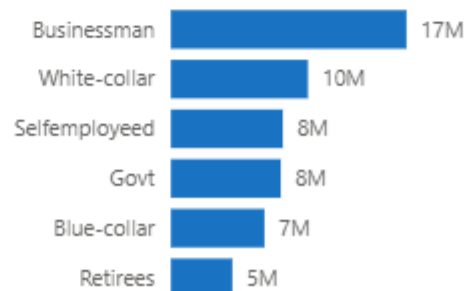
Revenue by Expenditure Type



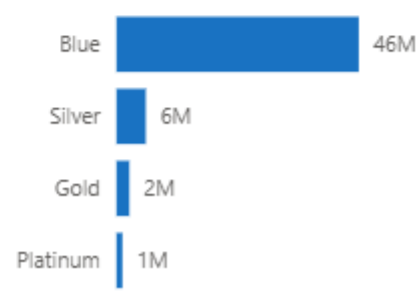
Revenue by Education Level



Revenue by Custom Job



Revenue by Card Category

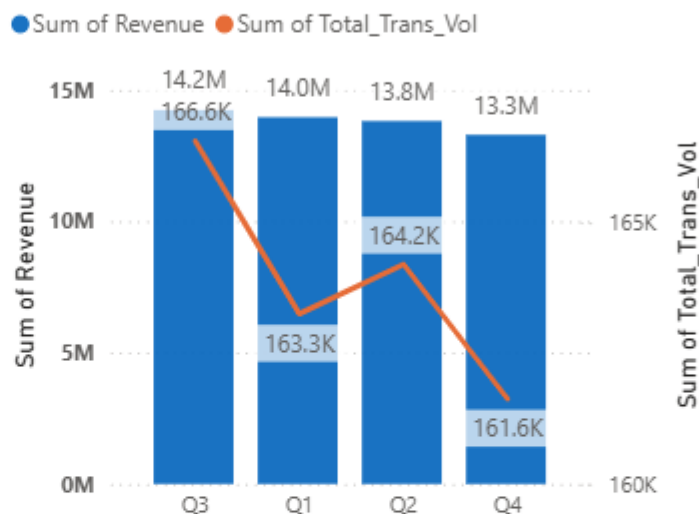


Week_Start_Date
All

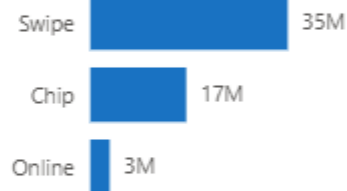
F M

Silver Blue Gold Platinum

QTR Revenue and Total_Trans_Vol



Revenue by Card Type



Credit Card Customer Report

Total
Revenue

55M

Total Income

576M

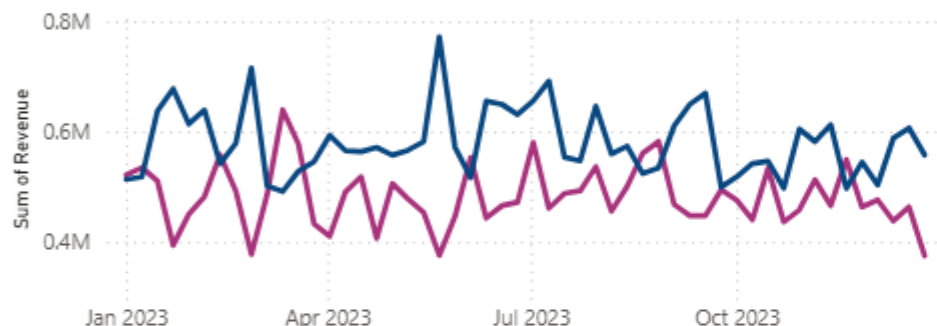
Total Interest

8M

Customer
satisfaction

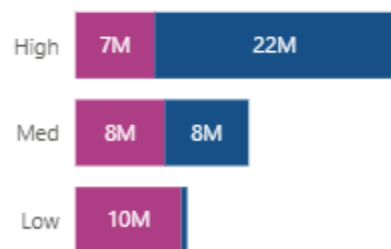
3.19

Revenue by week



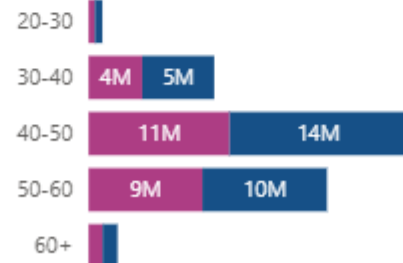
Revenue by Income group

Gender ● F ● M



Revenue by Age group

Gender ● F ● M



Q4

Q3

Q2

Q1

M

30M

F

25M

Week_Start_Date

All

Silver

Blue

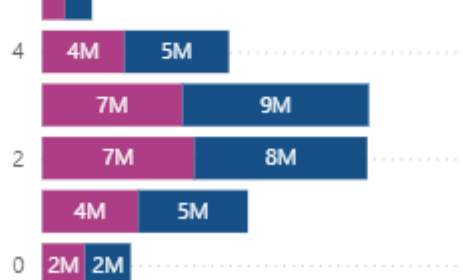
Gold

Platinum

Customer_Job	Sum of Revenue	Sum of Interest_Earned	Sum of Income
Blue-collar	69,04,278.57	9,52,800.57	72262158
Businessman	1,73,87,832.31	25,39,390.31	186959919
Govt	81,11,701.37	11,60,016.37	88773989
Retirees	45,35,184.24	6,30,359.24	48675030
Selfemployed	82,61,757.81	11,19,741.81	75313288
Total	5,53,15,410.23	78,43,382.23	575914439

Revenue by Dependent count

Gender ● F ● M



Revenue by Education level

Gender ● F ● M

