

WANDGUARD INSURANCE PVT. LTD.

CustomerID

All

ClaimNumber

All

5.98M

Premium Amount

600.55M

Coverage Amount

16.91M

Claim Amount

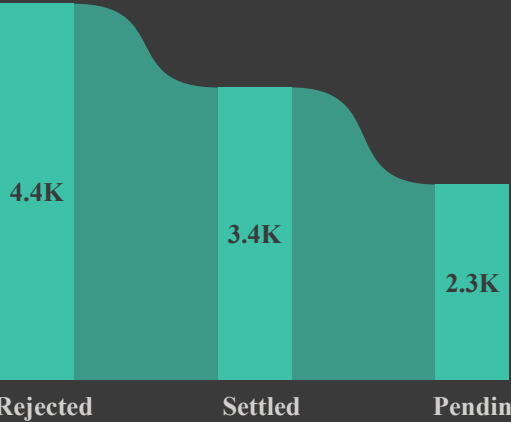
Female

5001

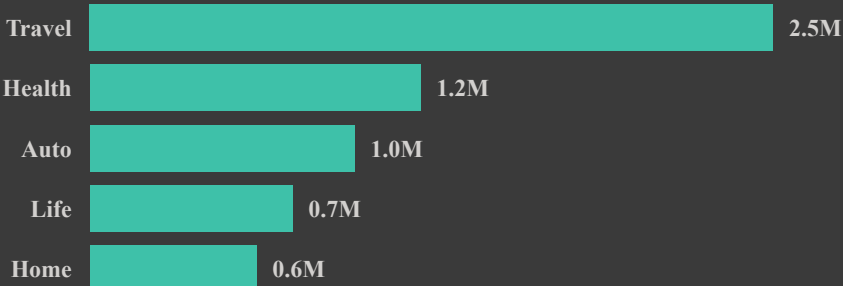
Male

5003

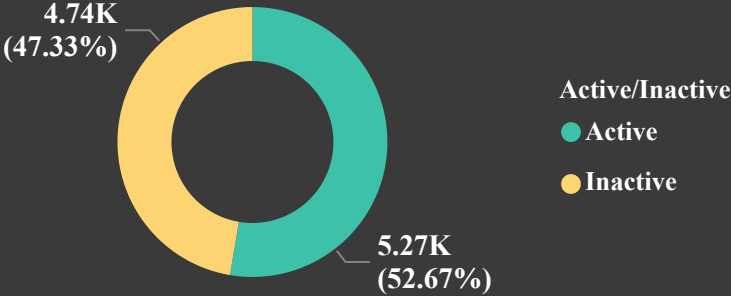
Number Of Claim by Claim Status



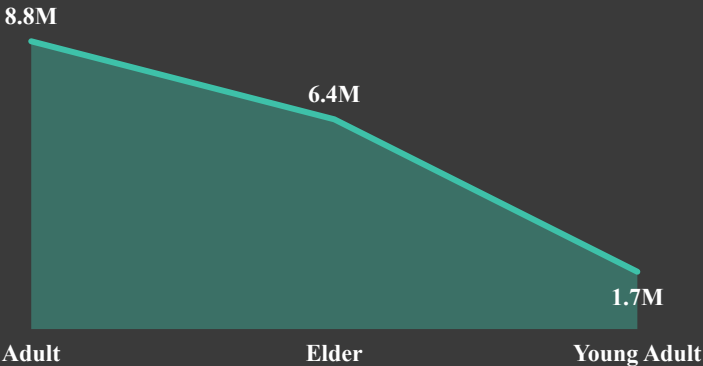
Premium Amount by Policy Type



Count of Active/Inactive Policies



Claim Amount by Age Group



PolicyType	Pending	Rejected	Settled	Total
Auto	10,58,322.67	0.00	16,66,024.45	27,24,347.12
Health	14,34,634.01	0.00	19,97,685.01	34,32,319.02
Home	6,24,844.16	0.00	9,70,918.49	15,95,762.65
Life	8,75,430.45	0.00	11,87,574.15	20,63,004.60
Travel	28,14,011.25	0.00	42,82,858.09	70,96,869.34
Total	68,07,242.53	0.00	1,01,05,060.19	1,69,12,302.73



PolicyNumber	CustomerID	ClaimNumber	Age	Gender	CoverageAmount	PremiumAmount	PolicyStartDate	PolicyEndDate	PolicyType	ClaimStatus	ClaimDate	ClaimAmount	Age Group
P1001	C1001	C1001	82	Female	65,868.12	426.09	03 December 2023	03 December 2024	Health	Rejected	NULL	0.00	Elder
P101	C101	C101	72	Female	33,225.14	545.35	15 June 2024	15 June 2025	Health	Rejected	NULL	0.00	Elder
P1013	C1013	C1013	85	Female	77,351.91	615.03	13 January 2024	13 January 2025	Health	Rejected	NULL	0.00	Elder
P1016	C1016	C1016	24	Male	44,888.74	981.69	25 September 2023	25 September 2024	Health	Rejected	NULL	0.00	Young Adult
P1020	C1020	C1020	64	Male	87,503.89	737.85	07 May 2024	07 May 2025	Health	Rejected	NULL	0.00	Elder
P1026	C1026	C1026	52	Male	46,944.22	376.09	06 April 2024	06 April 2025	Health	Settled	18-09-2024	2,494.95	Adult
P1027	C1027	C1027	64	Female	64,523.89	1,038.43	01 August 2023	01 August 2024	Health	Pending	21-10-2023	970.72	Elder
P1029	C1029	C1029	73	Female	59,231.76	740.08	09 December 2023	09 December 2024	Health	Pending	19-05-2024	1,252.70	Elder
P1035	C1035	C1035	65	Female	29,652.55	1,049.82	15 August 2023	15 August 2024	Health	Rejected	NULL	0.00	Elder
P1038	C1038	C1038	32	Male	1,00,529.15	655.96	02 August 2023	02 August 2024	Health	Rejected	NULL	0.00	Adult
P1042	C1042	C1042	45	Male	39,875.75	439.16	01 February 2024	01 February 2025	Health	Pending	23-06-2024	3,693.75	Adult
P1046	C1046	C1046	35	Male	16,461.49	1,021.08	30 December 2023	30 December 2024	Health	Settled	28-04-2024	4,713.98	Adult
P1050	C1050	C1050	34	Male	26,746.38	701.40	23 March 2024	23 March 2025	Health	Rejected	NULL	0.00	Adult
P1051	C1051	C1051	69	Female	75,930.71	320.07	06 December 2023	06 December 2024	Health	Pending	08-01-2024	2,587.87	Elder
P1052	C1052	C1052	63	Male	19,436.46	992.27	22 January 2024	22 January 2025	Health	Rejected	NULL	0.00	Elder
P1053	C1053	C1053	85	Female	99,666.22	326.15	23 May 2024	23 May 2025	Health	Settled	13-04-2025	4,038.09	Elder
P1059	C1059	C1059	30	Female	1,05,064.35	192.73	02 December 2023	02 December 2024	Health	Pending	20-04-2024	4,126.04	Adult
P1060	C1060	C1060	24	Male	16,269.15	982.14	15 December 2023	15 December 2024	Health	Settled	02-01-2024	5,448.53	Young Adult
P1064	C1064	C1064	53	Male	89,232.62	887.12	02 November 2023	02 November 2024	Health	Rejected	NULL	0.00	Adult
P1065	C1065	C1065	39	Female	1,04,114.75	178.53	09 June 2024	09 June 2025	Health	Rejected	NULL	0.00	Adult
P1068	C1068	C1068	80	Male	97,067.54	494.46	17 October 2023	17 October 2024	Health	Rejected	NULL	0.00	Elder
P1078	C1078	C1078	28	Male	92,113.71	184.05	08 February 2024	08 February 2025	Health	Rejected	NULL	0.00	Adult
P1095	C1095	C1095	44	Female	91,789.09	1,071.83	19 November 2023	19 November 2024	Health	Rejected	NULL	0.00	Adult
P1097	C1097	C1097	37	Female	77,643.23	152.98	10 September 2023	10 September 2024	Health	Rejected	NULL	0.00	Adult
P1099	C1099	C1099	59	Female	37,450.67	746.32	26 December 2023	26 December 2024	Health	Pending	04-09-2024	4,785.85	Adult
P11	C11	C11	65	Female	46,868.19	333.20	04 August 2023	04 August 2024	Health	Rejected	NULL	0.00	Elder
P1110	C1110	C1110	77	Male	66,667.92	882.35	30 March 2024	30 March 2025	Health	Settled	31-10-2024	1,593.28	Elder
P1113	C1113	C1113	80	Female	26,468.01	831.59	10 August 2023	10 August 2024	Health	Settled	10-10-2023	573.87	Elder
P1116	C1116	C1116	25	Male	73,685.12	610.42	17 March 2024	17 March 2025	Health	Rejected	NULL	0.00	Adult
P1129	C1129	C1129	68	Female	57,331.59	683.03	13 December 2023	13 December 2024	Health	Rejected	NULL	0.00	Elder
P1130	C1130	C1130	49	Male	67,922.52	912.80	05 April 2024	05 April 2025	Health	Rejected	NULL	0.00	Adult
P1133	C1133	C1133	23	Female	54,673.89	693.67	14 September 2023	14 September 2024	Health	Settled	07-06-2024	2,256.64	Young Adult
P1141	C1141	C1141	19	Female	34,622.18	543.13	29 February 2024	28 February 2025	Health	Pending	14-08-2024	2,609.71	Young Adult
P1142	C1142	C1142	74	Male	33,078.78	513.28	17 December 2023	17 December 2024	Health	Settled	30-07-2024	5,202.99	Elder
P1154	C1154	C1154	57	Male	78,113.56	780.04	02 September 2023	02 September 2024	Health	Pending	30-07-2024	4,470.58	Adult
P1157	C1157	C1157	31	Female	75,965.30	314.58	20 February 2024	20 February 2025	Health	Settled	27-02-2024	5,237.32	Adult