

# blinkit

india's Last minute App

Outlet Location...

All

Outlet Size

All

Item Type

All

blinkit data  
analysis

DEVELOP BY-- ADITYA  
GUPTA

\$1.201681...

SUM OF SALES



\$141

AVG SALES



8523

NO OF ITEM



3.9

AVG RATING



Total Sales

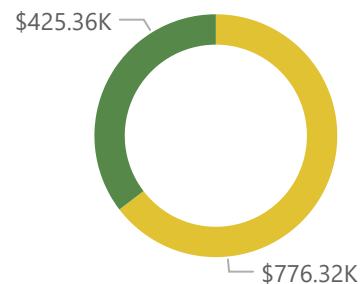
Avg Sales

No of Item

Avg Ratingn

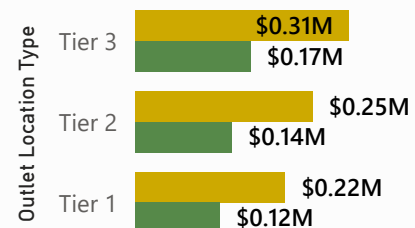
## FAT CONTENT

Low Fat Regular

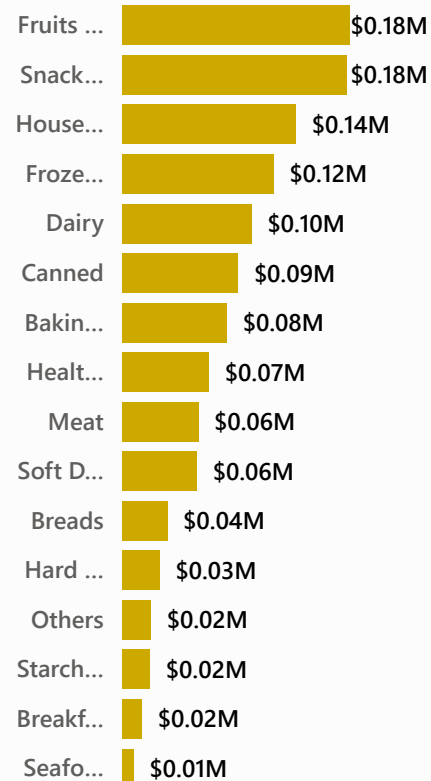


## FAT BY OUTLET

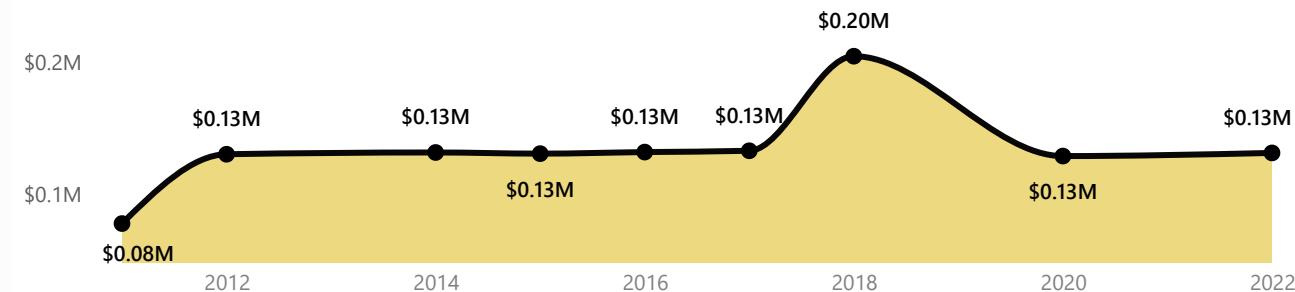
Low Fat Regular



## ITEM TYPE

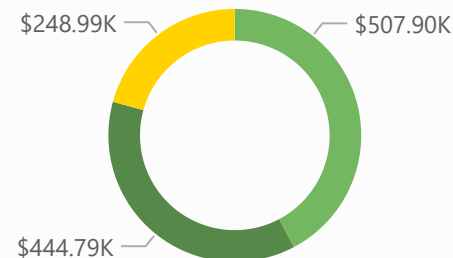


## OUTLET ESTABLISHMENT

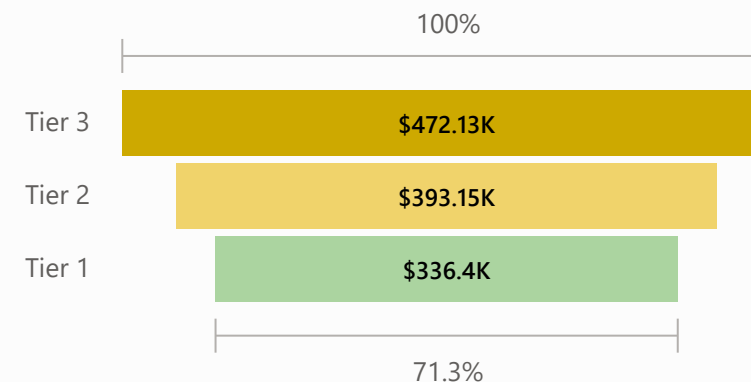


## OUTLET SIZE

Medium Small High



## OUTLET LOCATION



## OUTLET TYPE

Outlet Type	Total Sales	No of Item	Avg Sales	Avg Ratingn	sum of Item Visibility
Supermarket Type1	\$787.55K	5577	\$141	4	0.06
Grocery Store	\$151.94K	1083	\$140	4	0.10
Supermarket Type2	\$131.48K	928	\$142	4	0.06
Supermarket Type3	\$130.71K	935	\$140	4	0.06
Total	\$1,201.68K	8523	\$141	4	0.07