

2017 2018 2019 2020

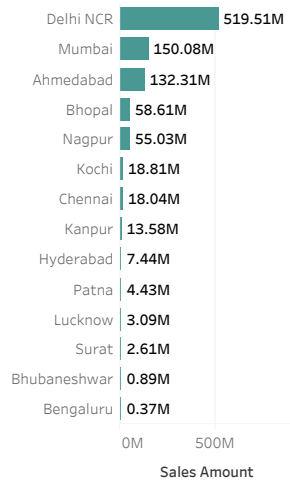
Jan Feb Mar Apr May Jun Jul Aug Sept Oct Nov Dec

Total Revenue
984.81M

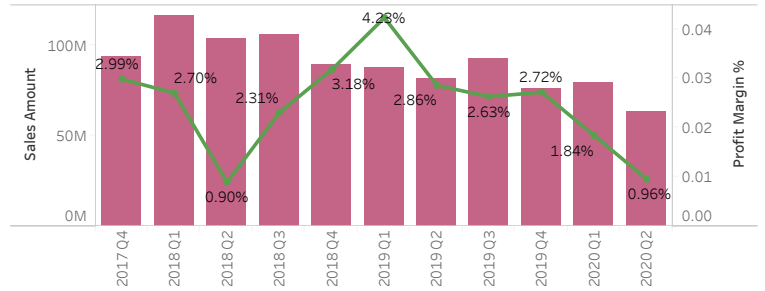
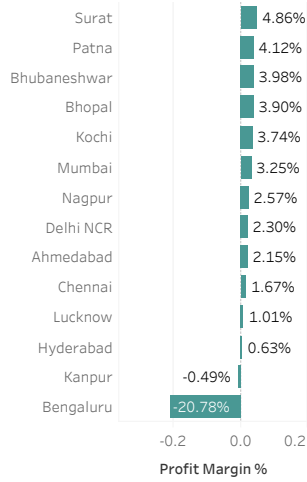
Total Profit
24.66M

Profit Trend

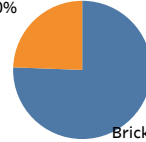
Revenue by Markets



Profit % by Market



E-Commerce
24.40%



Brick & Mortar
75.60%

Custmer Name	Sales Amount	Profit	Profit Margi..
Leader	16,529,970	1,246,643	7.54%
Electricalsquipo ..	1,330,361	87,623	6.59%
Power	5,727,123	353,695	6.18%
Elite	4,837,239	212,317	4.39%
Electricalsociety	17,489,935	724,632	4.14%
Nixon	43,893,083	1,785,811	4.07%
Sound	4,966,707	198,906	4.00%
Logic Stores	13,201,366	486,810	3.69%
Expression	430,368	15,086	3.51%
Flawless Stores	9,156,412	314,033	3.43%
Electricalslytical	49,644,189	1,688,260	3.40%