

DATE..11/04/23..

EXP. No...3.....


Aim:- Working with variable (Arithmetic operation)

Step 1:- Click on process \rightarrow Name \rightarrow Sequence \rightarrow Name.

Step 2:- Click on assign to form a variable.

Step 3:- Assign two variable 'A' and 'B' and Their value.

Step 4:- Click on message box and write The message you want to display addition.



Step 5:- Click on debug file \rightarrow Run file


Step 6:- The sum of value present in variable will displayed.

✓

DATE.....

EXP. No.....

Addition


 Message ... X

25

OK

Step-7:- After displaying sum of variable we click on ok button to see next other operation.

Step-8:

 Message ... X


5

OK

Subtraction


DATE.....

EXP. No.....

Step 9:- Message ... X

150

OK

Step 10:- Message ... X

1.5

OK