

Credit Card Transaction Report

Revenue

57M

Total Interest

8.0M

Trans Count

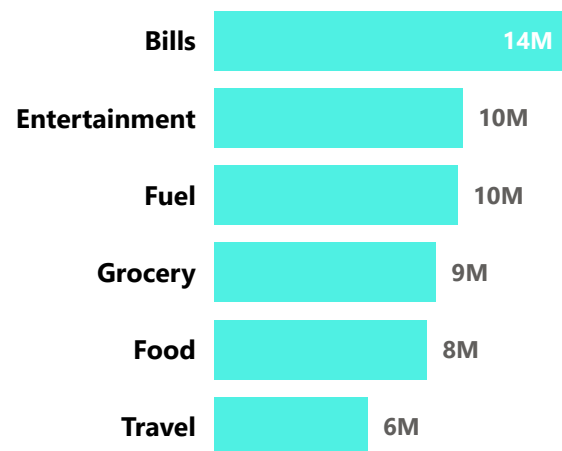
667.2K

Amount

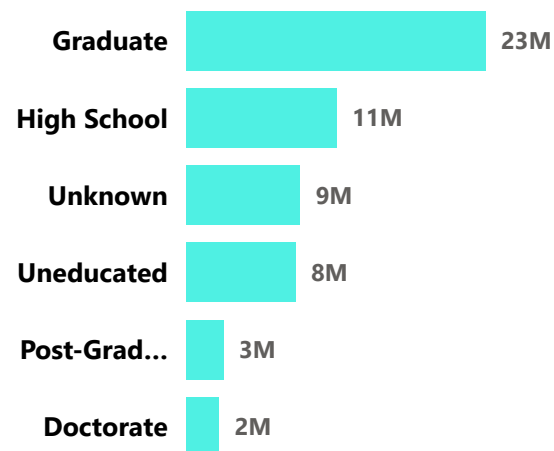
45.5M

Card_Category	Sum of Revenue	Sum of Interest_Earned	Sum of Total_Trans_Amt
Blue	47188612	6614173	37840749
Gold	2533682	384755	2091362
Platinum	1135608	161629	953314
Silver	5659109	821923	4647596
Total	56517011	7982480	45533021

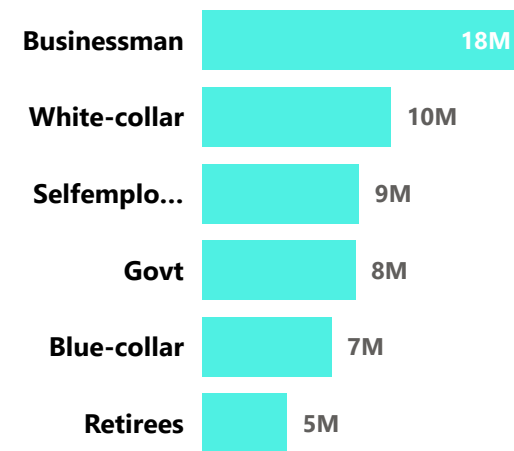
Revenue by Expenditure type




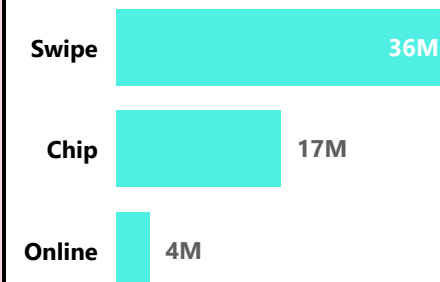
Revenue by Education Level



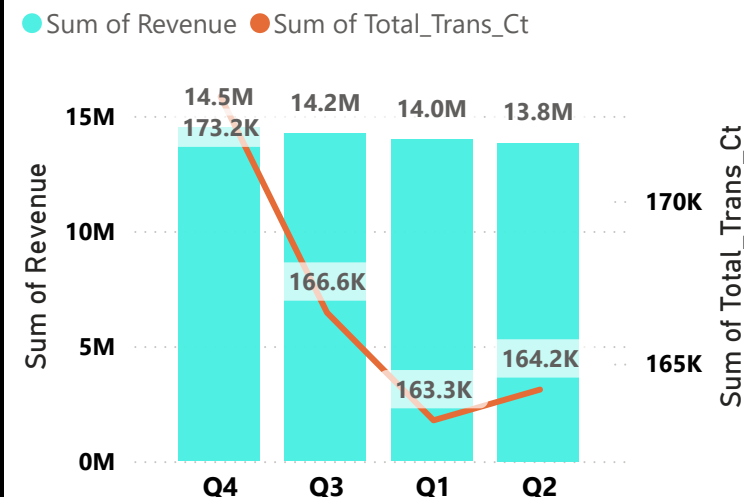
Revenue by Customer Job



Revenue by Use Type



QTR Revenue and Total Trans Count



Week Start Date

All

F

M

Low

Med

High

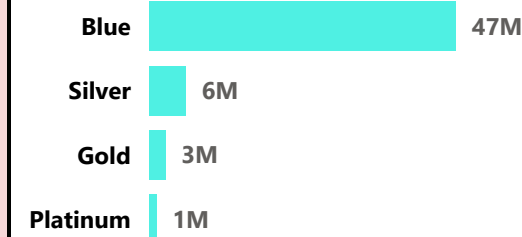
Gold

Silver

Blue

Plati...

Revenue by Card Category



Credit Card Customer Report

Revenue

57M

Total Interest

8.0M

CSS

3.2

Income

587.6M

Q4

Q3

Q2

Q1

Week Start Date

All

Gold

Silver

Blue

Plati...

Low

Med

High

M

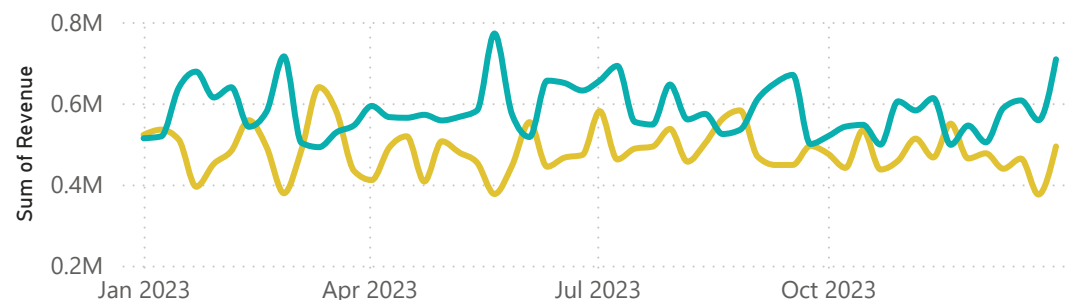
31M

F

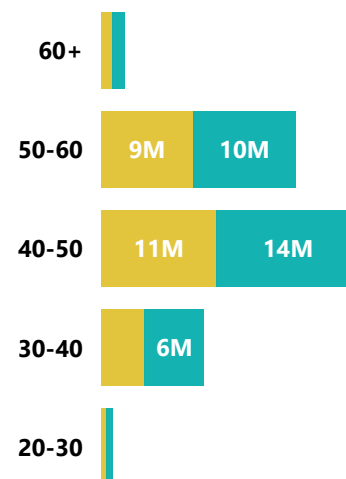
26M

Revenue by Week

Gender ● F ● M

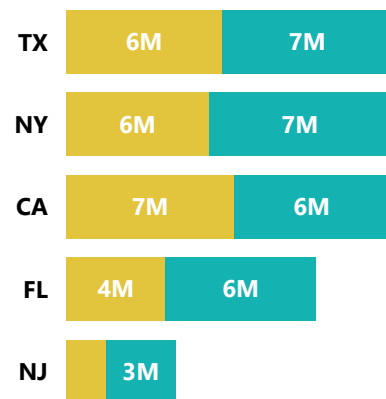


Revenue by Age Group

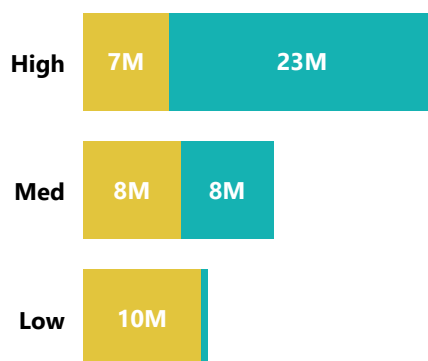


Customer_Job	Sum of Revenue	Sum of Interest_Earned	Sum of Income
Blue-collar	7040606	967751	73516911
Businessman	17697472	2584604	190350431
Govt	8335534	1182231	90834727
Retirees	4617448	641692	49619308
Selfemployed	8542826	1141510	77659931
Total	56517011	7982480	587599783

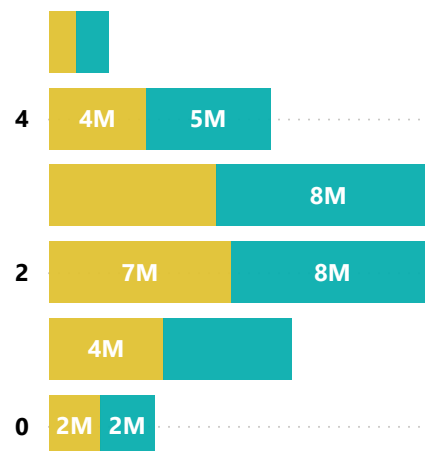
Revenue by Top 5 State



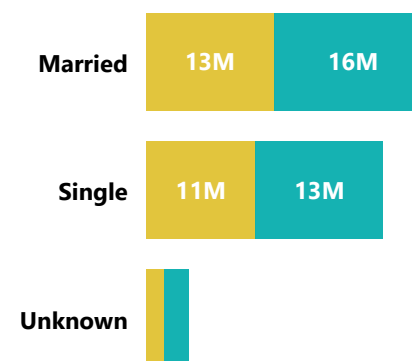
Revenue by Salary



Revenue by Dependent



Revenue by Marital Status



Revenue by Education

