

Credit Card Transaction Report



Week_Start_Date

All

Revenue

55M

Transaction Amt

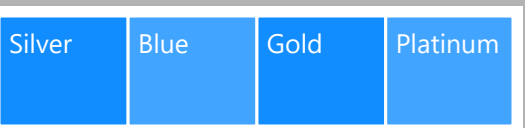
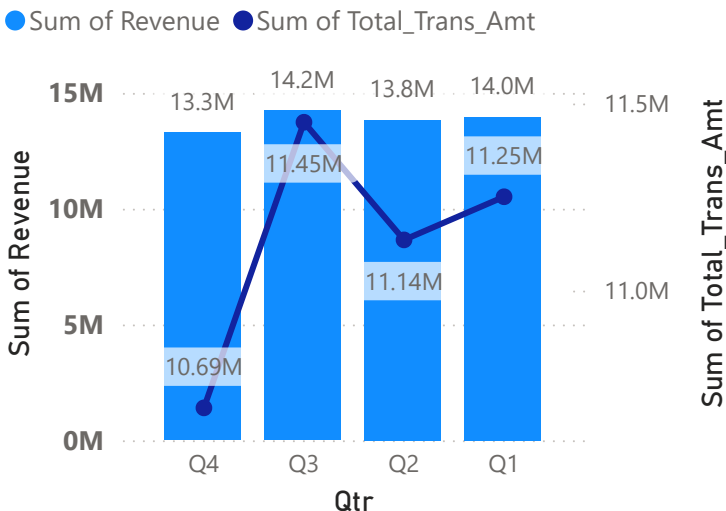
45M

Interest Earned

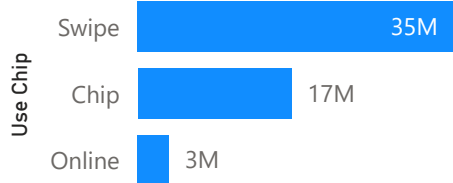
7.84M

Card_Category	Sum of Revenue	Sum of Total_Trans_Amt	Sum of Interest_Earned
Blue	46139521	36957875	6,495,887.74
Gold	2454073	2024078	373,784.16
Platinum	1135608	953314	161,629.05
Silver	5586343	4586746	812,081.28
Total	55315545	44522013	7,843,382.23

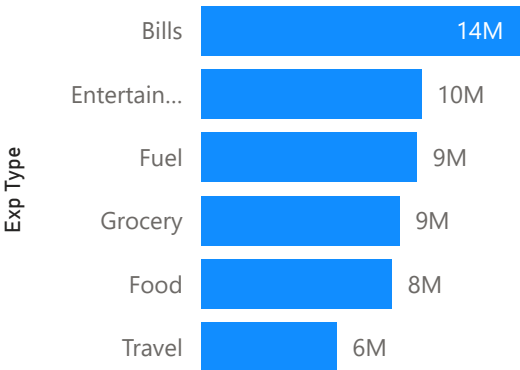
Revenue and Sum of Total_Trans_Amt by Qtr



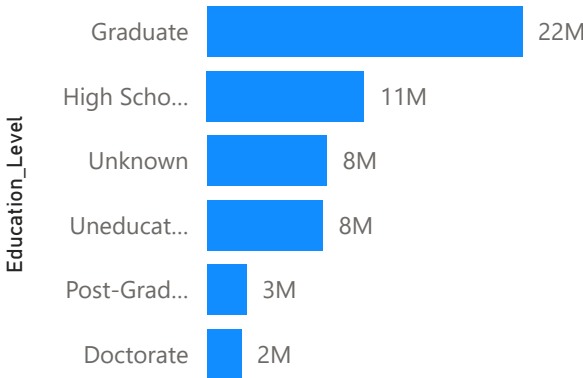
Revenue by Card type



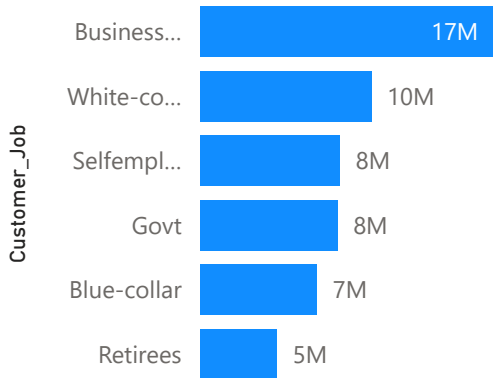
Revenue by Exp Type



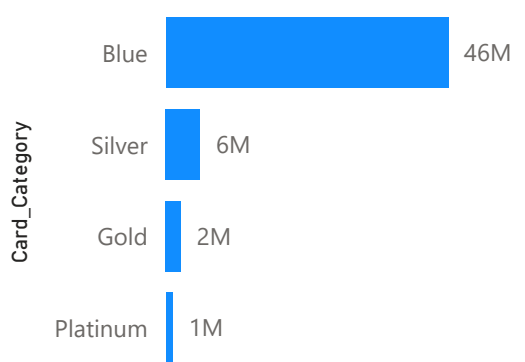
Revenue by Education_Level




Revenue by Customer_Job



Revenue by Card type



Credit Card Customer Report



Week_Start_Date

All

Revenue

55M

Income

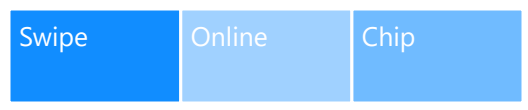

576M

Age

46

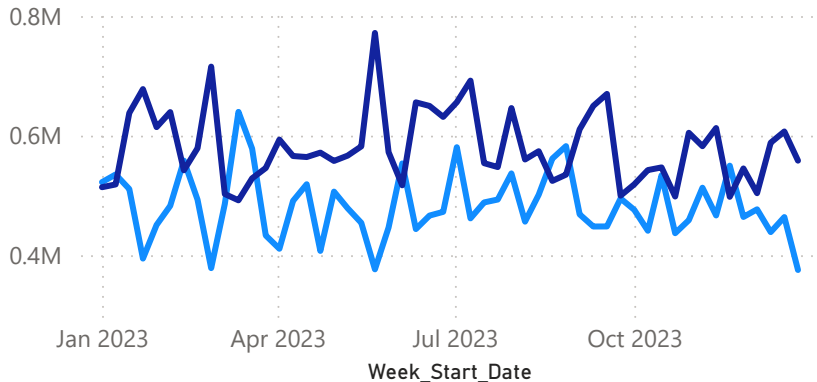
CSS

3.19



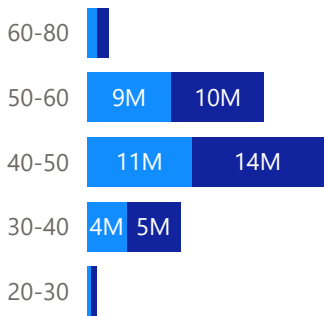
Sum of Revenue by Week_Start_Date and Gender

Gender ● F ● M



Revenue by Age

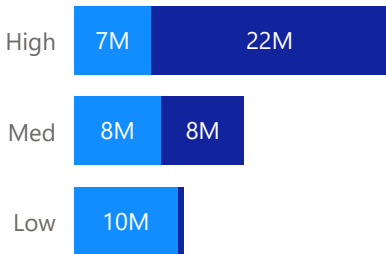
Gen... ● F ● M



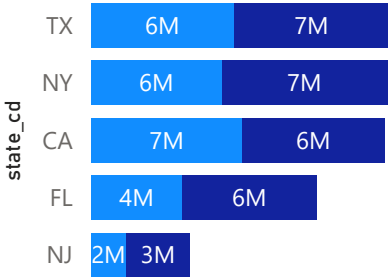
Customer_Job	Sum of Revenue	Sum of Income	Sum of Interest_Earned
--------------	----------------	---------------	------------------------

Blue-collar	6904307	72262158	952,800.57
Businessman	17387850	186959919	2,539,390.31
Govt	8111727	88773989	1,160,016.37
Retirees	4535195	48675030	630,359.24
Selfemployed	8261781	75313288	1,119,741.81
White-collar	10114685	103930055	1,441,073.93
Total	55315545	575914439	7,843,382.23

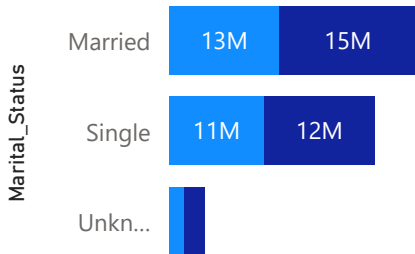
Revenue by Income



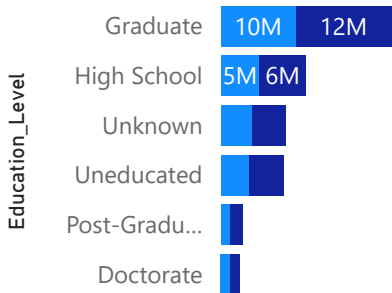
Revenue by State



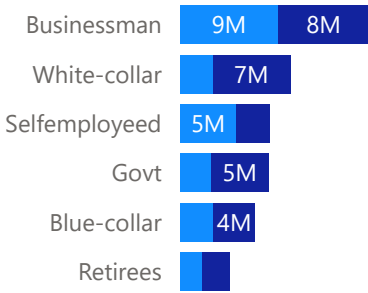
Revenue by Marital Status



Revenue by Education level



Revenue by Customer_job



Weeknum2	Week_Num	Current_week_revenue	Previous_week_revenue	wow_revenue
52	Week-52	933137	1070444	-12.83%
51	Week-51	1070444	1026553	4.28%
50	Week-50	1026553	980160	4.73%
49	Week-49	980160	1008780	-2.84%
48	Week-48	1008780	1047116	-3.66%
47	Week-47	1047116	1078921	-2.95%
46	Week-46	1078921	1094932	-1.46%

Sum of Revenue by Card_Category

