

# Stocks Dashboard

Apple Inc

AAPL

▲ 0.55 %

Current Value

\$ 211.18

Amazon.com Inc

AMZN

▲ 1.01 %

Current Value

\$ 226.13

Snowflake Inc

SNOW

▲ 2.51 %

Current Value

\$ 216.89

Tesla Inc

TSLA

▲ 3.21 %

Current Value

\$ 329.65

Meta Platforms Inc

META

▲ 0.41 %

Current Value

\$ 704.28

Microsoft Corp

MSFT

▼ -0.32 %

Current Value

\$ 510.05

Alphabet Inc Class C

GOOG

▲ 0.67 %

Current Value

\$ 185.94

Currently Showing

AAPL

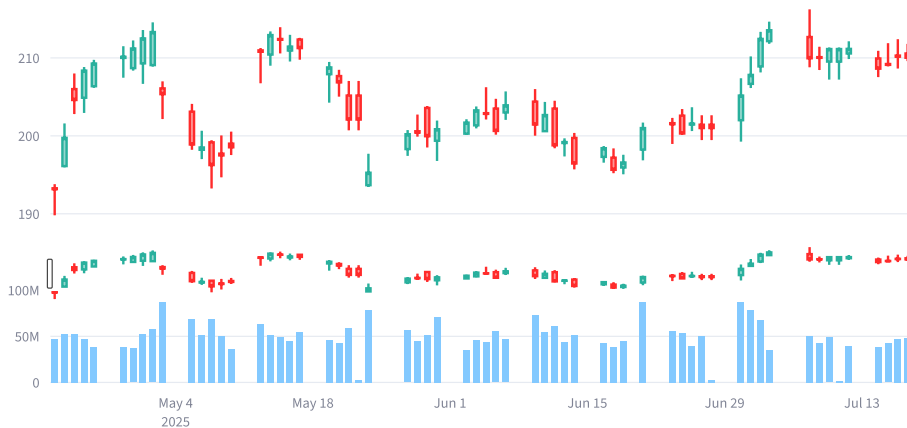


Period

Trimester



## Stock Price Trends



## Period Metrics

Lowest Volume Day Trade

506,804

Highest Volume Day Trade

101,010,621

Lowest Close Price

193.16 \$

Highest Close Price






213.55 \$

Average Daily Volume

50,579,269

Current Market Cap

3,154,146,358,206 \$

Ticker	Symbol_Name	Last_Trade_time	Last_Price	Previous_Day_Price	Change	Change_Pct	Volume	Volume_Avg	Shares	Day_High	Day_Low	Market_Cap	P/E_Ratio	EPS	Last 12 Months
AAPL	Apple Inc	2025-07-18 16:00:01	\$ 211.18	210.020000	1.160000	0.55 %	48317864	53437226	14935830000	211.790000	209.700000	3154146358206	32.960000	6.410000	
AMZN	Amazon.com Inc	2025-07-18 16:00:01	\$ 226.13	223.880000	2.250000	1.01 %	37216988	41722502	10616350000	226.400000	222.980000	2400675277337	36.880000	6.130000	
SNOW	Snowflake Inc	2025-07-18 16:00:04	\$ 216.89	211.580000	5.310000	2.51 %	3342415	3945009	333658000	217.540000	212.200000	72367083416	None	-4.210000	
TSLA	Tesla Inc	2025-07-18 16:00:00	\$ 329.65	319.410000	10.240000	3.21 %	93598593	113197144	3216517000	330.900000	321.420000	1032948366374	181.440000	1.820000	
META	Meta Platforms Inc	2025-07-18 16:00:01	\$ 704.28	701.410000	2.870000	0.41 %	12718144	11786458	2171148000	704.710000	691.650000	1770789588941	27.510000	25.600000	
MSFT	Microsoft Corp	2025-07-18 16:00:00	\$ 510.05	511.700000	-1.650000	-0.32 %	21096746	18541552	7432544000	514.640000	507.430000	3790968976470	39.420000	12.940000	