











**FILTERS**

region	All
division	All
customer	All

Top 10 Products

All values in USD

Products	2020	2021	21 vs 20
AQ Electron 4 3600 Desktop Processor	3.0 M	19.4 M	 641.3%
AQ GT 21	0.8 M	4.4 M	 561.1%
AQ Home Allin1	0.7 M	5.2 M	 769.0%
AQ LION x1	0.0 M	0.8 M	 1719.5%
AQ LION x2	0.1 M	0.9 M	 1768.9%
AQ LION x3	0.1 M	1.2 M	 1792.3%
AQ Mx NB	0.0 M	1.4 M	 5723.5%
AQ Pen Drive DRC	0.6 M	3.8 M	 587.7%
AQ Smash 2	0.4 M	11.2 M	 2589.5%
AQ Zion Saga	0.7 M	3.6 M	 528.5%
Grand Total	6.4 M	52.0 M	808.0%

