

Years

2019

2020

Quarter

QTR 1

QTR 2

QTR 3

QTR 4

Rank

Select all

Store 1

Store 2

127M

Sum of Revenue (USD)

39.04K

AVERAGE REVENUE

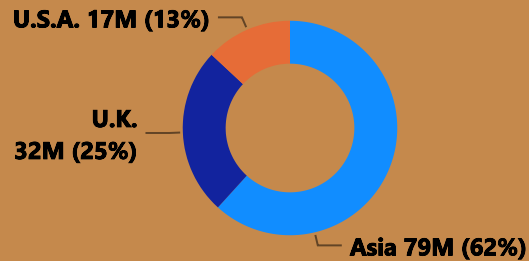
3264

TOTAL STATES

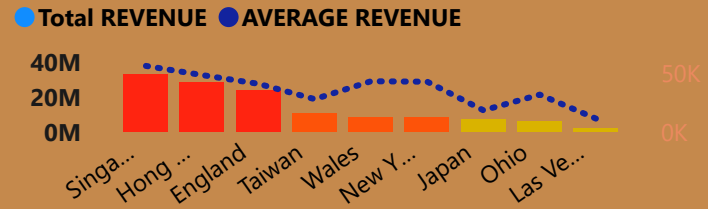
3264

TOTAL TRANSCATION

Total REVENUE by Region



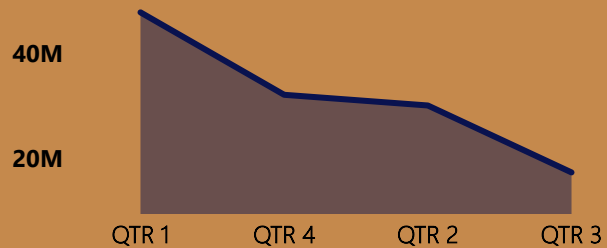
Total REVENUE and AVERAGE REVENUE by Country



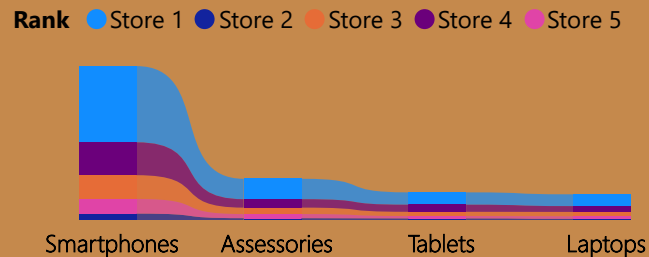
Total REVENUE by Stores



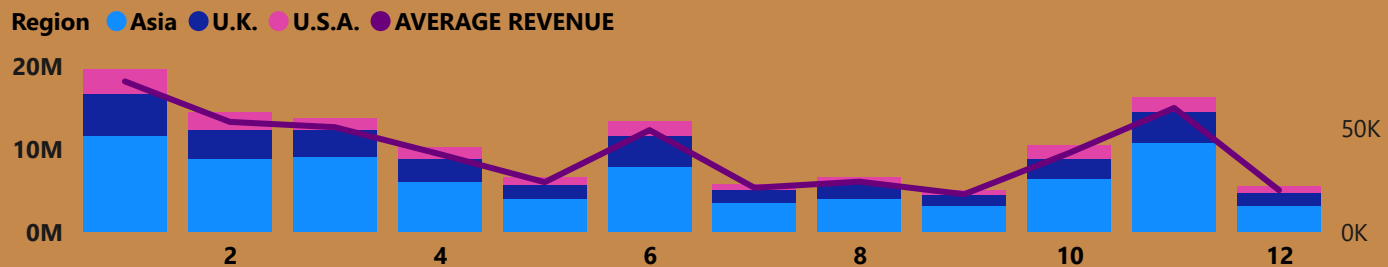
Total REVENUE by Quarter



Total REVENUE by Products and Rank



Total REVENUE and AVERAGE REVENUE by Month and Region



Sales Reps	TOTAL TRANSCATION	Total REVENUE
Yui M.	192	3206643
Winnie C.	192	5632004
Trevor P.	192	8352826
Toshiro T.	192	3919568
Simon W.	192	3112141
Michelle L.	192	3384744
Louis N.	192	19008614
Jason W.	192	8313979
Jansen B.	192	13743773
George C.	192	6147847
Emma J.	192	2200991
Edson L.	192	3453301
Dennis C.	192	8649489
Total	3264	127414063