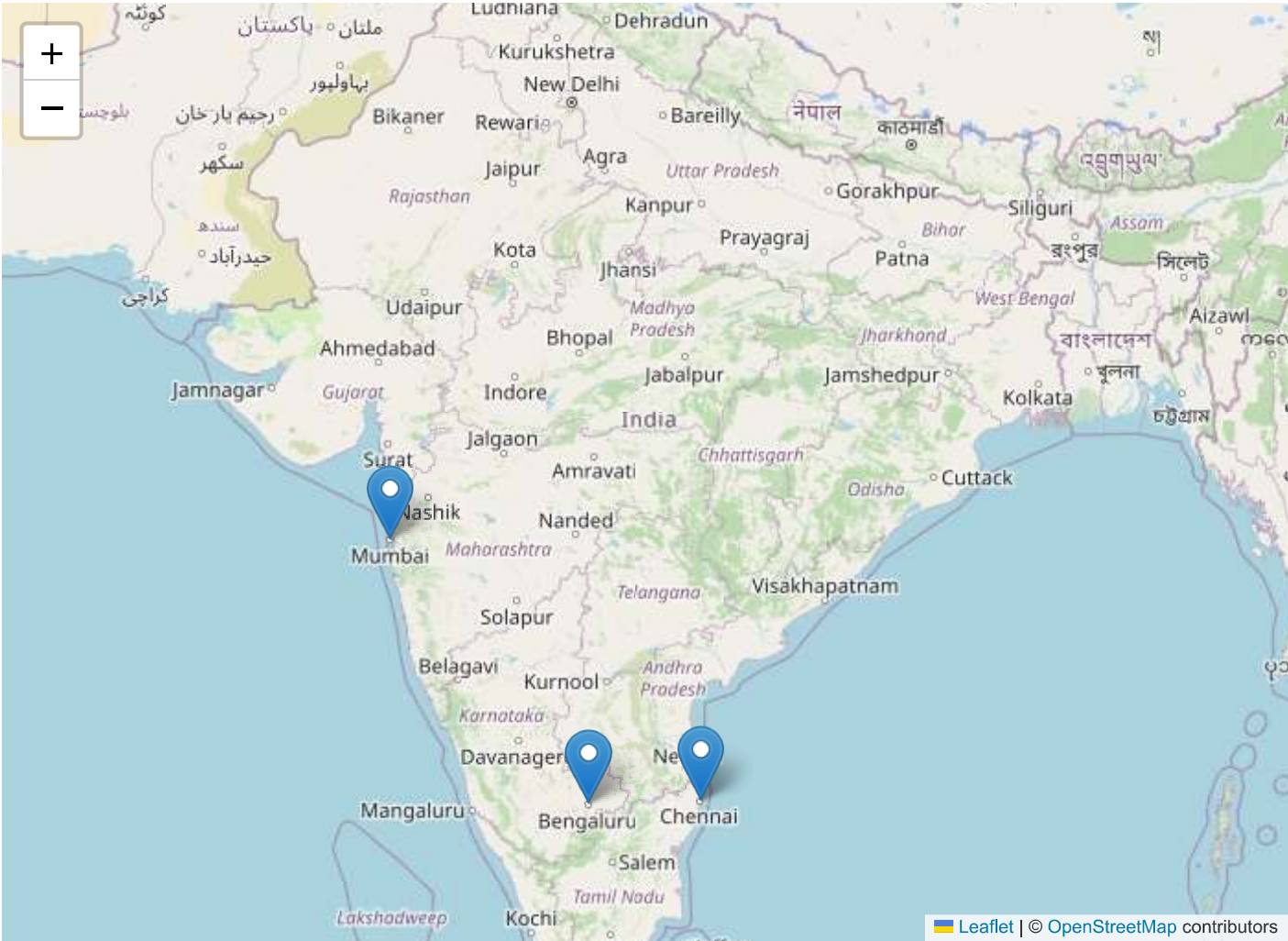


© 2025 Restaurant Location-Based Analysis | Developed by Aditya Rajendra Talwatkar

Restaurant Location-Based Analysis

☐ Show raw data

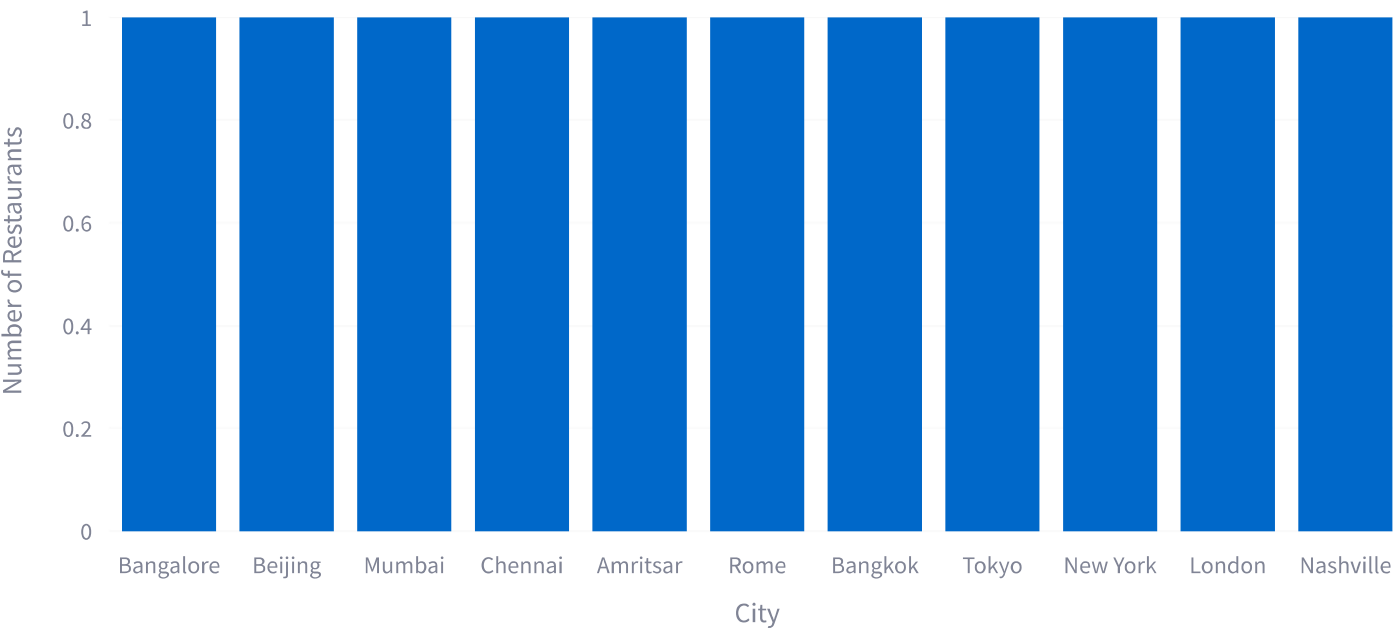
Restaurant Distribution on Map



Restaurant Concentration by City

	City	Number of Restaurants
0	Bangalore	1
1	Beijing	1
2	Mumbai	1
3	Chennai	1
4	Amritsar	1
5	Rome	1
6	Bangkok	1
7	Tokyo	1
8	New York	1
9	London	1

Restaurant Count by City



Statistics by City

Select a city

Bangalore

Average Rating in Bangalore: 4.50

Most Common Cuisines:

	Cuisine	Count
0	Indian	1

Average Price Range in Bangalore: 2.00

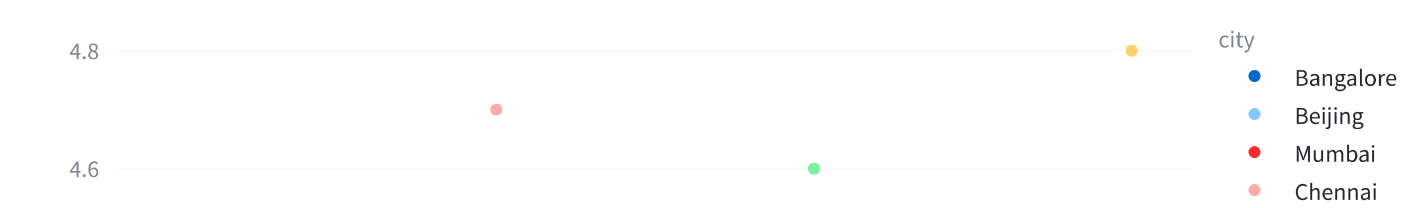
Insights and Patterns

1. Cities with the highest number of restaurants:

	City	Number of Restaurants
0	Bangalore	1
1	Beijing	1
2	Mumbai	1
3	Chennai	1
4	Amritsar	1

2. Correlation between price range and ratings:

Price Range vs Rating





3. Popular cuisines across all cities:

	Cuisine	Count
0	Indian	2
1	Chinese	1
2	South Indian	1
3	North Indian	1
4	Italian	1
5	Thai	1
6	Japanese	1
7	American	1
8	Cafe	1
9	Mediterranean	1