

HR ANALYTICS DASHBOARD

COUNT OF
EMPLOYEE

1470

ATTRITION

237

ATTRITION
RATE

16.1%

AVERAGE AGE

37

AVERAGE
SALARY

6.5K

AVERAGE
WORKING YEAR

7.0

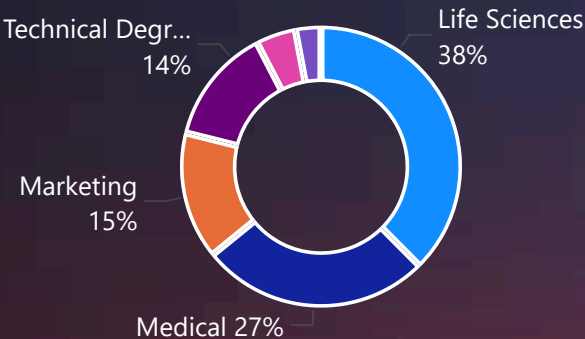
Male

140

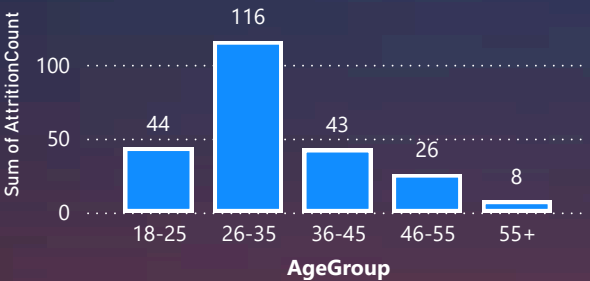
Female

79

ATTRITION BY EDUCATION



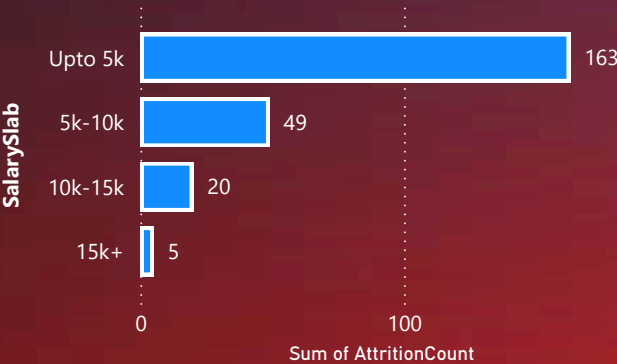
ATTRITION BY AGE



JobRole

	1	2	3	4	Total
Sales Representative	7	10	9	7	33
Sales Executive	16	9	18	14	57
Research Scientist	13	10	15	9	47
Research Director	0	1	1	0	2
Manufacturing Director	2	2	4	2	10
Manager	1	2	1	1	5
Laboratory Technician	20	8	21	13	62
Human Resources	5	2	3	2	12
Healthcare Representative	2	2	1	4	9
Total	66	46	73	52	237

ATTRITION BY SALARY SLAB



ATTRITION BY YEARS AT COMPANY



ATTRITION BY JOB ROLE

