

E-COMMERCE SALES DASHBOARD

Quarter

Qtr 1

Qtr 2

Qtr 3

Qtr 4

State

All

438K

Sum of Amount

37K

Sum of Profit

5615

Sum of Quantity

121K

Sum of AOV

Sum of Amount by State

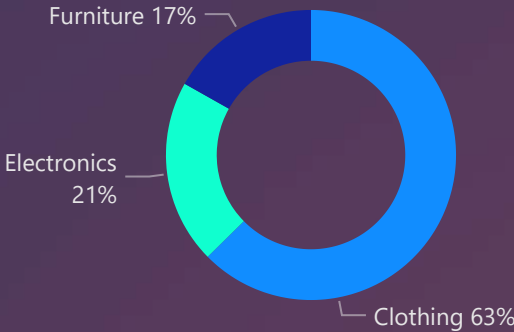
Count of State 24

59 94



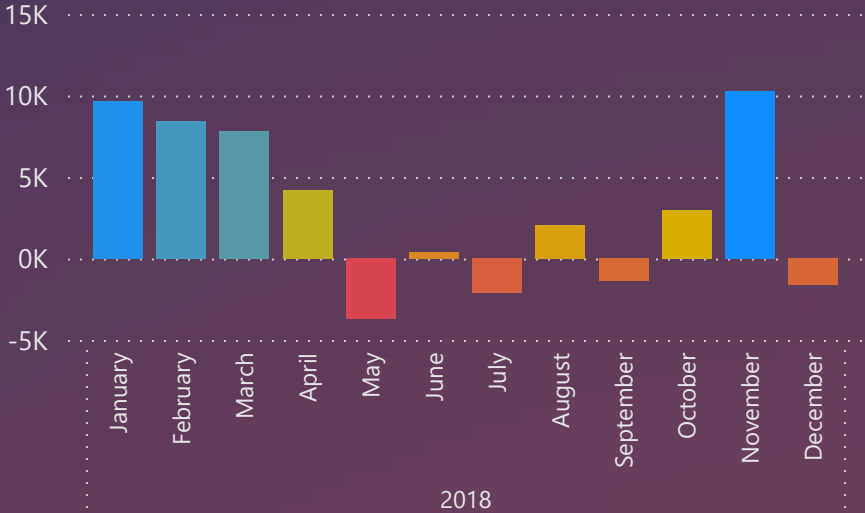
0.0M 0.1M

Sum of Quantity by Category



Sum of Profit by Year and Month

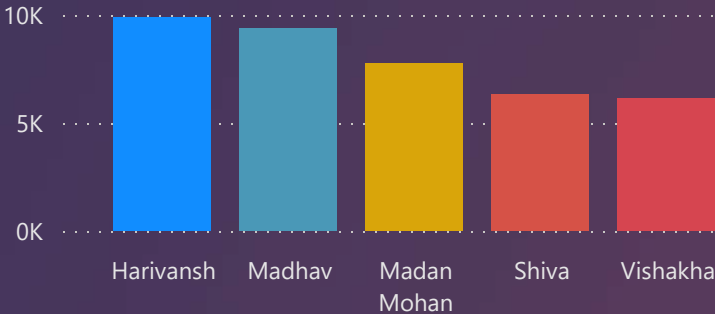
Sum of Profit -3.73K 3.26K 10.25K



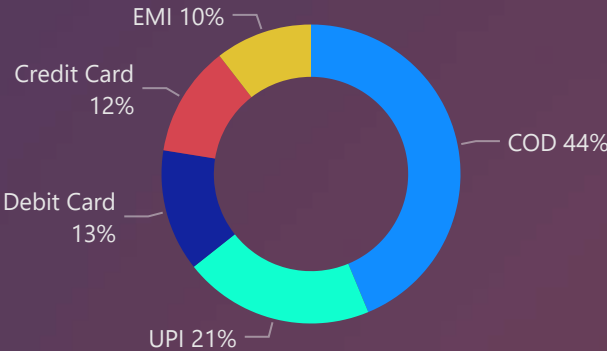
Sum of Amount by CustomerName

Sum of Amount 6.12K 8.01K 9.9K

8.01K



Sum of Quantity by PaymentMode



Sum of Profit by Sub-Category

