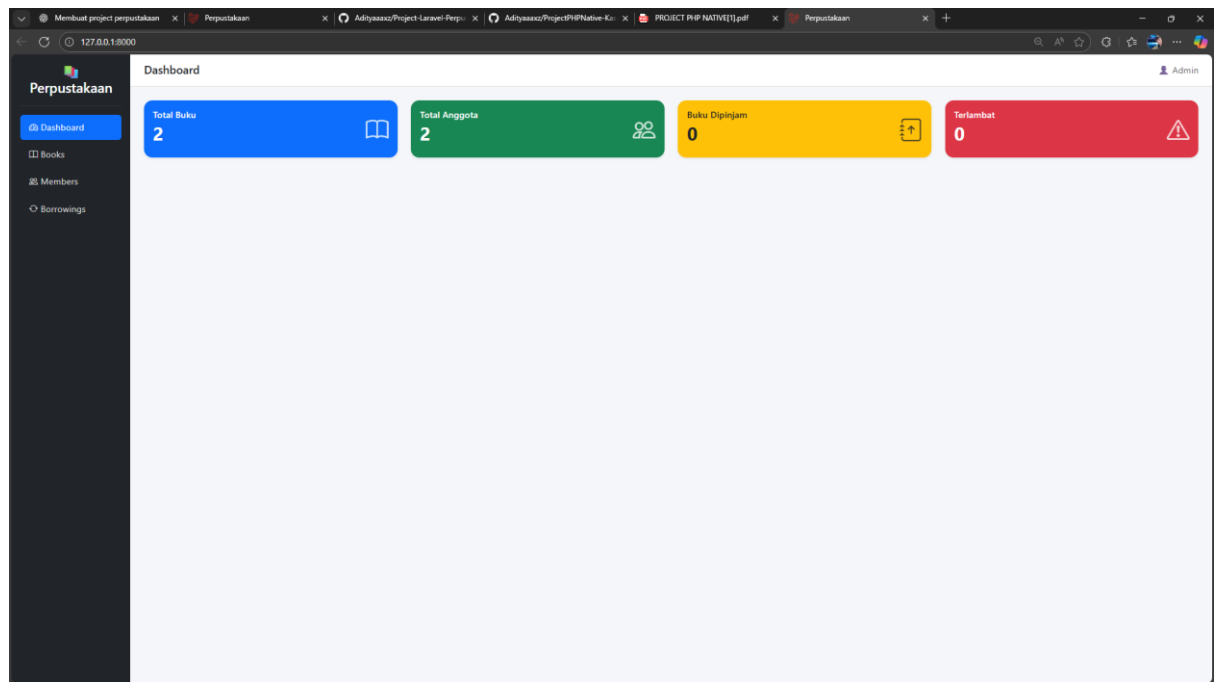


PROJECT LARAVEL PERPUSTAKAAN

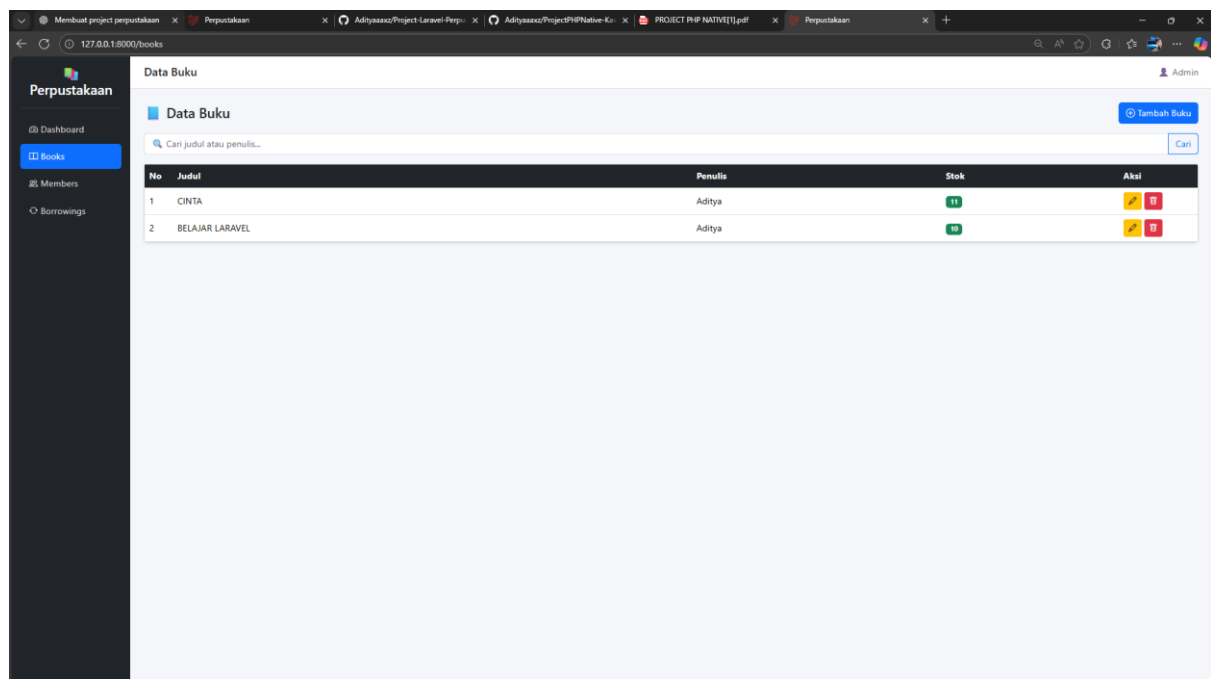
NAMA : ADITYA SAPUTRA

KELAS : XI PPLG 1

1. DASHBOARD



2. DATA BUKU







3. MENU TAMBAH BUKU

The screenshot shows a web browser window with the URL `127.0.0.1:8000/books/create`. The page title is "Tambah Buku". In the center, there is a light gray rounded rectangle containing a form with the following fields: "Kode Buku", "Judul", "Penulis", "Penerbit", "Tahun", and "Stok". Below these fields is a blue button labeled "Simpan".

4. HALAMAN MEMBERS

The screenshot shows a web browser window with the URL `127.0.0.1:8000/members`. The page title is "Data Anggota". On the left, there is a dark sidebar with the logo "Perpustakaan" and a menu with items: "Dashboard", "Books", "Members" (highlighted in blue), and "Borrowings". The main content area has a header "Data Anggota" with a "Tambah Anggota" button on the right. Below the header is a table with the following data:

No	Nama	Kelas	No HP	Aksi
1	frans	10	085864701251	 
2	KEMAL	11	088353948	 

5. TAMBAH ANGGOTA

Tambah Anggota

Nama

Kelas

Alamat

No HP

Simpan

6. HALAMAN PENGEMBALIAN BUKU

Perpustakaan

Dashboard

Books

Members

Borrowings

Data Peminjaman

No

Anggota

Buku

Tgl Pinjam

Tgl Kembali

Status

Aksi

1

KEMAL

CINTA

15-12-2025

15-12-2025

Dikembalikan

Hapus

2

KEMAL

CINTA

15-12-2025

10-12-2025

Dikembalikan

Hapus

7. HALAMAN PEMINJAMAN BUKU

Pinjam Buku

Anggota:

frans

Buku:

BELAJAR LARAVEL (stok: 10)

Tanggal Kembali:

dd/mm/yyyy

Pinjam