

Sales Comparison by Region

Download PDF

Primary Region

First Order Date: 03-01-2014

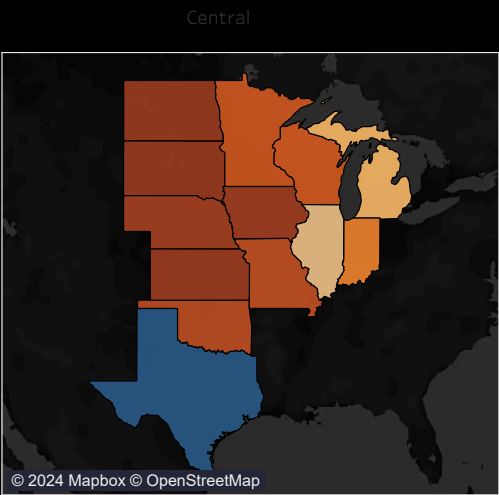
Total Sales : \$501,239.89

Average Sales per Order: \$215.77

No. of Customers: 629

No. of Orders: 1,310

No. of Products in Sale: 1,175



Secondary Region

First Order Date: 05-01-2014

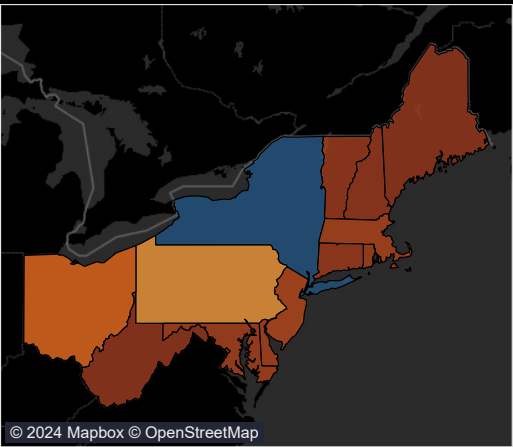
Total Sales : \$678,781.24

Average Sales per Order: \$238.34

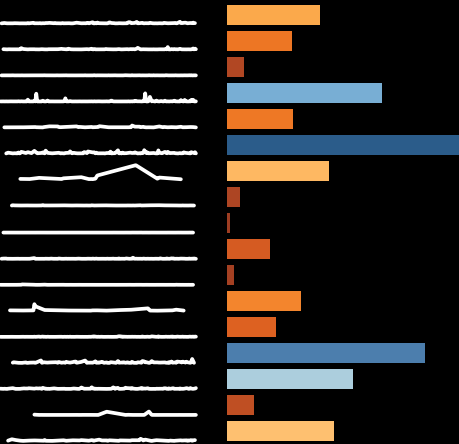
No. of Customers: 674

No. of Orders: 1,422

No. of Products in Sale: 1,401



Sub-Cat..	Sales	Min. Sales	Max. Sales
Accesso..	\$33,956.08	\$1.98	\$1,928.78
Applian..	\$23,582.03	\$0.44	\$2,405.20
Art	\$5,765.34	\$1.34	\$209.94
Binders	\$56,923.28	\$0.56	\$9,892.74
Bookca..	\$24,157.18	\$67.99	\$2,396.27
Chairs	\$85,230.65	\$26.64	\$3,504.90
Copiers	\$37,259.57	\$319.98	\$17,499.95
Envelop..	\$4,636.87	\$1.63	\$604.66
Fastene..	\$778.03	\$1.81	\$58.37
Furnish..	\$15,254.37	\$1.89	\$1,336.44
Labels	\$2,451.47	\$2.09	\$491.55
Machin..	\$26,797.38	\$83.90	\$8,159.95
Paper	\$17,491.90	\$3.53	\$629.10
Phones	\$72,403.28	\$5.50	\$2,735.95
Storage	\$45,930.11	\$8.72	\$1,554.94
Supplies	\$9,467.37	\$1.74	\$4,164.05
Tables	\$39,154.97	\$66.64	\$2,678.94



Sub-Cat..	Sales	Min. Sales	Max. Sales
Accesso..	\$45,033.37	\$2.97	\$2,309.65
Applian..	\$34,188.47	\$2.22	\$2,625.12
Art	\$7,485.76	\$1.50	\$289.20
Binders	\$53,498.00	\$0.85	\$4,355.17
Bookca..	\$43,819.33	\$35.49	\$4,404.90
Chairs	\$96,260.68	\$47.99	\$4,416.17
Copiers	\$53,219.46	\$479.98	\$11,199.97
Envelop..	\$4,375.87	\$2.04	\$361.92
Fastene..	\$819.72	\$1.24	\$40.67
Furnish..	\$29,071.38	\$2.96	\$1,049.20
Labels	\$2,602.93	\$3.15	\$122.12
Machin..	\$66,106.17	\$12.59	\$9,099.93
Paper	\$20,172.60	\$3.38	\$447.84
Phones	\$100,614.98	\$2.97	\$4,548.81
Storage	\$71,612.58	\$8.38	\$2,934.33
Supplies	\$10,760.12	\$3.49	\$4,663.74
Tables	\$39,139.81	\$27.41	\$2,065.32

