

# Harness the Power of the Adobe Experience Manager UI



*Gabriel Walt*

*Product Manager, Adobe*

Date: 01/29/2019



# AEM User Interface

*“Touch UI” was introduced in AEM 5.6*



1. Productivity Enhancements



2. Faster Time to Market



3. Fluid Experiences



4. Q& A



# Day-to-Day Efficiency



Admin



## FASTER *Navigation*

- ✓ Keyboard Shortcuts
- ✓ Easy Tree Navigation
- ✓ Omni-Search: Find anything, anywhere
- ✓ Content References



## CUSTOMIZED *Console*

- ✓ Change default views
- ✓ Add actions to toolbar
- ✓ Add navigation rails
- ✓ Customize columns



# Day-to-Day Efficiency

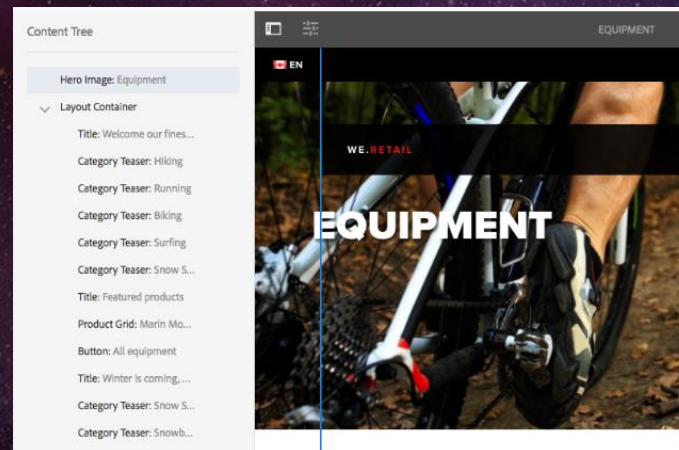


Content Author

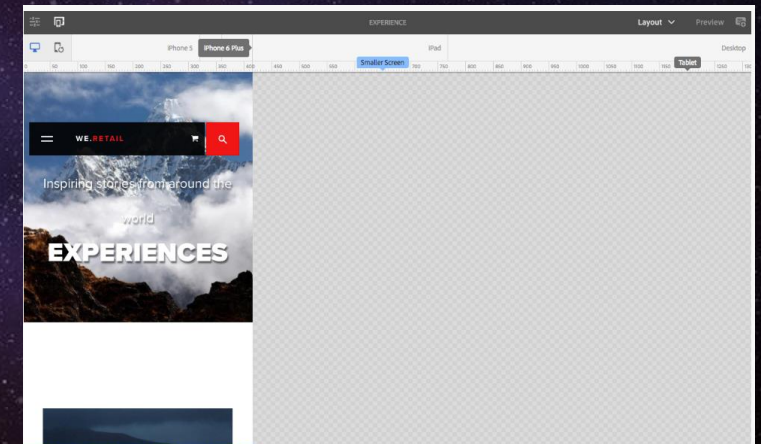
## Keyboard Shortcuts

<b>Right Arrow</b>	Navigate down into the structure of your website / expand tree node
<b>Left Arrow</b>	Navigate up the tree structure / collapse tree node
<b>Down Arrow</b>	Move down a list of pages at the same level
<b>Up Arrow</b>	Move up a list of pages at the same level
<b>Shift-Up Arrow</b> <b>Shift-Down Arrow</b>	Select multiple items (at the same level)
<b>Esc</b>	Remove all selections
<b>?</b>	Keyboard shortcut help

## Content Tree

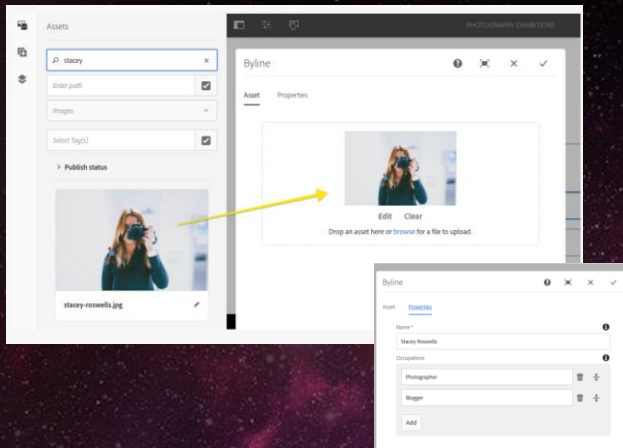


## Responsive Layout



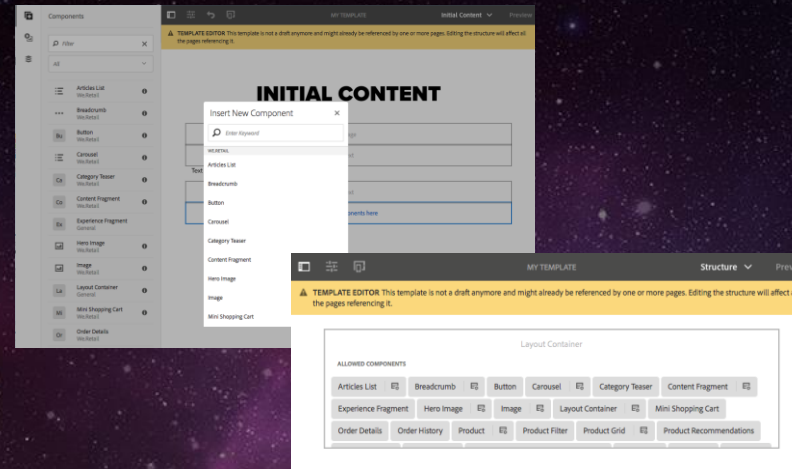


# Faster Time to Market



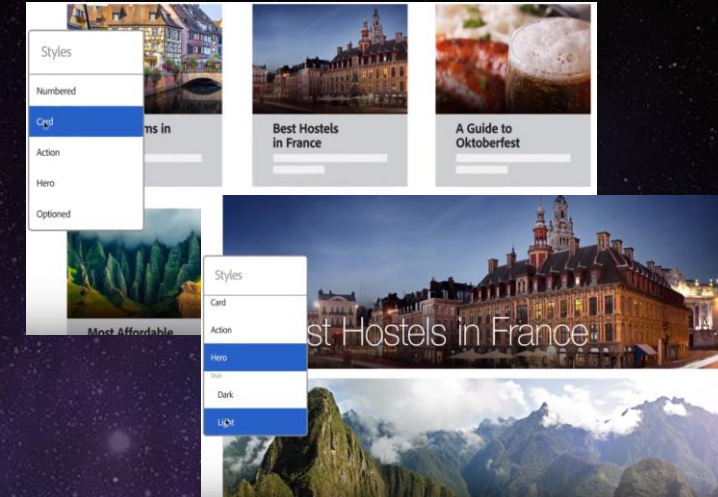
## Out-of-Box Core Components

- Build Pages faster with production-ready components
- Easily extend and customize



## Dynamic Templates

- Ability for authors to create and edit templates
- Dynamic connection to pages created from dynamic templates

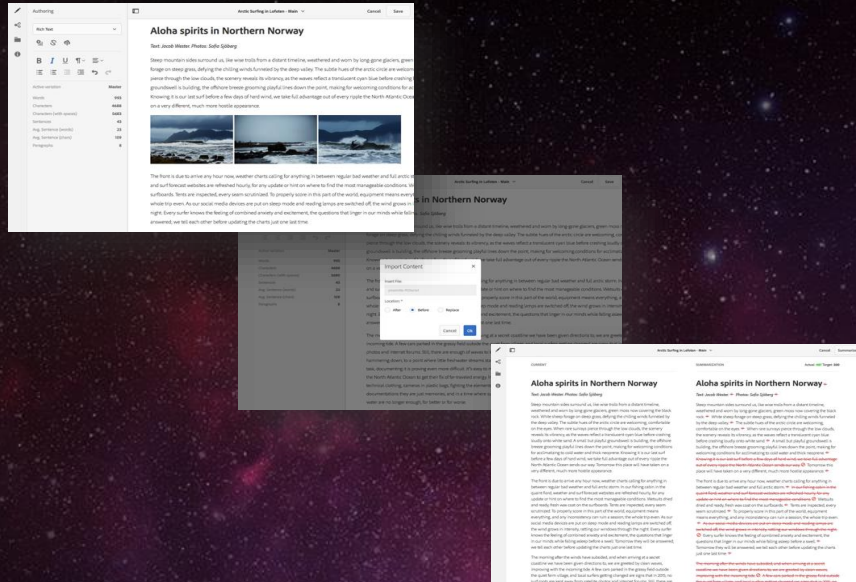


## Style Systems

- Create visual variations easily
- Switch between styles seamlessly




# Fluid Experiences: Foundation for Hybrid Delivery



## Content Fragments

Design, create, curate and use page-independent editorial text content with embedded or associated media.



## Experience Fragments

A group of components with layout that can live independently



THANK YOU

Questions?