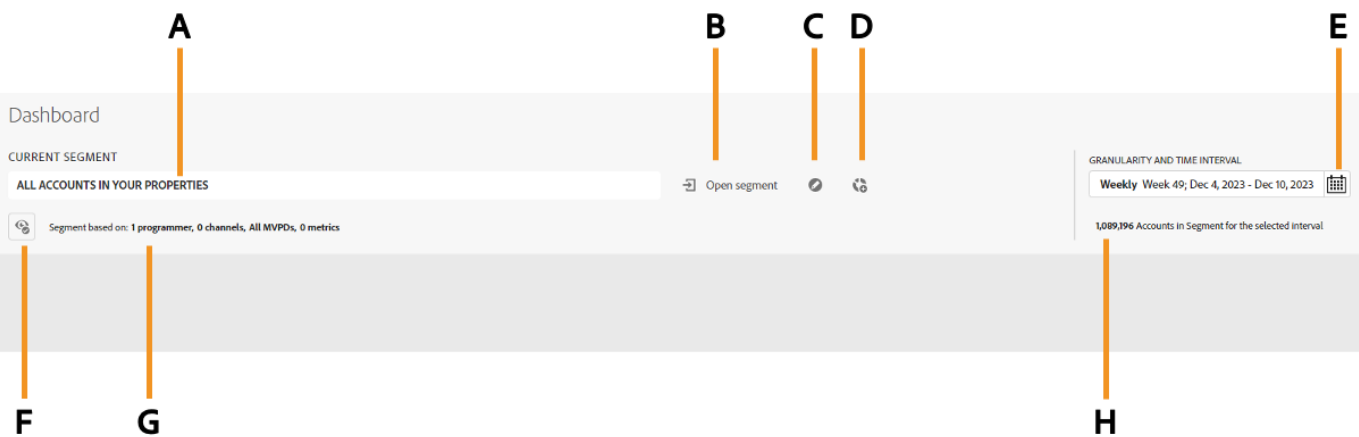


# Subscriber segments and time interval {#cohorts-segments}

When you log into Account IQ, the segment panel at the top allows you to specify the subscriber [segment](#). This helps in filtering results when viewing reports on subscriber sharing behavior and patterns. A default segment named-[!UICONTROL ALL ACCOUNTS IN YOUR PROPERTIES] is already selected, and you see the following options in the segment panel:



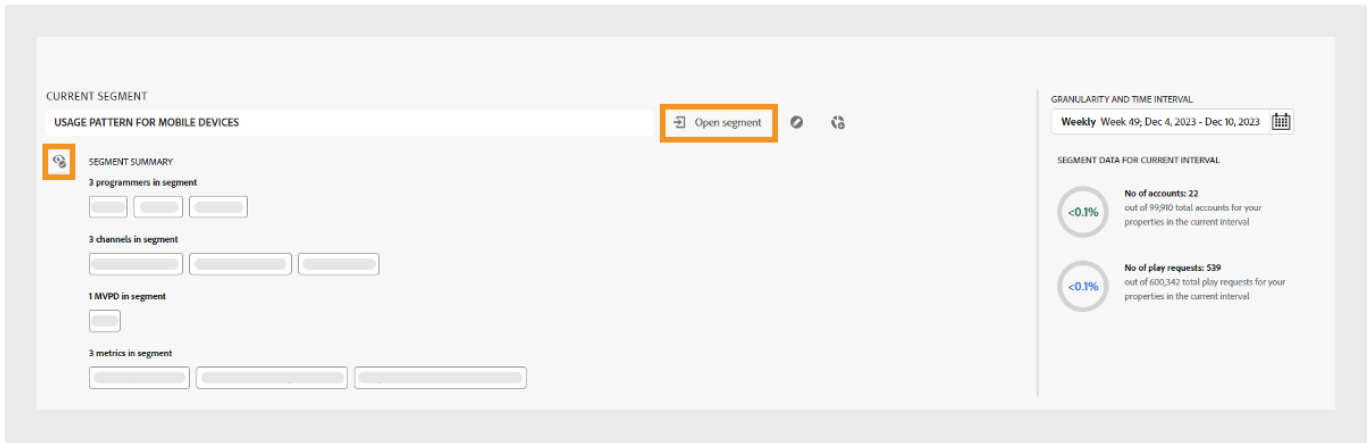
{align="left"}

\*Figure: Segment panel with collapsed [!UICONTROL SEGMENT SUMMARY]

- A** Currently selected segment name
- B** [!UICONTROL Open segment] list option
- C** Edit segment option
- D** Create new segment option
- E** [!UICONTROL GRANULARITY AND TIME INTERVAL] selector
- F** Option to expand [!UICONTROL SEGMENT SUMMARY]
- G** [!UICONTROL SEGMENT SUMMARY] collapsed
- H** Segment data of subscriber accounts in the segment for a selected time interval

## Segment selection {#segment-selection}


+++Segment selection panel for programmers/MVPDs



{align="left"}

Figure: Segment panel for programmers/MVPDs

For programmer or MVPD users, navigate to the **[!UICONTROL Open segment]** option. Choose a segment from the list and click **[!UICONTROL Open segment]** to view the account sharing reports.

Click on  icon to view the detailed **[!UICONTROL SEGMENT SUMMARY]**. It also presents information on the number of subscriber accounts and their playback requests within the chosen time interval.

The **[!UICONTROL SEGMENT SUMMARY]** is used to define the following components:

**Programmers** **[!UICONTROL in segment]** are the selected content providers within a segment whose subscriber account sharing reports you intend to access.

**Channels** **[!UICONTROL in segment]** indicate the selected channels for observing their account sharing analytics, aligned with the chosen MVPDs in a segment.

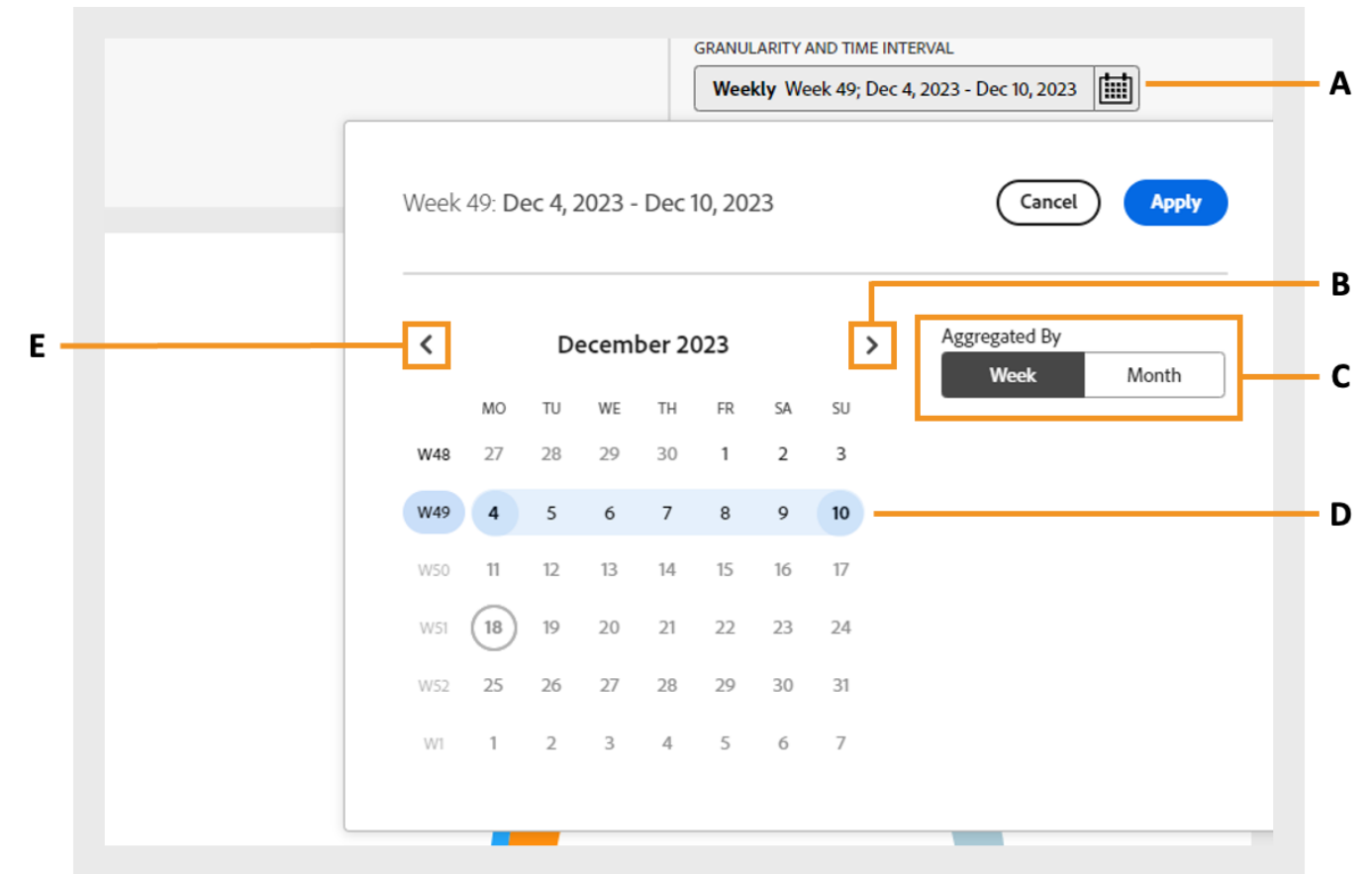
**MVPDs** **[!UICONTROL in segment]** represent the the specific individual or group of selected MVPDs within a segment, for which you aim to access the subscriber account sharing reports.

**Metrics** **[!UICONTROL in segment]** refer to the chosen attributes or criteria for a segment to access a subscriber's account sharing report.

+++

## **[!UICONTROL GRANULARITY AND TIME INTERVAL] {#granularity-timeinterval}**

The **[!UICONTROL GRANULARITY AND TIME INTERVAL]** selector lets you specify the dates and duration aggregated on a weekly/monthly basis for observing subscriber sharing behavior. The default selection is the current week and you can modify the duration using the options shown in the image.



{align="left"}

Figure: [!UICONTROL GRANULARITY AND TIME INTERVAL] dialog box

- A Pick a date from the date picker
- B Click right arrow to move forward in time
- C Option to choose [!UICONTROL GRANULARITY] by [!UICONTROL Week/Month]
- D Curently selected [!UICONTROL TIME INTERVAL]
- E Click left arrow to move backward in time

Click **Apply** to implement these controls. This allows you to define your problem statement as "Subscribers of MVPD A who watched channels X, Y, and Z during the choosen week of December".