



Financial Data Analysis



Total Profit

16.9M

Profit %

14%



Total Sales

119M



YTD Sales

92M

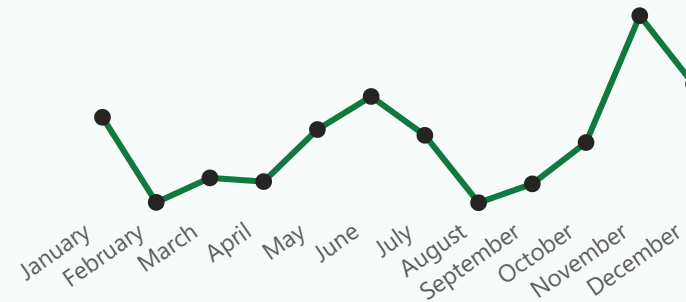
Country	Top Profitable Months by Country
Germany	October 2014 (\$619,895.32)
France	October 2014 (\$481,553.56)
Mexico	June 2014 (\$271,730.40)
USA	July 2014 (\$308,444.63)
Canada	December 2014 (\$750,983.44)

Product with Highest Sale Paseo

33.0M

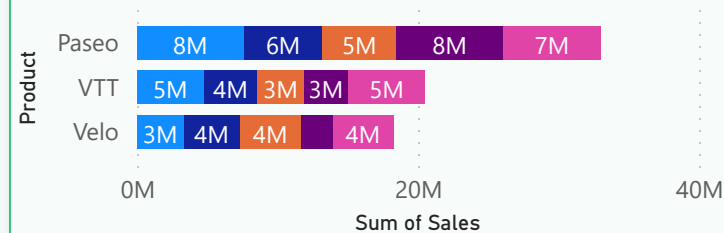


Trendline of Paseo Product Sales



Top 3 Product with Highest Sales

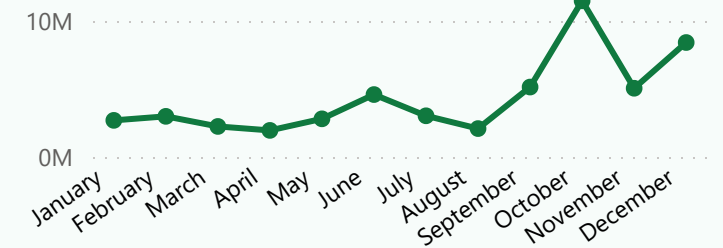
Country ● Canada ● France ● Germany ● Mexico ● USA



Segment with Highest Sale Government

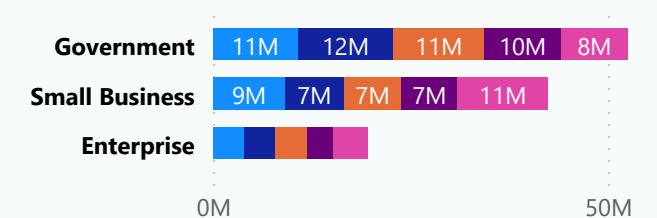
52.5M

Trendline of Government Sales



Top 3 Segment with Highest Sales

Country ● Canada ● France ● Germany ● Mexico ● USA



Profitable Country

France - 3.8 Million Profit, 22.4%

