

# Boletín primer semestre de 2021

Observatorio Venezolano de Violencia



# Índice general

<b>Observatorio Venezolano de Violencia</b>	<b>5</b>
<b>1. Introducción</b>	<b>7</b>
<b>2. Violencia letal</b>	<b>9</b>
2.1. Edad y sexo . . . . .	9
<b>3. Violencia no letal</b>	<b>11</b>
<b>4. Applications</b>	<b>13</b>
4.1. Example one . . . . .	13
4.2. Example two . . . . .	13
<b>5. Final Words</b>	<b>15</b>



# Observatorio Venezolano de Violencia



# Capítulo 1

## Introducción

You can label chapter and section titles using `{#label}` after them, e.g., we can reference Chapter 1. If you do not manually label them, there will be automatic labels anyway, e.g., Chapter ??.

Figures and tables with captions will be placed in `figure` and `table` environments, respectively.

```
par(mar = c(4, 4, .1, .1))  
plot(pressure, type = 'b', pch = 19)
```

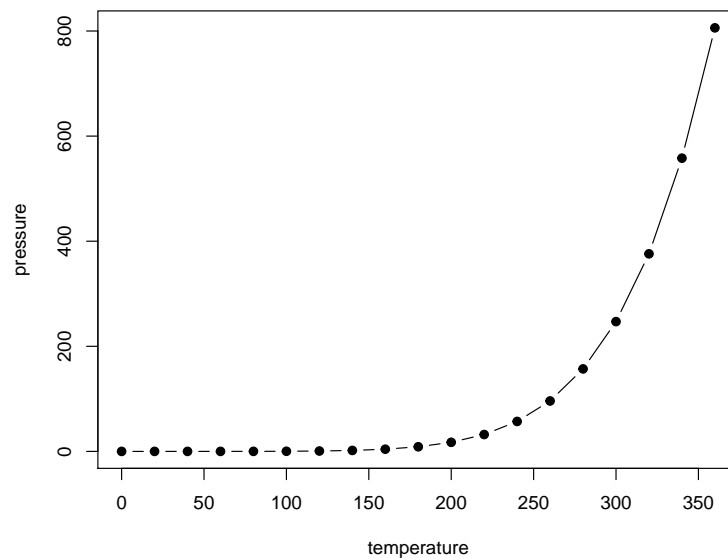


Figura 1.1: Here is a nice figure!

Cuadro 1.1: Here is a nice table!

Sepal.Length	Sepal.Width	Petal.Length	Petal.Width	Species
5.1	3.5	1.4	0.2	setosa
4.9	3.0	1.4	0.2	setosa
4.7	3.2	1.3	0.2	setosa
4.6	3.1	1.5	0.2	setosa
5.0	3.6	1.4	0.2	setosa
5.4	3.9	1.7	0.4	setosa
4.6	3.4	1.4	0.3	setosa
5.0	3.4	1.5	0.2	setosa
4.4	2.9	1.4	0.2	setosa
4.9	3.1	1.5	0.1	setosa
5.4	3.7	1.5	0.2	setosa
4.8	3.4	1.6	0.2	setosa
4.8	3.0	1.4	0.1	setosa
4.3	3.0	1.1	0.1	setosa
5.8	4.0	1.2	0.2	setosa
5.7	4.4	1.5	0.4	setosa
5.4	3.9	1.3	0.4	setosa
5.1	3.5	1.4	0.3	setosa
5.7	3.8	1.7	0.3	setosa
5.1	3.8	1.5	0.3	setosa

Reference a figure by its code chunk label with the `fig:` prefix, e.g., see Figure 1.1. Similarly, you can reference tables generated from `knitr::kable()`, e.g., see Table 1.1.

```
knitr::kable(
  head(iris, 20), caption = 'Here is a nice table!',
  booktabs = TRUE
)
```

You can write citations, too. For example, we are using the **bookdown** package (Xie, 2021) in this sample book, which was built on top of R Markdown and **knitr** (Xie, 2015).



# Capítulo 2

# Violencia letal

## 2.1. Edad y sexo

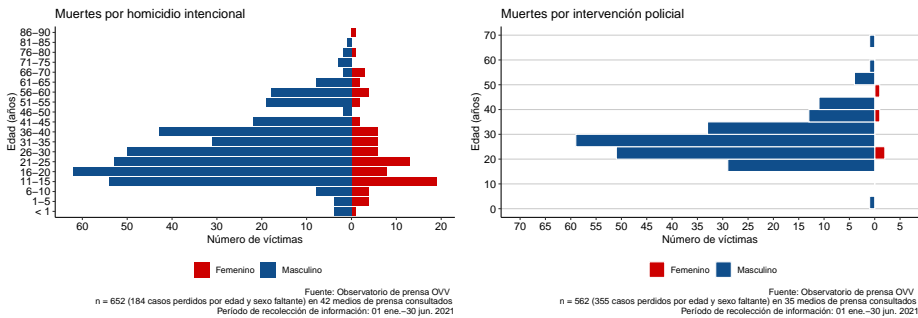


Figura 2.1: Número víctimas por intervención policial discriminados por edad y sexo.



# Capítulo 3

## Violencia no letal

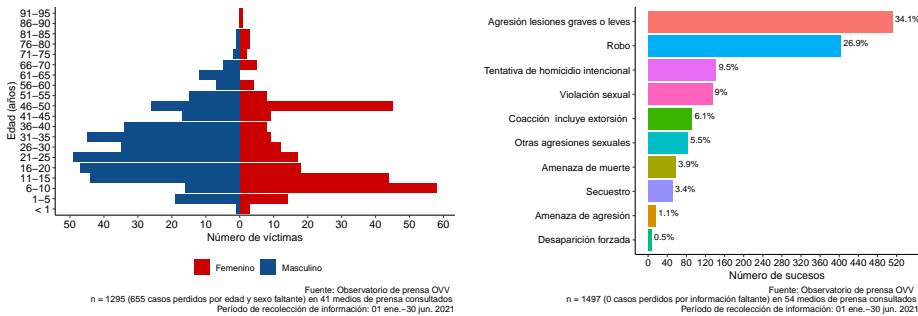


Figura 3.1: Número víctimas de otros delitos distintos a homicidio intencional discriminados por edad y sexo.



## Capítulo 4

# Applications

Some *significant* applications are demonstrated in this chapter.

### 4.1. Example one

### 4.2. Example two



## Capítulo 5

# Final Words

We have finished a nice book.





# Bibliografía

Xie, Y. (2015). *Dynamic Documents with R and knitr*. Chapman and Hall/CRC, Boca Raton, Florida, 2nd edition. ISBN 978-1498716963.

Xie, Y. (2021). *bookdown: Authoring Books and Technical Documents with R Markdown*. R package version 0.23.