

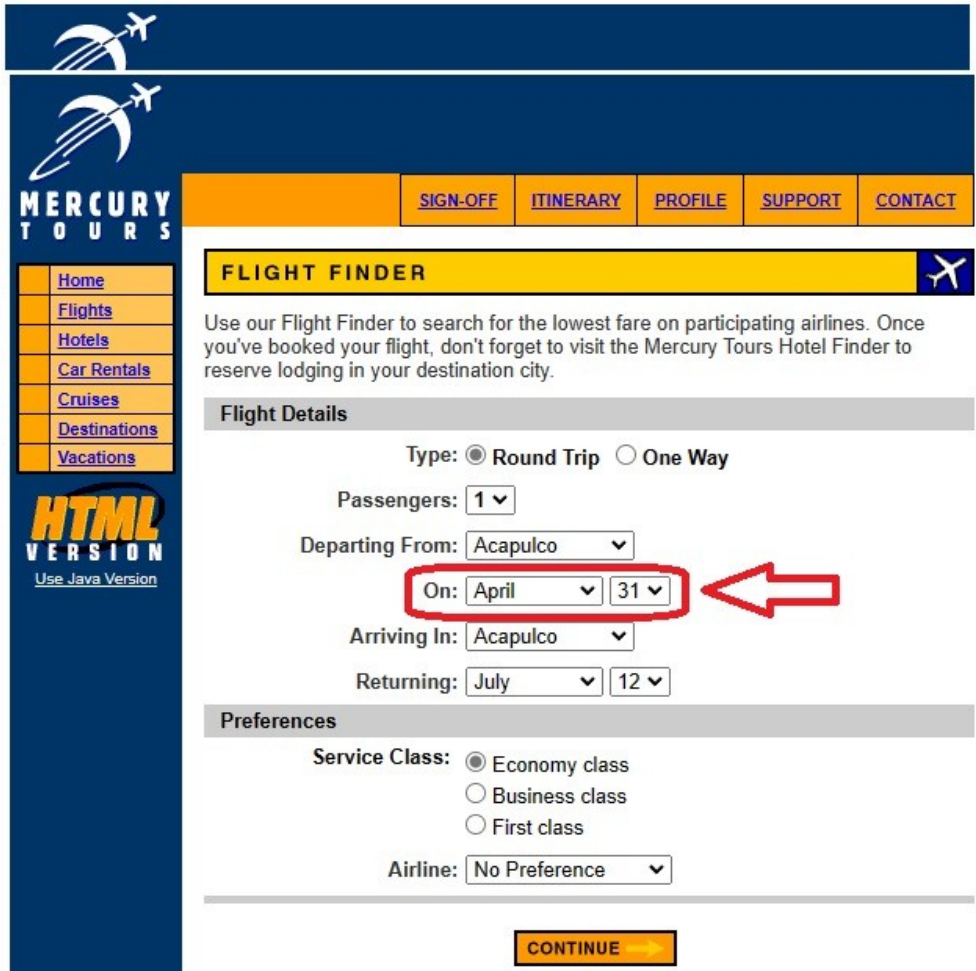
<b>Título</b>	Defecto visual en fecha
<b>ID</b>	E-01
<b>Descripción</b>	La fecha de la pagina no se encuentra actualizada al día en cuestión
<b>Proyecto</b>	Practica de Bugs
<b>Precondiciones</b>	1- Tener conexión a Internet 2- Navegador de Internet
<b>Criticidad</b>	Baja
<b>Tipo de Defecto</b>	UX/UI
<b>Informador</b>	Espindola, Adrian
<b>Pasos</b>	1- Ingreso a <a href="http://Welcome: Mercury Tours (guru99.com)">Welcome: Mercury Tours (guru99.com)</a>
<b>Resultado Esperado</b>	(fecha actual)
<b>Resultado Obtenido</b>	Jul 6, 2017
<b>Sistema Operativo</b>	Window 10
<b>Browser</b>	Microsoft Edge
<b>Hardware</b>	16gb Ram – Intel i5 8600k

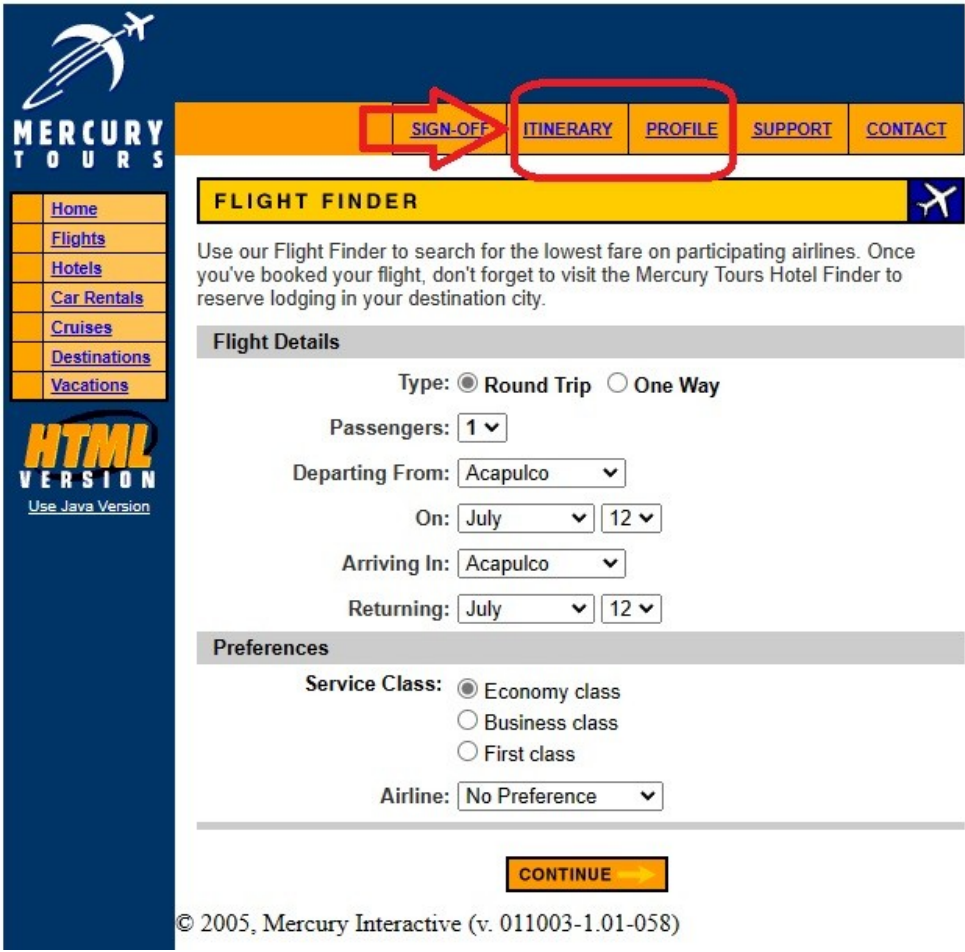
#### Adjunto

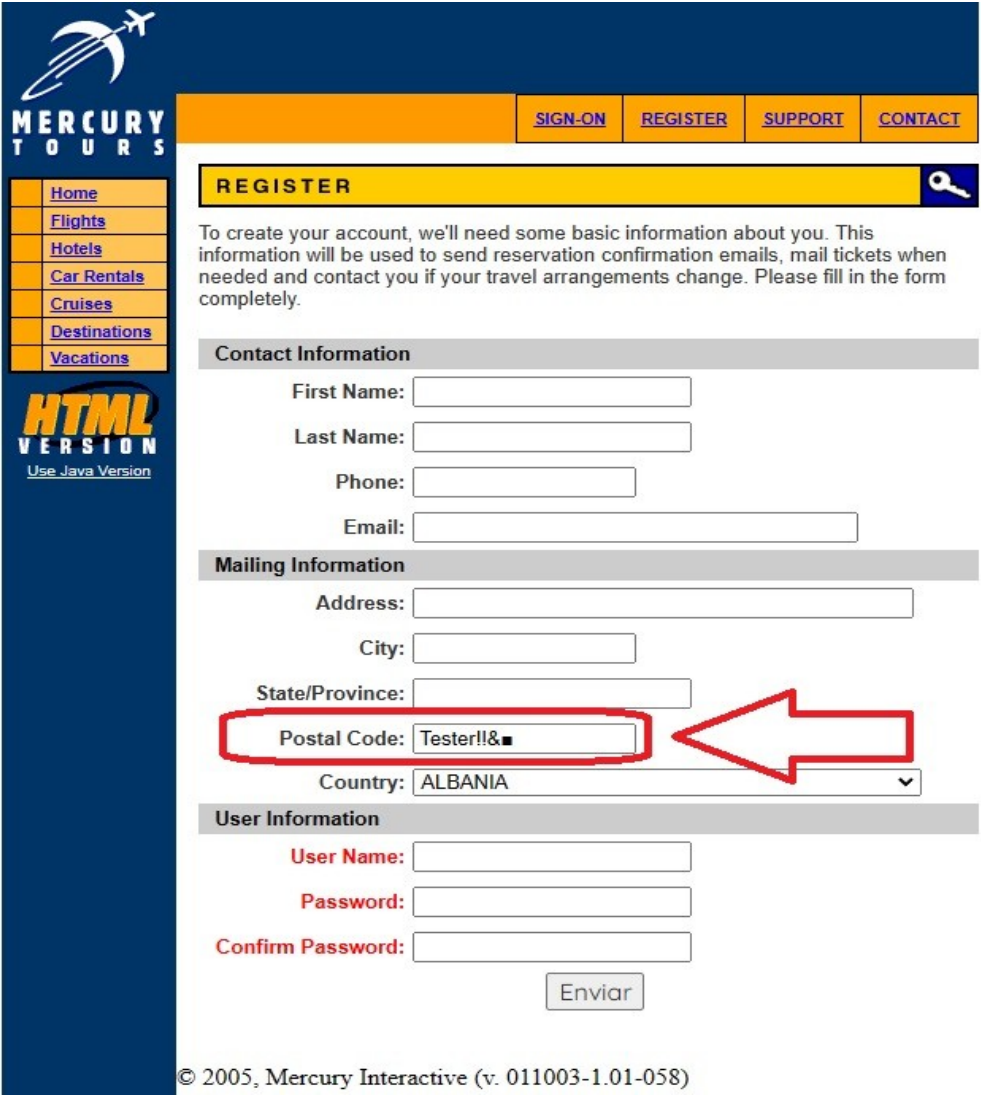
The screenshot shows the Mercury Tours website interface. At the top, there is a navigation bar with links: [SIGN-ON](#), [REGISTER](#), [SUPPORT](#), and [CONTACT](#). On the left side, there is a vertical menu with links: [Home](#), [Flights](#), [Hotels](#), [Car Rentals](#), [Cruises](#), [Destinations](#), and [Vacations](#). Below this menu is a logo for 'HTML VERSION' with the text 'Use Java Version'. The main content area features a 'Featured Destination' section for 'ARUBA', which includes a globe icon, a photo of a beach, and a description: 'This island is surrounded by coral reefs, offers guaranteed sunshine and is blessed with beautiful beaches. Luxury resorts have taken up residence along most of the beachfronts on the southern coast, but there are still undeveloped areas on the exposed northern coast, and much of the interior is inhabited by nothing more substantial than goats.' Below this is a 'Specials' section with a table of flight prices:

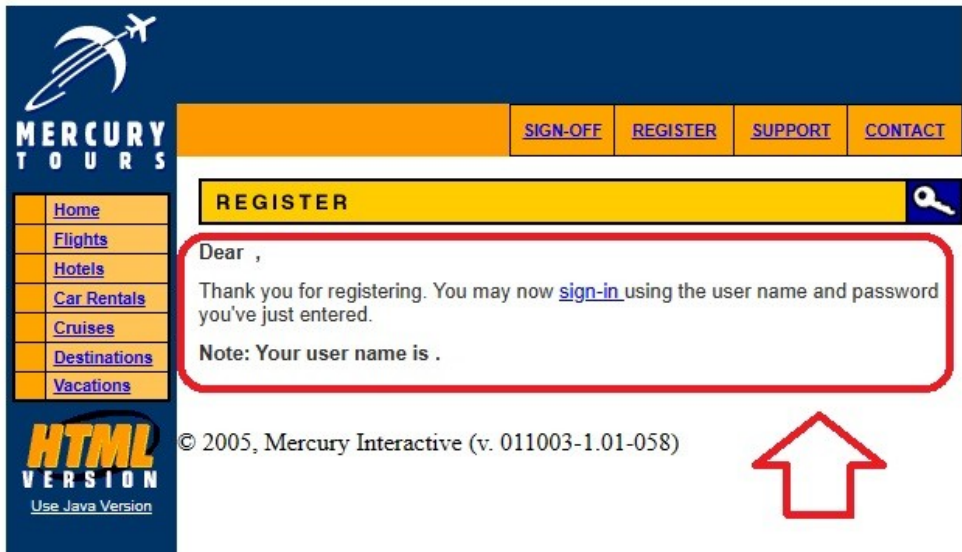
Specials	
Atlanta to Las Vegas	\$398
Boston to San Francisco	\$513
Los Angeles to Chicago	\$168
New York to Chicago	\$198
Phoenix to San Francisco	\$213

At the bottom of the main content area is a 'Tour Tips' section with a 'TIP #93' icon and the text: 'Always carry a travel first aid kit with bandages, antacids, aspirin, bee sting wipes, and other basic necessities.' On the right side of the website, there is a 'Find A Flight' section with a text input for 'User Name', a password input, and a 'Submit' button. Below this is a 'Destinations' section with a globe icon and the text: 'Find detailed information about your destination.' Below that is a 'Vacations' section with a sun icon and the text: 'Read about our featured vacation destinations.' Below that is a 'Register' section with a star icon and the text: 'Register here to join Mercury Tours!'. At the bottom right, there is a 'Links' section with the text: 'Business Travel @ About.com' and 'Salon Travel'.

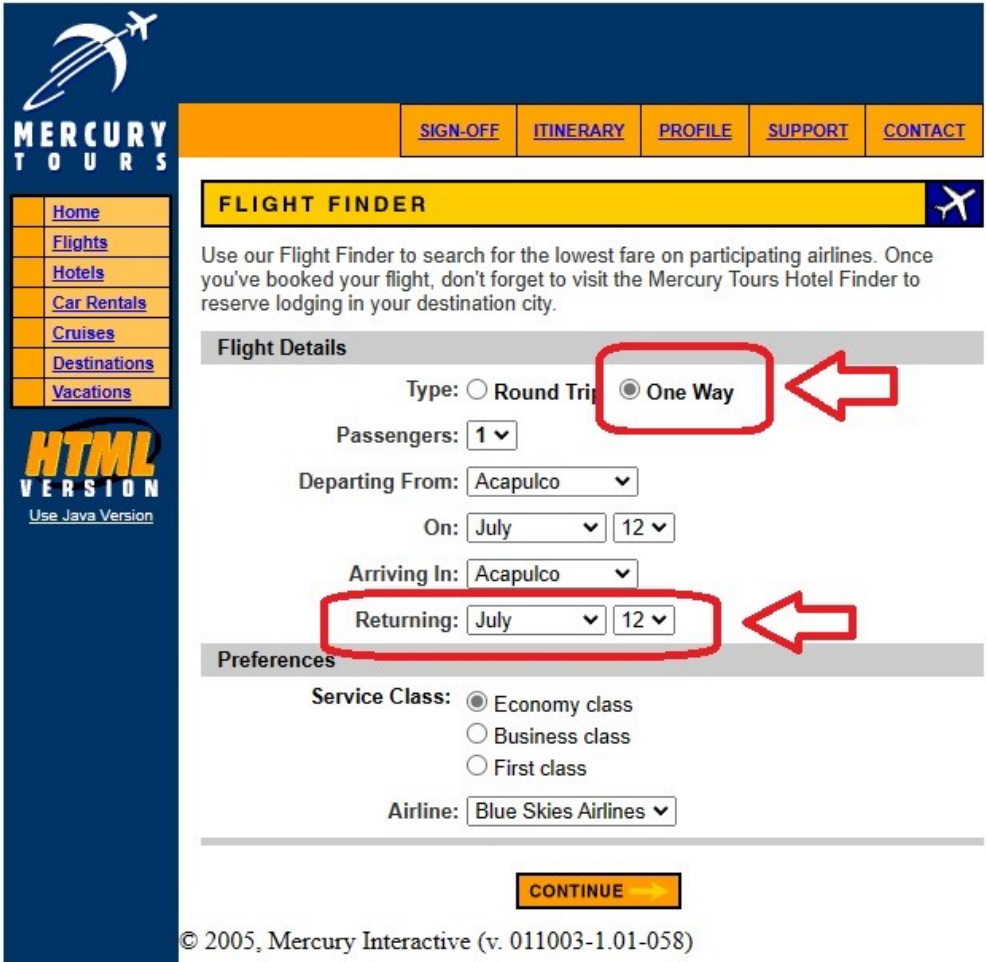
<b>Título</b>	Defecto en Fechas de Viaje
<b>ID</b>	E-02
<b>Descripción</b>	En el apartado Flight Finder, puedo seleccionar una fecha que no existe en el calendario
<b>Proyecto</b>	Practica de Bugs
<b>Precondiciones</b>	1- Tener conexión a Internet 2- Navegador de Internet
<b>Criticidad</b>	Media
<b>Tipo de Defecto</b>	Funcional
<b>Informador</b>	Espindola, Adrian
<b>Pasos</b>	1- Ingreso a <a href="http://Welcome: Mercury Tours (guru99.com)">Welcome: Mercury Tours (guru99.com)</a> 2- Dar click en el boton Flight
<b>Resultado Esperado</b>	Error en el ingreso de fecha
<b>Resultado Obtenido</b>	Permite la selección de fecha invalida
<b>Sistema Operativo</b>	Window 10
<b>Browser</b>	Microsoft Edge
<b>Hardware</b>	16gb Ram – Intel i5 8600k
<b>Adjunto</b>	 <p>The screenshot shows the Mercury Tours website interface. On the left is a navigation menu with links like Home, Flights, Hotels, Car Rentals, Cruises, Destinations, and Vacations. The main content area is titled 'FLIGHT FINDER' and includes a description: 'Use our Flight Finder to search for the lowest fare on participating airlines. Once you've booked your flight, don't forget to visit the Mercury Tours Hotel Finder to reserve lodging in your destination city.' Below this is the 'Flight Details' section with form fields for Type (Round Trip selected), Passengers (1), Departing From (Acapulco), On (April 31), Arriving In (Acapulco), and Returning (July 12). The 'On' field is circled in red with a red arrow pointing to it, indicating the bug. The 'Preferences' section below has Service Class (Economy class selected) and Airline (No Preference). A 'CONTINUE' button is at the bottom right.</p>

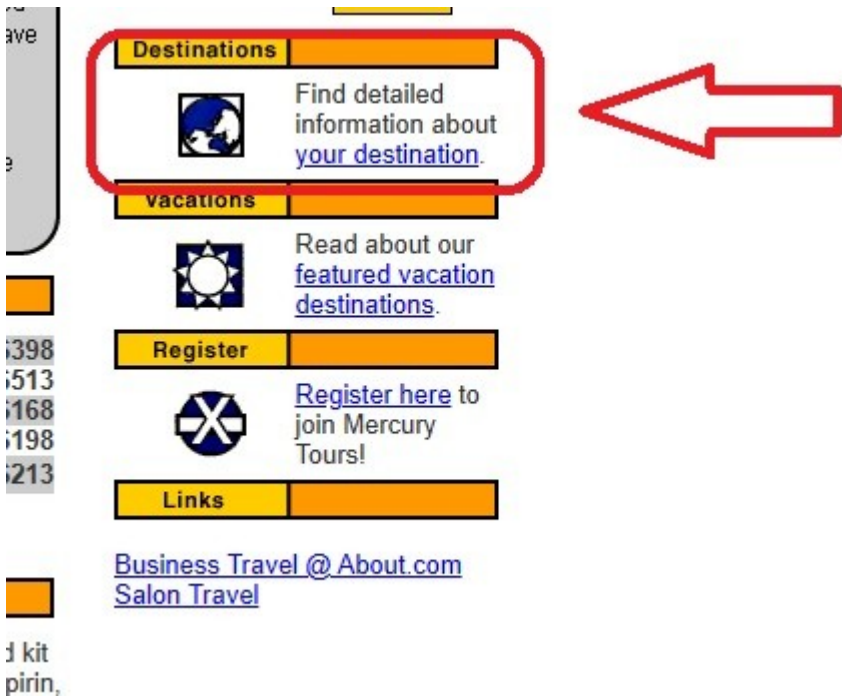
<b>Título</b>	Defecto Botones Profile e Itinerary
<b>ID</b>	E-03
<b>Descripción</b>	Tanto los botones de Profile e Itinerary no funcionan de manera adecuada, no redireccionan a dichos apartados
<b>Proyecto</b>	Practica de Bugs
<b>Precondiciones</b>	1- Tener conexión a Internet 2- Navegador de Internet
<b>Criticidad</b>	Media
<b>Tipo de Defecto</b>	Componentes
<b>Informador</b>	Espindola, Adrian
<b>Pasos</b>	1- Ingreso a <a href="http://Welcome: Mercury Tours (guru99.com)">Welcome: Mercury Tours (guru99.com)</a> 2- Logear con datos validos 3- Clickear en Flight
<b>Resultado Esperado</b>	Actualizar a la sección correspondiente
<b>Resultado Obtenido</b>	No actualiza la pagina
<b>Sistema Operativo</b>	Window 10
<b>Browser</b>	Microsoft Edge
<b>Hardware</b>	16gb Ram – Intel i5 8600k
<b>Adjunto</b>	 <p>The screenshot shows the Mercury Tours website interface. The navigation bar at the top includes links for SIGN-OFF, ITINERARY, PROFILE, SUPPORT, and CONTACT. A red arrow points to the ITINERARY button, and a red box highlights the PROFILE button. The main content area features a 'FLIGHT FINDER' section with the following details:</p> <ul style="list-style-type: none"> <li><b>Flight Details:</b> <ul style="list-style-type: none"> <li>Type: <input checked="" type="radio"/> Round Trip <input type="radio"/> One Way</li> <li>Passengers: 1</li> <li>Departing From: Acapulco</li> <li>On: July 12</li> <li>Arriving In: Acapulco</li> <li>Returning: July 12</li> </ul> </li> <li><b>Preferences:</b> <ul style="list-style-type: none"> <li>Service Class: <input checked="" type="radio"/> Economy class <input type="radio"/> Business class <input type="radio"/> First class</li> <li>Airline: No Preference</li> </ul> </li> </ul> <p>A 'CONTINUE' button is located at the bottom of the flight finder section. The footer indicates the copyright is © 2005, Mercury Interactive (v. 011003-1.01-058).</p>

<b>Título</b>	Campo código postal permite ingreso de caracteres
<b>ID</b>	E-04
<b>Descripción</b>	Al registrarse el campo código postal permite el ingreso de caracteres alfabéticos y especiales
<b>Proyecto</b>	Practica de Bugs
<b>Precondiciones</b>	1- Tener conexión a Internet 2- Navegador de Internet
<b>Criticidad</b>	Media
<b>Tipo de Defecto</b>	UX/UI
<b>Informador</b>	Espindola, Adrian
<b>Pasos</b>	1- Ingreso a <a href="http://Welcome: Mercury Tours (guru99.com)">Welcome: Mercury Tours (guru99.com)</a> 2- Click en en boton Register 3- Seleccionar el campo Postal Code
<b>Resultado Esperado</b>	Caracter/es invalido/s
<b>Resultado Obtenido</b>	Caracteres validos
<b>Sistema Operativo</b>	Window 10
<b>Browser</b>	Microsoft Edge
<b>Hardware</b>	16gb Ram – Intel i5 8600k
<b>Adjunto</b>	

<b>Título</b>	Registro con campos vacios
<b>ID</b>	E-05
<b>Descripción</b>	Al registrar un usuario nuevo, se permite el registro con todos los campos vacios
<b>Proyecto</b>	Practica de Bugs
<b>Precondiciones</b>	1- Tener conexión a Internet 2- Navegador de Internet
<b>Criticidad</b>	Media
<b>Tipo de Defecto</b>	Componente
<b>Informador</b>	Espindola, Adrian
<b>Pasos</b>	1- Ingreso a <a href="http://Welcome: Mercury Tours (guru99.com)">Welcome: Mercury Tours (guru99.com)</a> 2- Click en pestaña Register 3- Click en Enviar
<b>Resultado Esperado</b>	Registro incompleto – Campos vacios
<b>Resultado Obtenido</b>	Registro completo
<b>Sistema Operativo</b>	Window 10
<b>Browser</b>	Microsoft Edge
<b>Hardware</b>	16gb Ram – Intel i5 8600k
<b>Adjunto</b>	



<b>Título</b>	Defecto en boton One Way
<b>ID</b>	E-06
<b>Descripción</b>	EL boton One Way no genera cambios a la hora de reservar un vuelo, sigue permitiendo la seleccion de la opcion Returning
<b>Proyecto</b>	Practica de Bugs
<b>Precondiciones</b>	1- Tener conexión a Internet 2- Navegador de Internet
<b>Criticidad</b>	Alto
<b>Tipo de Defecto</b>	Componente
<b>Informador</b>	Espindola, Adrian
<b>Pasos</b>	1- Ingreso a <a href="http://Welcome: Mercury Tours (guru99.com)">Welcome: Mercury Tours (guru99.com)</a> 2- Ingresar con datos de Usuario 3- Click en Flights 4- Click en One Way
<b>Resultado Esperado</b>	Que no aparezca el boton Returning
<b>Resultado Obtenido</b>	El boton Returning no se oculta
<b>Sistema Operativo</b>	Window 10
<b>Browser</b>	Microsoft Edge
<b>Hardware</b>	16gb Ram – Intel i5 8600k
<b>Adjunto</b>	 <p>The screenshot shows the Mercury Tours website's flight search interface. On the left is a navigation menu with links like Home, Flights, Hotels, Car Rentals, Cruises, Destinations, and Vacations. The main content area is titled 'FLIGHT FINDER' and contains a form for searching flights. In the 'Flight Details' section, the 'Type' is set to 'One Way' (indicated by a red circle and arrow). Below that, 'Passengers' is set to 1. 'Departing From' is set to Acapulco. 'On' date is July 12. 'Arriving In' is set to Acapulco. The 'Returning' date is set to July 12 (indicated by a red circle and arrow). In the 'Preferences' section, 'Service Class' is set to 'Economy class' and 'Airline' is set to 'Blue Skies Airlines'. A 'CONTINUE' button is at the bottom right of the form. The footer shows '© 2005, Mercury Interactive (v. 011003-1.01-058)'.</p>

<b>Título</b>	Defecto en Your destination
<b>ID</b>	E-07
<b>Descripción</b>	En la Home Page en la sección Destination , el hyperlink “your destination” no responde y no actualiza la pagina
<b>Proyecto</b>	Practica de Bugs
<b>Precondiciones</b>	1- Tener conexión a Internet 2- Navegador de Internet
<b>Criticidad</b>	Alto
<b>Tipo de Defecto</b>	Funcionalidad
<b>Informador</b>	Espindola, Adrian
<b>Pasos</b>	1- Ingreso a <a href="http://Welcome:MercuryTours(guru99.com)"><u>Welcome: Mercury Tours (guru99.com)</u></a>
<b>Resultado Esperado</b>	Mostrar vuelos reservados con sus respectivas fechas , ciudad de partida y ciudad de destino e información de la misma
<b>Resultado Obtenido</b>	No muestra información alguna
<b>Sistema Operativo</b>	Window 10
<b>Browser</b>	Microsoft Edge
<b>Hardware</b>	16gb Ram – Intel i5 8600k
<b>Adjunto</b>	 <p>The screenshot shows a portion of the Mercury Tours website. The 'Destinations' section is highlighted with a red rounded rectangle. Inside this section, there is a globe icon and the text 'Find detailed information about <a href="#">your destination.</a>'. A large red arrow points from the right towards this highlighted section. Below the 'Destinations' section, there are other sections: 'vacations' with a sun icon and text 'Read about our <a href="#">featured vacation destinations.</a>', a 'Register' button with a Mercury Tours logo and text 'Register here to join Mercury Tours!', and a 'Links' section with links to 'Business Travel @ About.com' and 'Salon Travel'.</p>