


Module "Book Store Application" (QD-25)

 **[QD-83] Profile page lacks any UI control to add books to collection** Created:

09/Jun/25 Updated: 09/Jun/25

Status:	To Do
Project:	QA-Demo
Components:	None
Affects versions:	None
Fix versions:	None
Parent:	Module "Book Store Application"

Type:	Bug	Priority:	Medium
Reporter:	Pavel Adrian	Assignee:	Unassigned
Resolution:	Unresolved	Votes:	0
Labels:	None		
Remaining Estimate:	Not Specified		
Time Spent:	Not Specified		
Original estimate:	Not Specified		

Attachments:	 image-20250609-130514.png
Issue links:	Blocks
	blocks QD-42 Profile: view, add and clear my book ... To Do
Rank:	0 i000n3:
Sprint:	

Description

Steps to reproduce:

1. Log in to <https://demoqa.com/login> with a valid user
2. Click "Profile" in the header
3. Observe the "Book" table on <https://demoqa.com/profile>

Actual result

- There is no button, link or control on the Profile page that allows the user to add a book to their collection directly from that page.
- The "Go To Book Store" button navigates, but there is no "Add" action on Profile itself.

Expected result

- The Profile page should provide a way to add a book directly (e.g. an “Add Book” button or inline search field).
- Or, at least, a clear call-to-action explaining how the user can return to Book Store and add books.

Environment

- <http://demoqa.com> Profile module
- Chrome / Windows 10

[Profile: view, add and clear my book collection](#) (QD-42)

 **[QD-82] [Execute test cases](#)** Created: 09/Jun/25 Updated: 09/Jun/25

Status:	To Do
Project:	<u>QA-Demo</u>
Components:	None
Affects versions:	None
Fix versions:	None
Parent:	<u>Profile: view, add and clear my book collection</u>

Type:	Subtask	Priority:	Medium
Reporter:	<u>Pavel Adrian</u>	Assignee:	Unassigned
Resolution:	Unresolved	Votes:	0
Labels:	None		
Remaining Estimate:	Not Specified		
Time Spent:	Not Specified		
Original estimate:	Not Specified		

Rank:	0 i000mv:
Sprint:	

Description	
Test Case Id Status	
ID-1	FAIL
ID-2	FAIL
ID-3	FAIL



[Profile: view, add and clear my book collection](#) (QD-42)

 **[QD-81] Define test cases** Created: 09/Jun/25 Updated: 09/Jun/25

Status:	To Do
Project:	QA-Demo
Components:	None
Affects versions:	None
Fix versions:	None
Parent:	Profile: view, add and clear my book collection

Type:	Subtask	Priority:	Medium
Reporter:	Pavel Adrian	Assignee:	Unassigned
Resolution:	Unresolved	Votes:	0
Labels:	None		
Remaining Estimate:	Not Specified		
Time Spent:	Not Specified		
Original estimate:	Not Specified		

Rank:	0 i000mn:
Sprint:	

Description

Test case ID	Scenario	Steps	Expected result
ID-1	View saved books in profile	<ol style="list-style-type: none">1. Navigate to https://demoqa.com/login2. Log in with valid credentials3. Click the “Profile” link	“Book” table lists each saved book
ID-2	Clear all books from my collection	<ol style="list-style-type: none">1. Ensure “My Book” table has at least one row2. Click the “Delete All Books” button3. Accept the confirmation dialog	Table displays “No rows found” and a success notification “All Books deleted”
ID-3	Add a book to my collection and view it	<ol style="list-style-type: none">1. Navigate to https://demoqa.com/profile2. Click “Go To Book Store”	After returning to Profile, the “My Book” table contains a

3. In the search box type “Git Pocket Guide” and press “Enter” row with Title = “Git Pocket Guide” (and its details)
4. Click “Add To Your Collection”

Profile: register a new user account (QD-78)

 **[QD-80] Execute test cases** Created: 09/Jun/25 Updated: 09/Jun/25

Status:	To Do
Project:	QA-Demo
Components:	None
Affects versions:	None
Fix versions:	None
Parent:	Profile: register a new user account

Type:	Subtask	Priority:	Medium
Reporter:	Pavel Adrian	Assignee:	Unassigned
Resolution:	Unresolved	Votes:	0
Labels:	None		
Remaining Estimate:	Not Specified		
Time Spent:	Not Specified		
Original estimate:	Not Specified		

Rank:	0 i000mf:
Sprint:	

Description		
Test Case ID Status		
ID-1	PASS	
ID-2	PASS	

Profile: register a new user account (QD-78)

 **[QD-79] Define test cases** Created: 09/Jun/25 Updated: 09/Jun/25

Status:	To Do
Project:	QA-Demo
Components:	None
Affects versions:	None
Fix versions:	None
Parent:	Profile: register a new user account

Type:	Subtask	Priority:	Medium
Reporter:	Pavel Adrian	Assignee:	Unassigned
Resolution:	Unresolved	Votes:	0
Labels:	None		
Remaining Estimate:	Not Specified		
Time Spent:	Not Specified		
Original estimate:	Not Specified		

Rank:	0 i000m7:
Sprint:	

Description

Test case ID	Scenario	Steps	Expected result
ID-1	Redirect to registration form	<ol style="list-style-type: none">1. Navigate to https://demoqa.com/profile2. Click the “Register” link	Browser navigates to https://demoqa.com/register
ID-2	Successful registration with valid data	<ol style="list-style-type: none">1. Navigate to https://demoqa.com/register2. Enter First Name = “Pavel”, Last Name = “Adrian”, Username = “paveladrian011”, Password = “Adi@1234”3. Click “Register”	A success alert “User Register Successfully.” appears and the user is logged in (can access profile)

ID-3

Registration
fails when
Last Name is
empty

1. Navigate to
<https://demoqa.com/register>
2. Enter First Name = "Pavel",
leave Last Name blank, enter
Username and Password validly
3. Click "Register"

Last Name field is highlighted
in red and inline error "This
field is required." appears

Module "Book Store Application" (QD-25)

 **[QD-78] Profile: register a new user account** Created: 09/Jun/25 Updated: 09/Jun/25 Resolved: 09/Jun/25

Status:	Done
Project:	QA-Demo
Components:	None
Affects versions:	None
Fix versions:	None
Parent:	Module "Book Store Application"

Type:	Story	Priority:	Medium
Reporter:	Pavel Adrian	Assignee:	Unassigned
Resolution:	Done	Votes:	0
Labels:	None		
Σ Remaining Estimate:	Not Specified	Remaining Estimate:	Not Specified
Σ Time Spent:	Not Specified	Time Spent:	Not Specified
Σ Original Estimate:	Not Specified	Original estimate:	Not Specified

Sub-tasks:	Key	Summary	Type	Status	Assignee
	QD-79	Define test cases	Subtask	To Do	
	QD-80	Execute test cases	Subtask	To Do	
Rank:	0 i000lz:				
Sprint:					

Description

As a new user

I want to fill out and submit the registration form

So that I can create my own account and see my book collection

Acceptance criteria:

Scenario: I want to click on the register button and be redirected

Given I am on the profile section <https://demoqa.com/profile>

When I click on the “register” link

Then I want to be redirected to the registration form

Scenario: Successful registration with valid data

Given I want to register on the register page <https://demoqa.com/register>

When I fill out all the form fields with valid data

And I click on the “Register“ button
Then I want to be able to access my account

Scenario: Registration fails when Last Name (or required field) is empty

Given I am on the register page <https://demoqa.com/register>

When I fill in all required fields with valid data except Last Name

And I click the “Register” button

Then the Last Name field is highlighted in red


And I see the inline error message “This field is required.”

Module "Forms" (QD-21)

 **[QD-77] Practice Form accepts future date of births** Created: 09/Jun/25 Updated: 09/Jun/25

Status:	To Do
Project:	QA-Demo
Components:	None
Affects versions:	None
Fix versions:	None
Parent:	Module "Forms"

Type:	Bug	Priority:	Medium
Reporter:	Pavel Adrian	Assignee:	Unassigned
Resolution:	Unresolved	Votes:	0
Labels:	None		
Remaining Estimate:	Not Specified		
Time Spent:	Not Specified		
Original estimate:	Not Specified		

Attachments:	 Snip - DEMOQA - Google Chrome (3).png
Issue links:	Blocks blocks QD-35 Practice Form: validate submission an... To Do
Rank:	0 i000lr:
Sprint:	

Description

Steps to reproduce :

- Navigate to <https://demoqa.com/automation-practice-form>
- Fill all required fields with valid data, except date of birth (e.g. 03 Jun 2034)
- Click “Submit“

Actual result:

- Form is submitted successfully
- No validation error is shown for the Date of Birth input
- Confirmation modal appears

Expected Result:

- Form submission should be blocked

- An error highlighting the problem should appear in the date of birth input, and show an error message (e.g. Invalid Date Of Birth)


Module "Elements" (QD-20)

 **[QD-76] Invalid email format does not trigger validation error** Created:

09/Jun/25 Updated: 09/Jun/25

Status:	To Do
Project:	QA-Demo
Components:	None
Affects versions:	None
Fix versions:	None
Parent:	Module "Elements"

Type:	Bug	Priority:	Medium
Reporter:	Pavel Adrian	Assignee:	Unassigned
Resolution:	Unresolved	Votes:	0
Labels:	None		
Remaining Estimate:	Not Specified		
Time Spent:	Not Specified		
Original estimate:	Not Specified		

Attachments:	 Full Screen #1.png
Issue links:	Blocks
	blocks QD-26 Text Box: validate user input To Do
Rank:	0 i000cj:
Sprint:	Card navigation 2

Description

Steps to reproduce:

1. Go to <https://demoqa.com/text-box>
2. Enter Full Name = "Pavel Adrian"
3. Enter Email = "paveladrian011@gamil.com"
4. Click "Submit"

Expected Result: The email input is surrounded in red to indicate the error, and below it's displayed an error message "Please enter a valid email".

Actual Result:

- Form submits successfully

- No validation error is displayed next to or under the Email field

Text Box: validate user input (QD-26)

 **[QD-75] Execute test cases** Created: 09/Jun/25 Updated: 09/Jun/25

Status:	To Do
Project:	QA-Demo
Components:	None
Affects versions:	None
Fix versions:	None
Parent:	Text Box: validate user input

Type:	Subtask	Priority:	Medium
Reporter:	Pavel Adrian	Assignee:	Unassigned
Resolution:	Unresolved	Votes:	0
Labels:	None		
Remaining Estimate:	Not Specified		
Time Spent:	Not Specified		
Original estimate:	Not Specified		

Rank:	0 i000lj:
Sprint:	Card navigation 2

Description	
Test Case ID Status	
ID-1	PASS
ID-2	PASS
ID-3	FAIL

Selectable: single and multiple selection (QD-41)

 **[QD-74] Execute test cases** Created: 09/Jun/25 Updated: 09/Jun/25

Status:	To Do
Project:	QA-Demo
Components:	None
Affects versions:	None
Fix versions:	None
Parent:	Selectable: single and multiple selection

Type:	Subtask	Priority:	Medium
Reporter:	Pavel Adrian	Assignee:	Unassigned
Resolution:	Unresolved	Votes:	0
Labels:	None		
Remaining Estimate:	Not Specified		
Time Spent:	Not Specified		
Original estimate:	Not Specified		

Rank:	0 i000lb:
Sprint:	

Description		
Test Case ID Status		
ID-1	PASS	
ID-2	PASS	

Selectable: single and multiple selection (QD-41)

 [QD-73] [Define test cases](#) Created: 09/Jun/25 Updated: 09/Jun/25

Status:	To Do
Project:	QA-Demo
Components:	None
Affects versions:	None
Fix versions:	None
Parent:	Selectable: single and multiple selection

Type:	Subtask	Priority:	Medium
Reporter:	Pavel Adrian	Assignee:	Unassigned
Resolution:	Unresolved	Votes:	0
Labels:	None		
Remaining Estimate:	Not Specified		
Time Spent:	Not Specified		
Original estimate:	Not Specified		

Rank:	0 i00013:
Sprint:	

Description

Test case ID	Scenario	Steps	Expected result
ID-1	Select a single list item	<ol style="list-style-type: none">1. Navigate to https://demoqa.com/selectable2. Click the list item “Cras justo odio”	Only “Cras justo odio” has the “active” state
ID-2	Select multiple grid items	<ol style="list-style-type: none">1. Navigate to https://demoqa.com/selectable2. Click the “Grid” tab3. Click “Two” and “Four”	Both “Two” and “Four” have the “active” state simultaneously

[Sortable: reorder list and grid](#) (QD-40)

 **[QD-72] [Execute test cases](#)** Created: 08/Jun/25 Updated: 09/Jun/25

Status:	To Do
Project:	QA-Demo
Components:	None
Affects versions:	None
Fix versions:	None
Parent:	Sortable: reorder list and grid

Type:	Subtask	Priority:	Medium
Reporter:	Pavel Adrian	Assignee:	Unassigned
Resolution:	Unresolved	Votes:	0
Labels:	None		
Remaining Estimate:	Not Specified		
Time Spent:	Not Specified		
Original estimate:	Not Specified		

Rank:	0 i000kv:
Sprint:	

Description		
Test Case ID Status		
ID-1	PASS	
ID-2	PASS	

Sortable: reorder list and grid (QD-40)

 **[QD-71] Define test cases** Created: 08/Jun/25 Updated: 08/Jun/25

Status:	To Do
Project:	QA-Demo
Components:	None
Affects versions:	None
Fix versions:	None
Parent:	Sortable: reorder list and grid

Type:	Subtask	Priority:	Medium
Reporter:	Pavel Adrian	Assignee:	Unassigned
Resolution:	Unresolved	Votes:	0
Labels:	None		
Remaining Estimate:	Not Specified		
Time Spent:	Not Specified		
Original estimate:	Not Specified		

Rank:	0 i000kn:
Sprint:	

Description

Test case ID	Scenario	Steps	Expected result
ID-1	Reorder list items	<ol style="list-style-type: none">1. Navigate to https://demoqa.com/sortable2. Drag “One” and drop it after “Four”	List order becomes “Two, Three, Four, One, Five”
ID-2	Reorder grid items	<ol style="list-style-type: none">1. Navigate to https://demoqa.com/sortable2. Click the “Grid” tab3. Drag “One” into “Six” position	“One” appears in the “Six” position and “Six” shifts to “One” s position

Progress Bar: control and verify progress (QD-39)

 **[QD-70] Execute test cases** Created: 08/Jun/25 Updated: 09/Jun/25

Status:	To Do
Project:	QA-Demo
Components:	None
Affects versions:	None
Fix versions:	None
Parent:	Progress Bar: control and verify progress

Type:	Subtask	Priority:	Medium
Reporter:	Pavel Adrian	Assignee:	Unassigned
Resolution:	Unresolved	Votes:	0
Labels:	None		
Remaining Estimate:	Not Specified		
Time Spent:	Not Specified		
Original estimate:	Not Specified		

Rank:	0 i000kf:
Sprint:	

Description		
Test Case ID Status		
ID-1	PASS	
ID-2	PASS	
ID-3	PASS	



Progress Bar: control and verify progress (QD-39)

 **[QD-69] Define test cases** Created: 08/Jun/25 Updated: 08/Jun/25

Status:	To Do
Project:	QA-Demo
Components:	None
Affects versions:	None
Fix versions:	None
Parent:	Progress Bar: control and verify progress

Type:	Subtask	Priority:	Medium
Reporter:	Pavel Adrian	Assignee:	Unassigned
Resolution:	Unresolved	Votes:	0
Labels:	None		
Remaining Estimate:	Not Specified		
Time Spent:	Not Specified		
Original estimate:	Not Specified		

Rank:	0 i000k7:
Sprint:	

Description

Test case ID	Scenario	Steps	Expected result
ID-1	Start progress bar	<ol style="list-style-type: none">1. Navigate to https://demoqa.com/progress-bar2. Click “Start” button	Progress indicator begins increasing from 0%
ID-2	Pause progress bar	<ol style="list-style-type: none">1. Navigate to https://demoqa.com/progress-bar2. Click “Start” button3. Wait 2 seconds4. Click “Stop” button	Progress percentage remains constant for at least 3 seconds
ID-3	Complete progress bar	<ol style="list-style-type: none">1. Navigate to https://demoqa.com/progress-bar2. Click “Start” button	Progress bar displays “100%” and progress stops

3. Wait until the bar reaches 100%

Auto Complete: suggest and select entries (QD-38)

 **[QD-68] Execute test cases** Created: 08/Jun/25 Updated: 09/Jun/25

Status:	To Do
Project:	QA-Demo
Components:	None
Affects versions:	None
Fix versions:	None
Parent:	Auto Complete: suggest and select entries

Type:	Subtask	Priority:	Medium
Reporter:	Pavel Adrian	Assignee:	Unassigned
Resolution:	Unresolved	Votes:	0
Labels:	None		
Remaining Estimate:	Not Specified		
Time Spent:	Not Specified		
Original estimate:	Not Specified		

Rank:	0 i000jz:
Sprint:	

Description		
Test Case ID Status		
ID-1		PASS
ID-2		PASS

[Auto Complete: suggest and select entries](#) (QD-38)

 **[QD-67] Define test cases** Created: 08/Jun/25 Updated: 08/Jun/25

Status:	To Do
Project:	QA-Demo
Components:	None
Affects versions:	None
Fix versions:	None
Parent:	Auto Complete: suggest and select entries

Type:	Subtask	Priority:	Medium
Reporter:	Pavel Adrian	Assignee:	Unassigned
Resolution:	Unresolved	Votes:	0
Labels:	None		
Remaining Estimate:	Not Specified		
Time Spent:	Not Specified		
Original estimate:	Not Specified		

Rank:	0 i000jr:
Sprint:	

Description

Test case ID	Scenario	Steps	Expected result
ID-1	Single selection	<ol style="list-style-type: none">1. Navigate to https://demoqa.com/auto-complete2. Type "Bl" into the input Verify suggestions "Blue" and "Black" appear3. Click "Blue"	A tag "Blue" appears in the field
ID-2	Multiple selection	<ol style="list-style-type: none">1. Navigate to https://demoqa.com/auto-complete2. Type "Bl" and click "Blue"3. Type "Re" into the input4. Verify suggestion "Red" appears5. Click "Red"	Tags "Blue" and "Red" are both displayed

Browser Windows: open new tabs and windows (QD-37)

 **[QD-66] Execute test cases** Created: 08/Jun/25 Updated: 09/Jun/25

Status:	To Do
Project:	QA-Demo
Components:	None
Affects versions:	None
Fix versions:	None
Parent:	Browser Windows: open new tabs and windows

Type:	Subtask	Priority:	Medium
Reporter:	Pavel Adrian	Assignee:	Unassigned
Resolution:	Unresolved	Votes:	0
Labels:	None		
Remaining Estimate:	Not Specified		
Time Spent:	Not Specified		
Original estimate:	Not Specified		

Rank:	0 i000jj:
Sprint:	

Description	
Test Case ID	Status
ID-1	PASS
ID-2	PASS
ID-3	PASS

Browser Windows: open new tabs and windows (QD-37)

 [QD-65] Define test cases Created: 08/Jun/25 Updated: 08/Jun/25

Status:	To Do
Project:	QA-Demo
Components:	None
Affects versions:	None
Fix versions:	None
Parent:	Browser Windows: open new tabs and windows

Type:	Subtask	Priority:	Medium
Reporter:	Pavel Adrian	Assignee:	Unassigned
Resolution:	Unresolved	Votes:	0
Labels:	None		
Remaining Estimate:	Not Specified		
Time Spent:	Not Specified		
Original estimate:	Not Specified		

Rank:	0 i000jb:
Sprint:	

Description

Test case ID	Scenario	Steps	Expected result
ID-1	Open new tab	<ol style="list-style-type: none">1. Navigate to https://demoqa.com/browser-windows2. Click the “New Tab” button	A new tab opens to https://demoqa.com/sample and the original tab remains on “Browser Windows”
ID-2	Open new window	<ol style="list-style-type: none">1. Navigate to https://demoqa.com/browser-windows2. Click the “New Window” button	A new window opens to https://demoqa.com/sample and the original window remains on “Browser Windows”
ID-3	New Window Message	<ol style="list-style-type: none">1. Navigate to https://demoqa.com/browser-windows%3Cbr%3E%3E	A new window opens containing the message “Knowledge increases by sharing but not by saving. Please

displays
correct text

2. Click the “New Window
Message” button

share this website with your friends
and in your organization.”

Alerts: handle immediate and timer alerts (QD-36)

 **[QD-64] Execute test cases** Created: 08/Jun/25 Updated: 09/Jun/25

Status:	To Do
Project:	QA-Demo
Components:	None
Affects versions:	None
Fix versions:	None
Parent:	Alerts: handle immediate and timer alerts

Type:	Subtask	Priority:	Medium
Reporter:	Pavel Adrian	Assignee:	Unassigned
Resolution:	Unresolved	Votes:	0
Labels:	None		
Remaining Estimate:	Not Specified		
Time Spent:	Not Specified		
Original estimate:	Not Specified		

Rank:	0 i000j3:
Sprint:	

Description

Test Case ID Status	
ID-1	PASS
ID-2	PASS
ID-3	PASS
ID-4	PASS

Alerts: handle immediate and timer alerts (QD-36)

 **[QD-63] Define test cases** Created: 08/Jun/25 Updated: 09/Jun/25

Status:	To Do
Project:	QA-Demo
Components:	None
Affects versions:	None
Fix versions:	None
Parent:	Alerts: handle immediate and timer alerts

Type:	Subtask	Priority:	Medium
Reporter:	Pavel Adrian	Assignee:	Unassigned
Resolution:	Unresolved	Votes:	0
Labels:	None		
Remaining Estimate:	Not Specified		
Time Spent:	Not Specified		
Original estimate:	Not Specified		

Rank:	0 i000iv:
Sprint:	

Description

Test case ID	Scenario	Steps	Expected result
ID-1	Immediate alert	<ol style="list-style-type: none">1. Navigate to https://demoqa.com/alerts2. Click the “Click me” button under “Click Button to see alert”3. Accept the alert	A browser alert appears with text “You clicked a button”
ID-2	Timer alert	<ol style="list-style-type: none">1. Navigate to https://demoqa.com/alerts2. Click the “Timer Alert” button3. Wait for approximately 5 seconds4. Accept the alert	A browser alert appears with text “This alert appeared after 5 seconds”
ID-3	confirm alert “Ok”	<ol style="list-style-type: none">1. Navigate to https://demoqa.com/alerts2. Click the third “Click me” button under “On button click, confirm box will appear”	A green message “You selected Ok” appears beneath the button

ID-4	Prompt alert input	<div><div><div>3. Accept the confirm box</div><div>1. Navigate to https://demoqa.com/alerts</div><div>2. Click the fourth “Click me” button under “On button click, prompt box will appear”</div><div>3. Enter “Adi” into the prompt</div><div>4. Accept the prompt</div></div><div><div>1. A green message “You entered Adi” appears beneath the button</div></div></div>
------	--------------------	--

Practice Form: validate submission and field validation (QD-35)

 **[QD-62] Execute test cases** Created: 08/Jun/25 Updated: 09/Jun/25

Status:	To Do
Project:	QA-Demo
Components:	None
Affects versions:	None
Fix versions:	None
Parent:	Practice Form: validate submission and field validation

Type:	Subtask	Priority:	Medium
Reporter:	Pavel Adrian	Assignee:	Unassigned
Resolution:	Unresolved	Votes:	0
Labels:	None		
Remaining Estimate:	Not Specified		
Time Spent:	Not Specified		
Original estimate:	Not Specified		

Rank:	0 i000in:
Sprint:	

Description

Test Case ID	Status
ID-1	PASS
ID-2	PASS
ID-3	PASS
ID-4	FAIL
ID-5	PASS
ID-6	PASS

Practice Form: validate submission and field validation (QD-35)

 **[QD-61] Define test cases** Created: 08/Jun/25 Updated: 09/Jun/25

Status:	To Do
Project:	QA-Demo
Components:	None
Affects versions:	None
Fix versions:	None
Parent:	Practice Form: validate submission and field validation

Type:	Subtask	Priority:	Medium
Reporter:	Pavel Adrian	Assignee:	Unassigned
Resolution:	Unresolved	Votes:	0
Labels:	None		
Remaining Estimate:	Not Specified		
Time Spent:	Not Specified		
Original estimate:	Not Specified		

Rank:	0 i000if:
Sprint:	

Description

Test case ID	Scenario	Steps	Expected result
ID-1	Successful form submission	<ol style="list-style-type: none">Navigate to https://demoqa.com/automation-practice-formFill all required fields with valid dataClick "Submit"	Confirmation modal titled "Thanks for submitting the form" appears with all submitted values correct
ID-2	Missing mandatory fields	<ol style="list-style-type: none">Navigate to https://demoqa.com/automation-practice-formLeave First Name empty and fill all other fields validlyClick "Submit"	First Name field is highlighted with an error and no confirmation modal appears

ID-3	Invalid email format	<ol style="list-style-type: none"> 1. Navigate to https://demoqa.com/automation-practice-form 2. Enter First Name = "Pavel", Last Name = "Adrian", Email = "email" 3. Fill others validly 4. Click "Submit" 	Email field shows a validation error and no confirmation modal appears
ID-4	Date of Birth set to today or future date fails validation	<ol style="list-style-type: none"> 1. Navigate to https://demoqa.com/automation-practice-form 2. Set Date of Birth to today's or a future date 3. Fill all other required fields validly 4. Click "Submit" 	Date of Birth field shows a validation error and no confirmation modal appears
ID-5	Mobile number too short	<ol style="list-style-type: none"> 1. Navigate to https://demoqa.com/automation-practice-form 2. Enter Mobile = "12345" 3. Fill all other required fields validly 4. Click "Submit" 	Mobile field shows validation error "Invalid mobile number" and no confirmation modal appears
ID-6	Mobile number contains non-numeric characters	<ol style="list-style-type: none"> 1. Navigate to https://demoqa.com/automation-practice-form 2. Enter Mobile = "07123ABCD9" 3. Fill all other required fields validly 4. Click "Submit" 	Mobile field shows validation error "Only digits are allowed" and no confirmation modal appears

Dynamic Properties: verify delayed appearance and style changes (QD-34)

 **[QD-60] Execute test cases** Created: 08/Jun/25 Updated: 09/Jun/25

Status:	To Do
Project:	QA-Demo
Components:	None
Affects versions:	None
Fix versions:	None
Parent:	Dynamic Properties: verify delayed appearance and style changes

Type:	Subtask	Priority:	Medium
Reporter:	Pavel Adrian	Assignee:	Unassigned
Resolution:	Unresolved	Votes:	0
Labels:	None		
Remaining Estimate:	Not Specified		
Time Spent:	Not Specified		
Original estimate:	Not Specified		

Rank:	0 i000i7:
Sprint:	Card navigation 2

Description

Test Case ID Status	
ID-1	PASS
ID-2	PASS
ID-3	PASS

Dynamic Properties: verify delayed appearance and style changes (QD-34)

 **[QD-59] Define test cases** Created: 08/Jun/25 Updated: 08/Jun/25

Status:	To Do
Project:	QA-Demo
Components:	None
Affects versions:	None
Fix versions:	None
Parent:	Dynamic Properties: verify delayed appearance and style changes

Type:	Subtask	Priority:	Medium
Reporter:	Pavel Adrian	Assignee:	Unassigned
Resolution:	Unresolved	Votes:	0
Labels:	None		
Remaining Estimate:	Not Specified		
Time Spent:	Not Specified		
Original estimate:	Not Specified		

Rank:	0 i000hz:
Sprint:	Card navigation 2

Description

Test case ID	Scenario	Steps	Expected result
ID-1	“Will enable 5 seconds” button toggle	<ol style="list-style-type: none">1. Navigate to https://demoqa.com/dynamic-properties2. Verify the “Will enable 5 seconds” button is disabled3. Wait for 5 seconds4. Verify the button is enabled	“Will enable 5 seconds” button is initially disabled and becomes enabled after 5 seconds
ID-2	“Visible After 5 Seconds” button appearance	<ol style="list-style-type: none">1. Navigate to https://demoqa.com/dynamic-properties2. Verify the “Visible After 5 Seconds” button is not visible3. Wait for 5 seconds	“Visible After 5 Seconds” button appears after 5 seconds

ID-3	<p>“Color Change” button style update</p> <ol style="list-style-type: none">1. Navigate to https://demoqa.com/dynamic-properties2. Capture initial color of the “Color Change” button3. Wait for 5 seconds4. Capture the color again	<p>The color of the “Color Change” button is different after 5 seconds</p>
------	---	--

Upload and Download: validate file upload and download (QD-33)

 **[QD-58] Execute test cases** Created: 08/Jun/25 Updated: 09/Jun/25

Status:	To Do
Project:	QA-Demo
Components:	None
Affects versions:	None
Fix versions:	None
Parent:	Upload and Download: validate file upload and download

Type:	Subtask	Priority:	Medium
Reporter:	Pavel Adrian	Assignee:	Unassigned
Resolution:	Unresolved	Votes:	0
Labels:	None		
Remaining Estimate:	Not Specified		
Time Spent:	Not Specified		
Original estimate:	Not Specified		

Rank:	0 i000hr:
Sprint:	Card navigation 2

Description

Test Case ID Status	
ID-1	PASS
ID-2	PASS
ID-3	PASS

Upload and Download: validate file upload and download (QD-33)



[QD-57] Define test cases Created: 08/Jun/25 Updated: 09/Jun/25

Status:	To Do
Project:	QA-Demo
Components:	None
Affects versions:	None
Fix versions:	None
Parent:	Upload and Download: validate file upload and download

Type:	Subtask	Priority:	Medium
Reporter:	Pavel Adrian	Assignee:	Unassigned
Resolution:	Unresolved	Votes:	0
Labels:	None		
Remaining Estimate:	Not Specified		
Time Spent:	Not Specified		
Original estimate:	Not Specified		

Rank:	0 i000hj:
Sprint:	Card navigation 2

Description

Test case ID	Scenario	Steps	Expected result
ID-1	File download works	<ol style="list-style-type: none">1. Navigate to https://demoqa.com/upload-download2. Click the “Download” button	A file named “sampleFile.jpeg” is downloaded to the default download folder
ID-2	File upload shows selected photo name	<ol style="list-style-type: none">1. Navigate to demoqa.com/upload-download2. Click “Choose File” and select an image	selected image name is displayed
ID-3	File upload shows selected file name	<ol style="list-style-type: none">1. Navigate to demoqa.com/upload-download	selected file name is displayed

2. Click “Choose File” and select a file

Broken Links & Images: detect and report broken resources (QD-32)

 **[QD-56] Execute test cases** Created: 08/Jun/25 Updated: 09/Jun/25

Status:	To Do
Project:	QA-Demo
Components:	None
Affects versions:	None
Fix versions:	None
Parent:	Broken Links & Images: detect and report broken resources

Type:	Subtask	Priority:	Medium
Reporter:	Pavel Adrian	Assignee:	Unassigned
Resolution:	Unresolved	Votes:	0
Labels:	None		
Remaining Estimate:	Not Specified		
Time Spent:	Not Specified		
Original estimate:	Not Specified		

Rank:	0 i000hb:
Sprint:	Card navigation 2

Description

Test Case ID Status	
ID-1	PASS
ID-2	PASS
ID-3	PASS
ID-4	PASS

Broken Links & Images: detect and report broken resources (QD-32)

 **[QD-55] Define test cases** Created: 08/Jun/25 Updated: 08/Jun/25

Status:	To Do
Project:	QA-Demo
Components:	None
Affects versions:	None
Fix versions:	None
Parent:	Broken Links & Images: detect and report broken resources

Type:	Subtask	Priority:	Medium
Reporter:	Pavel Adrian	Assignee:	Unassigned
Resolution:	Unresolved	Votes:	0
Labels:	None		
Remaining Estimate:	Not Specified		
Time Spent:	Not Specified		
Original estimate:	Not Specified		

Rank:	0 i000h3:
Sprint:	Card navigation 2

Description

Test case ID	Scenario	Steps	Expected result
ID-1	Valid image displays correctly	<ol style="list-style-type: none">1. Navigate to https://demoqa.com/broken2. Locate the “Valid image” element	The image is visible
ID-2	Broken image shows error	<ol style="list-style-type: none">1. Navigate to https://demoqa.com/broken2. Locate the “Broken image” element	The image fails to load (error icon or broken placeholder)
ID-3	Valid link opens homepage in new tab	<ol style="list-style-type: none">1. Navigate to https://demoqa.com/broken	A new tab opens to https://demoqa.com

ID-4	Broken link returns 500 status	<ol style="list-style-type: none">1. Click the “Click Here for Valid Link” link1. Navigate to https://demoqa.com/broken2. Click the “Click Here for Broken Link” link	A new page loads with HTTP status code 500
------	-----------------------------------	---	--

[Links: verify link navigation](#) (QD-31)

 **[QD-54] [Execute test cases](#)** Created: 08/Jun/25 Updated: 09/Jun/25

Status:	To Do
Project:	QA-Demo
Components:	None
Affects versions:	None
Fix versions:	None
Parent:	Links: verify link navigation

Type:	Subtask	Priority:	Medium
Reporter:	Pavel Adrian	Assignee:	Unassigned
Resolution:	Unresolved	Votes:	0
Labels:	None		
Remaining Estimate:	Not Specified		
Time Spent:	Not Specified		
Original estimate:	Not Specified		

Rank:	0 i000gv:
Sprint:	Card navigation 2

Description

Test Case ID Status

ID-1 **PASS**
ID-2 **PASS**
ID-3 **PASS**
ID-4 **PASS**

Links: verify link navigation (QD-31)

 **[QD-53] Define test cases** Created: 08/Jun/25 Updated: 08/Jun/25

Status:	To Do
Project:	QA-Demo
Components:	None
Affects versions:	None
Fix versions:	None
Parent:	Links: verify link navigation

Type:	Subtask	Priority:	Medium
Reporter:	Pavel Adrian	Assignee:	Unassigned
Resolution:	Unresolved	Votes:	0
Labels:	None		
Remaining Estimate:	Not Specified		
Time Spent:	Not Specified		
Original estimate:	Not Specified		

Rank:	0 i000gn:
Sprint:	Card navigation 2

Description

Test case ID	Scenario	Steps	Expected result
ID-1	Home link opens http://demoqa.com in new tab	<ol style="list-style-type: none">Navigate to https://demoqa.com/linksClick the “Home” link	A new tab opens to https://demoqa.com
ID-2	“Created” link returns 201 status	<ol style="list-style-type: none">Navigate to https://demoqa.com/linksClick the “Created” link	Status code 201 and status text “Created” appear
ID-3	“Not Found” link returns 404 status	<ol style="list-style-type: none">Navigate to https://demoqa.com/linksClick the “Not Found” link	Status code 404 and status text “Not Found” appear
ID-4	“Unauthorized” link returns 401 status	<ol style="list-style-type: none">Navigate to https://demoqa.com/links	Status code 401 and status text “Unauthorized” appear

2. Click the “Unauthorized”
link

Buttons: verify click, double-click and right-click actions (QD-30)

 **[QD-52] Execute test cases** Created: 08/Jun/25 Updated: 09/Jun/25

Status:	To Do
Project:	QA-Demo
Components:	None
Affects versions:	None
Fix versions:	None
Parent:	Buttons: verify click, double-click and right-click actions

Type:	Subtask	Priority:	Medium
Reporter:	Pavel Adrian	Assignee:	Unassigned
Resolution:	Unresolved	Votes:	0
Labels:	None		
Remaining Estimate:	Not Specified		
Time Spent:	Not Specified		
Original estimate:	Not Specified		

Rank:	0 i000gf:
Sprint:	Card navigation 2

Description	
Test Case ID Status	
ID-1	PASS
ID-2	PASS
ID-3	PASS



Buttons: verify click, double-click and right-click actions (QD-30)

 **[QD-51] Define test cases** Created: 08/Jun/25 Updated: 08/Jun/25

Status:	To Do
Project:	QA-Demo
Components:	None
Affects versions:	None
Fix versions:	None
Parent:	Buttons: verify click, double-click and right-click actions

Type:	Subtask	Priority:	Medium
Reporter:	Pavel Adrian	Assignee:	Unassigned
Resolution:	Unresolved	Votes:	0
Labels:	None		
Remaining Estimate:	Not Specified		
Time Spent:	Not Specified		
Original estimate:	Not Specified		

Rank:	0 i000g7:
Sprint:	Card navigation 2

Description

Test case ID	Scenario	Steps	Expected result
ID-1	Double-click “Double Click Me” button	1. Navigate to https://demoqa.com/buttons 2. Double click the “Double Click Me” button	Message “You have done a double click” appears
ID-2	Right-click “Right Click Me” button	1. Navigate to https://demoqa.com/buttons 2. Right-click the “Right Click Me” button	Message “You have done a right click” appears
ID-3	Single click “Click Me” button	1. Navigate to https://demoqa.com/buttons 2. Click the “Click Me” button	Message “You have done a dynamic click” appears



[Web Tables: manage table entries \(add/edit/delete\)](#) (QD-29)

 **[QD-50] [Execute test cases](#)** Created: 08/Jun/25 Updated: 09/Jun/25

Status:	To Do
Project:	QA-Demo
Components:	None
Affects versions:	None
Fix versions:	None
Parent:	Web Tables: manage table entries (add/edit/delete)

Type:	Subtask	Priority:	Medium
Reporter:	Pavel Adrian	Assignee:	Unassigned
Resolution:	Unresolved	Votes:	0
Labels:	None		
Remaining Estimate:	Not Specified		
Time Spent:	Not Specified		
Original estimate:	Not Specified		

Rank:	0 i000fz:
Sprint:	Card navigation 2

Description

Test Case ID Status	
ID-1	PASS
ID-2	PASS
ID-3	PASS

[Web Tables: manage table entries \(add/edit/delete\)](#) (QD-29)

 **[QD-49] Define test cases** Created: 08/Jun/25 Updated: 08/Jun/25

Status:	To Do
Project:	QA-Demo
Components:	None
Affects versions:	None
Fix versions:	None
Parent:	Web Tables: manage table entries (add/edit/delete)

Type:	Subtask	Priority:	Medium
Reporter:	Pavel Adrian	Assignee:	Unassigned
Resolution:	Unresolved	Votes:	0
Labels:	None		
Remaining Estimate:	Not Specified		
Time Spent:	Not Specified		
Original estimate:	Not Specified		

Rank:	0 i000fr:
Sprint:	Card navigation 2

Description

Test case ID	Scenario	Steps	Expected result
ID-1	Add a new record	<ol style="list-style-type: none">1. Navigate to https://demoqa.com/webtables Click the “Add” button2. Enter First Name = “Pavel”, Last Name = “Adrian”3. Enter Email = “paveladrian011@gmail.com”, Age = “24”, Salary = “4000”, Department = “Tester”4. Click “Submit”	A new row appears displaying “Pavel Adrian paveladrian011@gmail.com 24 4000 Tester”
ID-2	Edit the existing record	<ol style="list-style-type: none">1. Ensure a row exists with First Name “Pavel” and Last Name “Adrian”2. Click the “Edit” icon for that row3. Change Salary to “4500”	The “Pavel Adrian” row now shows Salary = “4500”

Delete ID-3 the record	<div>4. Click “Submit”</div> <div><div>1. Ensure a row exists with Email“paveladrian011@gmail.com”</div><div>2. Click the “Delete” icon for that row</div></div> <div>That row is removed from the table</div>
------------------------------	--

Radio Button: choose a single option (QD-28)

 **[QD-48] Execute test cases** Created: 08/Jun/25 Updated: 09/Jun/25

Status:	To Do
Project:	QA-Demo
Components:	None
Affects versions:	None
Fix versions:	None
Parent:	Radio Button: choose a single option

Type:	Subtask	Priority:	Medium
Reporter:	Pavel Adrian	Assignee:	Unassigned
Resolution:	Unresolved	Votes:	0
Labels:	None		
Remaining Estimate:	Not Specified		
Time Spent:	Not Specified		
Original estimate:	Not Specified		

Rank:	0 i000fj:
Sprint:	Card navigation 2

Description

Test Case ID Status	
ID-1	PASS
ID-2	PASS
ID-3	PASS

Radio Button: choose a single option (QD-28)

 **[QD-47] Define test cases** Created: 08/Jun/25 Updated: 08/Jun/25

Status:	To Do
Project:	QA-Demo
Components:	None
Affects versions:	None
Fix versions:	None
Parent:	Radio Button: choose a single option

Type:	Subtask	Priority:	Medium
Reporter:	Pavel Adrian	Assignee:	Unassigned
Resolution:	Unresolved	Votes:	0
Labels:	None		
Remaining Estimate:	Not Specified		
Time Spent:	Not Specified		
Original estimate:	Not Specified		

Rank:	0 i000fb:
Sprint:	Card navigation 2

Description

Test case ID	Scenario	Steps	Expected result
ID-1	Select "Yes"	1. Navigate to https://demoqa.com/radio-button 2. Click "Yes"	"Yes" is selected and message "You have selected Yes" appears.
ID-2	Select "Impressive"	1. Navigate to https://demoqa.com/radio-button 2. Click "Impressive"	"Impressive" is selected and message "You have selected Impressive" appears
ID-3	Attempt to select disabled "No"	1. Navigate to https://demoqa.com/radio-button	"No" remains unselected and no selection message appears.

2. Click “No”

[Check Box: select and deselect options](#) (QD-27)

 **[QD-46] [Execute test cases](#)** Created: 08/Jun/25 Updated: 09/Jun/25

Status:	To Do
Project:	QA-Demo
Components:	None
Affects versions:	None
Fix versions:	None
Parent:	Check Box: select and deselect options

Type:	Subtask	Priority:	Medium
Reporter:	Pavel Adrian	Assignee:	Unassigned
Resolution:	Unresolved	Votes:	0
Labels:	None		
Remaining Estimate:	Not Specified		
Time Spent:	Not Specified		
Original estimate:	Not Specified		

Rank:	0 i000f3:
Sprint:	Card navigation 2

Description

Test Case ID Status	
ID-1	PASS
ID-2	PASS

Check Box: select and deselect options (QD-27)

 [QD-45] Define test cases Created: 08/Jun/25 Updated: 08/Jun/25

Status:	To Do
Project:	QA-Demo
Components:	None
Affects versions:	None
Fix versions:	None
Parent:	Check Box: select and deselect options

Type:	Subtask	Priority:	Medium
Reporter:	Pavel Adrian	Assignee:	Unassigned
Resolution:	Unresolved	Votes:	0
Labels:	None		
Remaining Estimate:	Not Specified		
Time Spent:	Not Specified		
Original estimate:	Not Specified		

Rank:	0 i000ev:
Sprint:	Card navigation 2

Description

Test case ID	Scenario	Steps	Expected result
ID-1	Select multiple checkboxes	<ol style="list-style-type: none">1. Open browser2. Navigate to https://demoqa.com/checkbox3. Expand “Home”4. Expand “Desktop”5. Check “Notes” and “Commands”6. Expand “Documents” > “WorkSpace” and check “React”7. Expand “Documents” > “Office” and check “Public”8. Expand “Downloads” and check “Word File.doc”	Summary line reads: “You have selected :desktop notes commands react public wordFile”

ID-2	Deselect a previously checked item	<ol style="list-style-type: none"> 1. Ensure “Notes”, “React” and “Public” are already checked 2. Uncheck “React” 	React is no longer checked and summary line no longer includes “react”
------	------------------------------------	---	--

Text Box: validate user input (QD-26)



[QD-44] Define test cases Created: 08/Jun/25 Updated: 09/Jun/25

Status:	To Do
Project:	QA-Demo
Components:	None
Affects versions:	None
Fix versions:	None
Parent:	Text Box: validate user input

Type:	Subtask	Priority:	Medium
Reporter:	Pavel Adrian	Assignee:	Pavel Adrian
Resolution:	Unresolved	Votes:	0
Labels:	None		
Remaining Estimate:	Not Specified		
Time Spent:	Not Specified		
Original estimate:	Not Specified		

Rank:	0 i000en:
Sprint:	Card navigation 2

Description

Test case ID	Scenario	Steps	Expected result
ID-1	Main page loads	<ol style="list-style-type: none">1. Open browser2. Navigate to https://demoqa.com/text-box	Text Box form (Full Name, Email, Submit) displayed
ID-2	Submit valid information	<ol style="list-style-type: none">1. Enter Full Name = "Pavel Adrian"2. Enter Email = "paveladrian011@gmail.com"3. Click "Submit"	A success message appears containing "Pavel Adrian" and "paveladrian011@gmail.com"
ID-3	Submit invalid email	<ol style="list-style-type: none">1. Enter Full Name = "Pavel Adrian"2. Enter Email = "paveladrian011@gamil.com"	An error message appears saying: "Please enter a valid email."

3. Click “Submit”

Module "Book Store Application" (QD-25)

 [QD-42] [Profile: view, add and clear my book collection](#) Created: 08/Jun/25 Updated: 09/Jun/25

Status:	To Do
Project:	QA-Demo
Components:	None
Affects versions:	None
Fix versions:	None
Parent:	Module "Book Store Application"

Type:	Story	Priority:	Medium
Reporter:	Pavel Adrian	Assignee:	Unassigned
Resolution:	Unresolved	Votes:	0
Labels:	None		
Σ Remaining Estimate:	Not Specified	Remaining Estimate:	Not Specified
Σ Time Spent:	Not Specified	Time Spent:	Not Specified
Σ Original Estimate:	Not Specified	Original estimate:	Not Specified

Issue links:	Blocks is blocked by QD-83 Profile page lacks any UI control to ... To Do				
Sub-tasks:	Key	Summary	Type	Status	Assignee
	QD-81	Define test cases	Subtask	To Do	
	QD-82	Execute test cases	Subtask	To Do	
Rank:	0 i000e7:				
Sprint:					

Description

As a user

I want to view my book collection on the Profile page and clear it

So that I can confirm my saved books are listed and I can delete them all at once

Acceptance Criteria

Scenario: View saved books in profile

Given I am logged in and on <https://demoqa.com/profile>

When I look at the “My Book” table

Then I see each book I added (e.g “Git Pocket Guide”) listed with Title, Author and Action columns

Scenario: Clear all books from my collection
Given that at least one book exists in my collection
When I click “Delete All Books”
And I accept the confirmation dialog
Then the table shows “No rows found”
And I see a success notification “All Books deleted”

Scenario: Add a book to my collection and view it on Profile
Given I am logged in and on <https://demoqa.com/profile>
When I click the “Go To Book Store” button
And I search for “Git Pocket Guide” in the Book Store
And I click on the book to add it to the profile table
And I click the “Profile” link
Then the “My Book” table lists a row with Title = “Git Pocket Guide”

Module "Interactions" (QD-24)

 **[QD-41] Selectable: single and multiple selection** Created: 08/Jun/25 Updated: 09/Jun/25 Resolved: 09/Jun/25

Status:	Done
Project:	QA-Demo
Components:	None
Affects versions:	None
Fix versions:	None
Parent:	Module "Interactions"

Type:	Story	Priority:	Medium
Reporter:	Pavel Adrian	Assignee:	Unassigned
Resolution:	Done	Votes:	0
Labels:	None		
Σ Remaining Estimate:	Not Specified	Remaining Estimate:	Not Specified
Σ Time Spent:	Not Specified	Time Spent:	Not Specified
Σ Original Estimate:	Not Specified	Original estimate:	Not Specified

Sub-tasks:	Key	Summary	Type	Status	Assignee
	QD-73	Define test cases	Subtask	To Do	
	QD-74	Execute test cases	Subtask	To Do	
Rank:	0 i000dz:				
Sprint:					

Description

As a user

I want to click items in a selectable list and in a selectable grid

So that I can choose one or more items and see which are active

Acceptance Criteria

Scenario: Select a single list item

Given I am on <https://demoqa.com/selectable>

When I click the list item “Cras justo odio”

Then only “Cras justo odio” has the “active” state

Scenario: Select multiple grid items

Given I am on <https://demoqa.com/selectable>

And I switch to the “Grid” tab

When I click “Two” and “Four”

Then both “Two” and “Four” have the “active” state simultaneously

Module "Interactions" (QD-24)

 [QD-40] [Sortable: reorder list and grid](#) Created: 08/Jun/25 Updated: 09/Jun/25 Resolved: 09/Jun/25

Status:	Done
Project:	QA-Demo
Components:	None
Affects versions:	None
Fix versions:	None
Parent:	Module "Interactions"

Type:	Story	Priority:	Medium
Reporter:	Pavel Adrian	Assignee:	Unassigned
Resolution:	Done	Votes:	0
Labels:	None		
Σ Remaining Estimate:	Not Specified	Remaining Estimate:	Not Specified
Σ Time Spent:	Not Specified	Time Spent:	Not Specified
Σ Original Estimate:	Not Specified	Original estimate:	Not Specified

Sub-tasks:	Key	Summary	Type	Status	Assignee
	QD-71	Define test cases	Subtask	To Do	
	QD-72	Execute test cases	Subtask	To Do	
Rank:	0 i000dr:				
Sprint:					

Description

As a user
I want to drag items within a list and within a grid
So that I can reorder elements and confirm the new order is applied

Acceptance Criteria

Scenario: Reorder list items
Given I am on <https://demoqa.com/sortable>
When I drag the first item "One" and drop it after the fourth item "Four"
Then the list order becomes "Two, Three, Four, One, Five"

Scenario: Reorder grid items
Given I am on <https://demoqa.com/sortable>
And I switch to the "Grid" tab

When I drag the top-left box “One” into the position currently occupied by “Six”
Then “One” appears in the “Six” position and “Six” shifts to “One” s original position

Module "Widgets" (QD-23)

 **[QD-39] Progress Bar: control and verify progress** Created: 08/Jun/25 Updated: 09/Jun/25 Resolved: 09/Jun/25

Status:	Done
Project:	QA-Demo
Components:	None
Affects versions:	None
Fix versions:	None
Parent:	Module "Widgets"

Type:	Story	Priority:	Medium
Reporter:	Pavel Adrian	Assignee:	Unassigned
Resolution:	Done	Votes:	0
Labels:	None		
Σ Remaining Estimate:	Not Specified	Remaining Estimate:	Not Specified
Σ Time Spent:	Not Specified	Time Spent:	Not Specified
Σ Original Estimate:	Not Specified	Original estimate:	Not Specified

Sub-tasks:	Key	Summary	Type	Status	Assignee
	QD-69	Define test cases	Subtask	To Do	
	QD-70	Execute test cases	Subtask	To Do	
Rank:	0 i000dj:				
Sprint:					

Description

As a user

I want to start, pause, and complete the progress bar

So that I can confirm it behaves correctly at each stage

Acceptance Criteria

Scenario: Start progress bar

Given I am on <https://demoqa.com/progress-bar>

When I click the “Start” button

Then the progress indicator begins increasing from 0%

Scenario: Pause progress bar

Given the progress bar is running

When I click the “Stop” button

Then the progress percentage remains constant for at least 3 seconds

Scenario: Complete progress bar

Given I have clicked “Start”

When I wait until the bar reaches 100%

Then the bar displays “100%” and the progress stops

Module "Widgets" (QD-23)

 **[QD-38] Auto Complete: suggest and select entries** Created: 08/Jun/25 Updated: 09/Jun/25 Resolved: 09/Jun/25

Status:	Done
Project:	QA-Demo
Components:	None
Affects versions:	None
Fix versions:	None
Parent:	Module "Widgets"

Type:	Story	Priority:	Medium
Reporter:	Pavel Adrian	Assignee:	Unassigned
Resolution:	Done	Votes:	0
Labels:	None		
Σ Remaining Estimate:	Not Specified	Remaining Estimate:	Not Specified
Σ Time Spent:	Not Specified	Time Spent:	Not Specified
Σ Original Estimate:	Not Specified	Original estimate:	Not Specified

Sub-tasks:	Key	Summary	Type	Status	Assignee
	QD-67	Define test cases	Subtask	To Do	
	QD-68	Execute test cases	Subtask	To Do	
Rank:	0 i000db:				
Sprint:					

Description

As an end-user

I want to type into the Auto Complete field and pick suggestions

So that I can quickly enter one or more valid values

Acceptance Criteria

Scenario: Single selection

Given I am on <https://demoqa.com/auto-complete>

When I type "Bl" into the input

Then I see suggestion options "Blue" and "Black"

When I click "Blue"

Then a tag "Blue" appears in the field

Scenario: Multiple selection

Given I have selected “Blue” already

When I type “Re” into the input

And I click “Red” in the suggestions

Then tags “Blue” and “Red” are both displayed

Module "Alerts, Frame & Windows" (QD-22)

 **[QD-37] Browser Windows: open new tabs and windows** Created: 08/Jun/25 Updated: 09/Jun/25 Resolved: 09/Jun/25

Status:	Done
Project:	QA-Demo
Components:	None
Affects versions:	None
Fix versions:	None
Parent:	Module "Alerts, Frame & Windows"

Type:	Story	Priority:	Medium
Reporter:	Pavel Adrian	Assignee:	Unassigned
Resolution:	Done	Votes:	0
Labels:	None		
Σ Remaining Estimate:	Not Specified	Remaining Estimate:	Not Specified
Σ Time Spent:	Not Specified	Time Spent:	Not Specified
Σ Original Estimate:	Not Specified	Original estimate:	Not Specified

Sub-tasks:	Key	Summary	Type	Status	Assignee
	QD-65	Define test cases	Subtask	To Do	
	QD-66	Execute test cases	Subtask	To Do	
Rank:	0 i000d3:				
Sprint:					

Description

As a user
I want to open both a new browser tab and a new browser window
So that I can verify each opens with the correct URL

Acceptance Criteria

Scenario: Open new tab
Given I am on <https://demoqa.com/browser-windows>
When I click the “New Tab” button
Then a new browser tab opens to URL <https://demoqa.com/sample>
And the original tab remains on “Browser Windows”

Scenario: Open new window
Given I am on <https://demoqa.com/browser-windows>

When I click the “New Window” button

Then a new browser window opens to URL <https://demoqa.com/sample>

And the original window remains on “Browser Windows”

Scenario: “New Window Message” button opens a message window with correct text

Given I am on <https://demoqa.com/browser-windows>

When I click the “New Window Message” button

Then a new browser window opens containing the message:

“Knowledge increases by sharing but not by saving.

Please share this website with your friends and in your organization.”

Module "Alerts, Frame & Windows" (QD-22)

 **[QD-36] Alerts: handle immediate and timer alerts** Created: 08/Jun/25 Updated: 09/Jun/25 Resolved: 09/Jun/25

Status:	Done
Project:	QA-Demo
Components:	None
Affects versions:	None
Fix versions:	None
Parent:	Module "Alerts, Frame & Windows"

Type:	Story	Priority:	Medium
Reporter:	Pavel Adrian	Assignee:	Unassigned
Resolution:	Done	Votes:	0
Labels:	None		
Σ Remaining Estimate:	Not Specified	Remaining Estimate:	Not Specified
Σ Time Spent:	Not Specified	Time Spent:	Not Specified
Σ Original Estimate:	Not Specified	Original estimate:	Not Specified

Sub-tasks:	Key	Summary	Type	Status	Assignee
	QD-63	Define test cases	Subtask	To Do	
	QD-64	Execute test cases	Subtask	To Do	
Rank:	0 i000cv:				
Sprint:					

Description

As a user

I want to trigger both immediate and delayed JavaScript alerts

So that I can verify the correct alert text appears in each case

Acceptance Criteria

Scenario: Immediate alert

Given I am on <https://demoqa.com/alerts>

When I click the “Click me” button under “Click Button to see alert”

Then a browser alert appears with text “You clicked a button”

And I accept the alert

Scenario: Timer alert

Given I am on <https://demoqa.com/alerts>

When I click the “Timer Alert” button

Then after 5 seconds an alert appears with text “This alert appeared after 5 seconds”

And I accept the alert

Module "Forms" (QD-21)

 **[QD-35] Practice Form: validate submission and field validation** Created:

08/Jun/25 Updated: 09/Jun/25

Status:	To Do
Project:	QA-Demo
Components:	None
Affects versions:	None
Fix versions:	None
Parent:	Module "Forms"

Type:	Story	Priority:	Medium
Reporter:	Pavel Adrian	Assignee:	Unassigned
Resolution:	Unresolved	Votes:	0
Labels:	None		
Σ Remaining Estimate:	Not Specified	Remaining Estimate:	Not Specified
Σ Time Spent:	Not Specified	Time Spent:	Not Specified
Σ Original Estimate:	Not Specified	Original estimate:	Not Specified

Issue links:	Blocks is blocked by QD-77 Practice Form accepts future date of ... To Do				
Sub-tasks:	Key	Summary	Type	Status	Assignee
	QD-61	Define test cases	Subtask	To Do	
	QD-62	Execute test cases	Subtask	To Do	
Rank:	0 i000cn:				
Sprint:					

Description

As a user

I want to fill out and submit the Student Registration Form with both valid and invalid data
So that I can verify successful submissions and proper validation error messages

Acceptance Criteria

Scenario: Successful form submission

Given I am on <https://demoqa.com/automation-practice-form>

When I enter all required fields with valid data

And I click "Submit"

Then I see a confirmation modal titled "Thanks for submitting the form"
And the modal displays all submitted values correctly

Scenario: Missing mandatory fields

Given I am on <https://demoqa.com/automation-practice-form>

When I leave First Name blank and fill all other fields validly

And I click "Submit"

Then the First Name field is highlighted with an error

And no confirmation modal appears

Scenario: Invalid email format

Given I am on <https://demoqa.com/automation-practice-form>

When I enter First Name = "Pavel", Last Name = "Adrian", Email = "email"

And I complete all other fields validly

And I click "Submit"

Then the Email field shows a validation error

And no confirmation modal appears

Scenario: Date of Birth set to today or a future date fails validation

Given I am on <https://demoqa.com/automation-practice-form>

When I set the Date of Birth to the current date or a future one

And I complete all other required fields with valid data

And I click "Submit"

Then the Date of Birth field shows a validation error

And no confirmation modal appears

Scenario: Mobile number too short

Given I am on <https://demoqa.com/automation-practice-form>

When I enter Mobile = "12345"

And I complete all other required fields with valid data

And I click "Submit"

Then the Mobile field shows a validation error "Invalid mobile number"

And no confirmation modal appears

Scenario: Mobile number contains non-numeric characters

Given I am on <https://demoqa.com/automation-practice-form>

When I enter Mobile = "07123ABCD9"

And I complete all other required fields with valid data

And I click "Submit"

Then the Mobile field shows a validation error "Only digits are allowed"

And no confirmation modal appears

Module "Elements" (QD-20)

[QD-34] Dynamic Properties: verify delayed appearance and style changes

Created: 08/Jun/25 Updated: 09/Jun/25 Resolved: 09/Jun/25

Status:	Done
Project:	QA-Demo
Components:	None
Affects versions:	None
Fix versions:	None
Parent:	Module "Elements"

Type:	Story	Priority:	Medium
Reporter:	Pavel Adrian	Assignee:	Pavel Adrian
Resolution:	Done	Votes:	0
Labels:	None		
Σ Remaining Estimate:	Not Specified	Remaining Estimate:	Not Specified
Σ Time Spent:	Not Specified	Time Spent:	Not Specified
Σ Original Estimate:	Not Specified	Original estimate:	Not Specified

Sub-tasks:	Key	Summary	Type	Status	Assignee
	QD-59	Define test cases	Subtask	To Do	
	QD-60	Execute test cases	Subtask	To Do	
Rank:	0 i000cf:				
Sprint:	Card navigation 2				

Description

As a user

I want to verify dynamic UI behaviors that occur after a delay

So that I can ensure timing-based and style-based changes work correctly

Acceptance Criteria

Scenario: “Will enable 5 seconds” button is disabled by default and becomes enabled after 5s

Given I am on <https://demoqa.com/dynamic-properties>

Then the “Will enable 5 seconds” button is disabled

When I wait for 5 seconds

Then the “Will enable 5 seconds” button is enabled

Scenario: “Visible After 5 Seconds” button appears after a delay

Given I am on <https://demoqa.com/dynamic-properties>

Then the “Visible After 5 Seconds” button is not visible

When I wait for 5 seconds

Then the “Visible After 5 Seconds” button becomes visible

Scenario: “Color Change” button changes color after a delay

Given I am on <https://demoqa.com/dynamic-properties>

When I capture the initial color of the “Color Change” button

And I wait for 5 seconds

Then the color of the “Color Change” button is different from the initial color

Module "Elements" (QD-20)

 **[QD-33] Upload and Download: validate file upload and download** Created:

08/Jun/25 Updated: 09/Jun/25 Resolved: 09/Jun/25

Status:	Done
Project:	QA-Demo
Components:	None
Affects versions:	None
Fix versions:	None
Parent:	Module "Elements"

Type:	Story	Priority:	Medium
Reporter:	Pavel Adrian	Assignee:	Pavel Adrian
Resolution:	Done	Votes:	0
Labels:	None		
Σ Remaining Estimate:	Not Specified	Remaining Estimate:	Not Specified
Σ Time Spent:	Not Specified	Time Spent:	Not Specified
Σ Original Estimate:	Not Specified	Original estimate:	Not Specified

Sub-tasks:	Key	Summary	Type	Status	Assignee
	QD-57	Define test cases	Subtask	To Do	
	QD-58	Execute test cases	Subtask	To Do	
Rank:	0 i000c7:				
Sprint:	Card navigation 2				

Description

As a user
I want to upload and download files
So that I can verify file operations on the Upload and Download page

Acceptance Criteria

Scenario: File download works
Given i am on <https://demoqa.com/upload-download>
When i click the "Download" button
Then a file named "sampleFile.jpeg" is downloaded to my default download folder

Scenario: File upload shows selected file name
Given I am on <https://demoqa.com/upload-download>

When i click “Choose File” and select “testImage.png”
Then I see “testImage.png” displayed in the upload section

Module "Elements" (QD-20)

 **[QD-32] Broken Links & Images: detect and report broken resources** Created:

08/Jun/25 Updated: 09/Jun/25 Resolved: 09/Jun/25

Status:	Done
Project:	QA-Demo
Components:	None
Affects versions:	None
Fix versions:	None
Parent:	Module "Elements"

Type:	Story	Priority:	Medium
Reporter:	Pavel Adrian	Assignee:	Pavel Adrian
Resolution:	Done	Votes:	0
Labels:	None		
Σ Remaining Estimate:	Not Specified	Remaining Estimate:	Not Specified
Σ Time Spent:	Not Specified	Time Spent:	Not Specified
Σ Original Estimate:	Not Specified	Original estimate:	Not Specified

Sub-tasks:	Key	Summary	Type	Status	Assignee
	QD-55	Define test cases	Subtask	To Do	
	QD-56	Execute test cases	Subtask	To Do	
Rank:	0 i000bz:				
Sprint:	Card navigation 2				

Description

As a user

I want to verify that valid images load, broken images show an error icon, valid links navigate correctly, and broken links return 404

So that I can detect and report any missing or broken resources

Acceptance Criteria

Scenario: Valid image displays correctly

Given I am on <https://demoqa.com/broken>

When I locate the "Valid image" element

Then the image is visible

Scenario: Broken image shows error icon

Given I am on <https://demoqa.com/broken>

When I locate the “Broken image” element
Then the image fails to load

Scenario: Valid link opens homepage in a new tab
Given I am on <https://demoqa.com/broken>
When I click the “Click Here for Valid Link” link
Then a new browser tab opens to <https://demoqa.com>

Scenario: Broken link returns 404 status
Given I am on <https://demoqa.com/broken>
When I click the “Click Here for Broken Link” link
Then I see a new page with a 500 status code

Module "Elements" (QD-20)

 [QD-31] [Links: verify link navigation](#) Created: 08/Jun/25 Updated: 09/Jun/25 Resolved: 09/Jun/25

Status:	Done
Project:	QA-Demo
Components:	None
Affects versions:	None
Fix versions:	None
Parent:	Module "Elements"

Type:	Story	Priority:	Medium
Reporter:	Pavel Adrian	Assignee:	Pavel Adrian
Resolution:	Done	Votes:	0
Labels:	None		
Σ Remaining Estimate:	Not Specified	Remaining Estimate:	Not Specified
Σ Time Spent:	Not Specified	Time Spent:	Not Specified
Σ Original Estimate:	Not Specified	Original estimate:	Not Specified

Sub-tasks:	Key	Summary	Type	Status	Assignee
	QD-53	Define test cases	Subtask	To Do	
	QD-54	Execute test cases	Subtask	To Do	
Rank:	0 i000br:				
Sprint:	Card navigation 2				

Description

As a user

I want to click on various links and see the correct navigation or API response

So that I can verify both link navigation and HTTP status codes

Acceptance Criteria

Scenario: Home link opens demoqa home in a new tab

Given I am on <https://demoqa.com/links>

When I click the “Home” link

Then a new browser tab opens to <https://demoqa.com>

Scenario: “Created” link returns 201 status

Given I am on <https://demoqa.com/links>

When I click the “Created” link

Then I see status code 201
And the status text reads “Created”

Scenario: “Not Found” link returns 404 status

Given I am on <https://demoqa.com/links>

When I click the “Not Found” link

Then I see status code 404

And the status text reads “Not Found”

Scenario: “Unauthorized” link returns 401 status

Given I am on <https://demoqa.com/links>

When I click the “Unauthorized” link

Then I see status code 401

And the status text reads “Unauthorized”

Module "Elements" (QD-20)

 [QD-30] [Buttons: verify click, double-click and right-click actions](#) Created:

08/Jun/25 Updated: 09/Jun/25 Resolved: 09/Jun/25

Status:	Done
Project:	QA-Demo
Components:	None
Affects versions:	None
Fix versions:	None
Parent:	Module "Elements"

Type:	Story	Priority:	Medium
Reporter:	Pavel Adrian	Assignee:	Pavel Adrian
Resolution:	Done	Votes:	0
Labels:	None		
Σ Remaining Estimate:	Not Specified	Remaining Estimate:	Not Specified
Σ Time Spent:	Not Specified	Time Spent:	Not Specified
Σ Original Estimate:	Not Specified	Original estimate:	Not Specified

Sub-tasks:	Key	Summary	Type	Status	Assignee
	QD-51	Define test cases	Subtask	To Do	
	QD-52	Execute test cases	Subtask	To Do	
Rank:	0 i000bj:				
Sprint:	Card navigation 2				

Description

As a user

I want to trigger single, double-click and right-click actions on buttons

So that I can verify each button responds with the correct feedback message

Acceptance Criteria

Scenario: Double-click the “Double Click Me” button

Given I am on <https://demoqa.com/buttons>

When I double-click the “Double Click Me” button

Then I see the message “You have done a double click”

Scenario: Right-click the “Right Click Me” button

Given I am on <https://demoqa.com/buttons>

When I right-click the “Right Click Me” button
Then I see the message “You have done a right click”

Scenario: Single (dynamic) click the “Click Me” button
Given I am on <https://demoqa.com/buttons>
When I click the “Click Me” button
Then I see the message “You have done a dynamic click”

Module "Elements" (QD-20)

 **[QD-29] Web Tables: manage table entries (add/edit/delete)** Created: 08/Jun/25 Updated: 09/Jun/25 Resolved: 09/Jun/25

Status:	Done
Project:	QA-Demo
Components:	None
Affects versions:	None
Fix versions:	None
Parent:	Module "Elements"

Type:	Story	Priority:	Medium
Reporter:	Pavel Adrian	Assignee:	Pavel Adrian
Resolution:	Done	Votes:	0
Labels:	None		
Σ Remaining Estimate:	Not Specified	Remaining Estimate:	Not Specified
Σ Time Spent:	Not Specified	Time Spent:	Not Specified
Σ Original Estimate:	Not Specified	Original estimate:	Not Specified

Sub-tasks:	Key	Summary	Type	Status	Assignee
	QD-49	Define test cases	Subtask	To Do	
	QD-50	Execute test cases	Subtask	To Do	
Rank:	0 i000bb:				
Sprint:	Card navigation 2				

Description

As a user

I want to add, search, edit and delete rows in the web table

So that I can manage my data entries on the Web Tables page

Acceptance Criteria

Scenario: Add a new record

Given I am on <https://demoqa.com/webtables>

When I click the “Add” button

And I fill in First Name = “Pavel”, Last Name = “Adrian”, Email =

“paveladrian011@gmail.com”, Age = “24”, Salary = “4000”, Department = “Tester

And I click “Submit”

Then a new row appears with those values in the table

Scenario: Edit the existing record

Given a record with First Name "Pavel" and Last Name "Adrian" exists

When I click the "Edit" button for that record

And I change Salary to "4500"

And I click "Submit"

Then the table shows Salary "4500" for the "Pavel Adrian" row

Scenario: Delete the record

Given a record with Email "paveladrian011@gmail.com" exists

When I click the "Delete" icon for that record

Then that row is removed from the table record

Module "Elements" (QD-20)

 **[QD-28] Radio Button: choose a single option** Created: 08/Jun/25 Updated: 09/Jun/25 Resolved: 09/Jun/25

Status:	Done
Project:	QA-Demo
Components:	None
Affects versions:	None
Fix versions:	None
Parent:	Module "Elements"

Type:	Story	Priority:	Medium
Reporter:	Pavel Adrian	Assignee:	Pavel Adrian
Resolution:	Done	Votes:	0
Labels:	None		
Σ Remaining Estimate:	Not Specified	Remaining Estimate:	Not Specified
Σ Time Spent:	Not Specified	Time Spent:	Not Specified
Σ Original Estimate:	Not Specified	Original estimate:	Not Specified

Sub-tasks:	Key	Summary	Type	Status	Assignee
	QD-47	Define test cases	Subtask	To Do	
	QD-48	Execute test cases	Subtask	To Do	
Rank:	0 i000b3:				
Sprint:	Card navigation 2				

Description

As a user

I want to select one of the radio buttons (“Yes”, “Impressive”, “No”)

So that I receive immediate feedback on which option I chose

Acceptance Criteria

Scenario: User selects “Yes”

Given I am on <https://demoqa.com/radio-button>

When I click the “Yes” radio button

Then the “Yes” button is selected

And I see the message “You have selected Yes”

Scenario: User selects “Impressive”

Given I am on <https://demoqa.com/radio-button>

When I click the “Impressive” radio button
Then the “Impressive” button is selected
And I see the message “You have selected Impressive”

Scenario: User attempts to select “No” (disabled)
Given I am on <https://demoqa.com/radio-button>
When I click the “No” radio button
Then the “No” button remains unselected
And no new selection message appears

Module "Elements" (QD-20)



[QD-27] Check Box: select and deselect options

Created: 08/Jun/25 Updated: 09/Jun/25 Resolved:

09/Jun/25

Status:	Done
Project:	QA-Demo
Components:	None
Affects versions:	None
Fix versions:	None
Parent:	Module "Elements"

Type:	Story	Priority:	Medium
Reporter:	Pavel Adrian	Assignee:	Pavel Adrian
Resolution:	Done	Votes:	0
Labels:	None		
Σ Remaining Estimate:	Not Specified	Remaining Estimate:	Not Specified
Σ Time Spent:	Not Specified	Time Spent:	Not Specified
Σ Original Estimate:	Not Specified	Original estimate:	Not Specified

Sub-tasks:	Key	Summary	Type	Status	Assignee
	QD-45	Define test cases	Subtask	To Do	
	QD-46	Execute test cases	Subtask	To Do	
Rank:	0 i000av:				
Sprint:	Card navigation 2				

Description

As a user

I want to expand folders and check/uncheck nested items

So that I can select multiple options and see a summary of my selections

Acceptance Criteria

Scenario: User expands Home folder and selects multiple nested checkboxes

Given I am on <https://demoqa.com/checkbox>

When I expand "Home"

And I expand "Desktop"

And I check "Notes" and "Commands"

And I expand "Documents" > "WorkSpace" and check "React"

And I expand "Documents" > "Office" and check "Public"

And I expand "Downloads" and check "Word File.doc"

Then the summary line says:

You have selected :desktop notes commands react public wordFile

Scenario: User deselects a previously checked item

Given the items “Notes”, “React” and “Public” are already checked

When I uncheck “React”

Then “React” is not checked

And the summary line no longer includes “react”

Module "Elements" (QD-20)

 **[QD-26] Text Box: validate user input** Created: 08/Jun/25 Updated: 09/Jun/25

Status:	To Do
Project:	QA-Demo
Components:	None
Affects versions:	None
Fix versions:	None
Parent:	Module "Elements"

Type:	Story	Priority:	Medium
Reporter:	Pavel Adrian	Assignee:	Pavel Adrian
Resolution:	Unresolved	Votes:	0
Labels:	None		
Σ Remaining Estimate:	Not Specified	Remaining Estimate:	Not Specified
Σ Time Spent:	Not Specified	Time Spent:	Not Specified
Σ Original Estimate:	Not Specified	Original estimate:	Not Specified

Issue links:	Blocks is blocked by QD-76 Invalid email format does not trigger... To Do				
Sub-tasks:	Key	Summary	Type	Status	Assignee
	QD-44	Define test cases	Subtask	To Do	Pavel Adrian
	QD-75	Execute test cases	Subtask	To Do	
Rank:	0 i000an:				
Sprint:	Card navigation 2				

Description

As a user

I want to enter valid and invalid data into the Text Box form

So that I can verify the application shows correct validation messages

Acceptance Criteria:

Scenario: User submits valid information

Given I am on <https://demoqa.com/text-box>

When I enter “Pavel Adrian“ into the Full Name and “paveladrian011@gmail.com“ into Email
And i click on the button“Submit“

Then I see a success message containing “Pavel Adrian“ and “[paveladrian011@gmail.com](#)“

Scenario: User submits invalid email

Given I am on <https://demoqa.com/text-box>

When I enter "Pavel Adrian" into the Full Name and "paveladrian011@gamil.com" into Email

And i click on the button "Submit"

Then I see an error message "Please enter a valid email."

[QD-25] [Module "Book Store Application"](#) Created: 08/Jun/25 Updated: 08/Jun/25

Status:	To Do		
Project:	QA-Demo		
Components:	None		
Affects versions:	None		
Fix versions:	None		
Type:	Epic	Priority:	Medium
Reporter:	Pavel Adrian	Assignee:	Unassigned
Resolution:	Unresolved	Votes:	0
Labels:	None		
Remaining Estimate:	Not Specified		
Time Spent:	Not Specified		
Original estimate:	Not Specified		
Rank:	0 i000af:		

[QD-24] Module "Interactions" Created: 08/Jun/25 Updated: 08/Jun/25

Status:	To Do		
Project:	QA-Demo		
Components:	None		
Affects versions:	None		
Fix versions:	None		
Type:	Epic	Priority:	Medium
Reporter:	Pavel Adrian	Assignee:	Unassigned
Resolution:	Unresolved	Votes:	0
Labels:	None		
Remaining Estimate:	Not Specified		
Time Spent:	Not Specified		
Original estimate:	Not Specified		
Rank:	0 i000a7:		

[QD-23] [Module "Widgets"](#) Created: 08/Jun/25 Updated: 08/Jun/25

Status:	To Do		
Project:	QA-Demo		
Components:	None		
Affects versions:	None		
Fix versions:	None		
Type:	Epic	Priority:	Medium
Reporter:	Pavel Adrian	Assignee:	Unassigned
Resolution:	Unresolved	Votes:	0
Labels:	None		
Remaining Estimate:	Not Specified		
Time Spent:	Not Specified		
Original estimate:	Not Specified		
Rank:	0 i0009z:		

[QD-22] Module "Alerts, Frame & Windows"

Created: 08/Jun/25 Updated: 08/Jun/25

Status:	To Do		
Project:	QA-Demo		
Components:	None		
Affects versions:	None		
Fix versions:	None		
Type:	Epic	Priority:	Medium
Reporter:	Pavel Adrian	Assignee:	Unassigned
Resolution:	Unresolved	Votes:	0
Labels:	None		
Remaining Estimate:	Not Specified		
Time Spent:	Not Specified		
Original estimate:	Not Specified		
Rank:	0 i0009r:		

[QD-21] [Module "Forms"](#) Created: 08/Jun/25 Updated: 08/Jun/25

Status:	To Do
Project:	QA-Demo
Components:	None
Affects versions:	None
Fix versions:	None

Type:	Epic	Priority:	Medium
Reporter:	Pavel Adrian	Assignee:	Unassigned
Resolution:	Unresolved	Votes:	0
Labels:	None		
Remaining Estimate:	Not Specified		
Time Spent:	Not Specified		
Original estimate:	Not Specified		

Rank:	0 i0009j:
--------------	-----------

[QD-20] [Module "Elements"](#) Created: 08/Jun/25 Updated: 08/Jun/25

Status:	To Do		
Project:	QA-Demo		
Components:	None		
Affects versions:	None		
Fix versions:	None		
Type:	Epic	Priority:	Medium
Reporter:	Pavel Adrian	Assignee:	Unassigned
Resolution:	Unresolved	Votes:	0
Labels:	None		
Remaining Estimate:	Not Specified		
Time Spent:	Not Specified		
Original estimate:	Not Specified		
Rank:	0 i0009b:		

[Click on Book Store Application Card](#) (QD-7)

 **[QD-19] [Execute test cases](#)** Created: 08/Jun/25 Updated: 08/Jun/25 Resolved: 08/Jun/25

Status:	Done
Project:	QA-Demo
Components:	None
Affects versions:	None
Fix versions:	None
Parent:	Click on Book Store Application Card


Type:	Subtask	Priority:	Medium
Reporter:	Pavel Adrian	Assignee:	Pavel Adrian
Resolution:	Done	Votes:	0
Labels:	None		
Remaining Estimate:	Not Specified		
Time Spent:	Not Specified		
Original estimate:	Not Specified		

Rank:	0 i00093:
Sprint:	Card navigation

Description

Test case ID	Test Result
ID-1	PASS
ID-2	PASS

[Click on Book Store Application Card](#) (QD-7)

 **[QD-18] Define test cases** Created: 08/Jun/25 Updated: 08/Jun/25 Resolved: 08/Jun/25

Status:	Done
Project:	QA-Demo
Components:	None
Affects versions:	None
Fix versions:	None
Parent:	Click on Book Store Application Card

Type:	Subtask	Priority:	Medium
Reporter:	Pavel Adrian	Assignee:	Pavel Adrian
Resolution:	Done	Votes:	0
Labels:	None		
Remaining Estimate:	Not Specified		
Time Spent:	Not Specified		
Original estimate:	Not Specified		

Rank:	0 i0008v:
Sprint:	Card navigation

Description

Test case ID	Scenario	Steps	Expected result
ID-1	Main page loads	1. Open browser 2. Navigate to https://demoqa.com/	Main page is displayed with all cards visible
ID-2	URL redirection works	1. Click on the “Book Store Application” card 2. Wait for navigation	Browser URL is now: https://demoqa.com/books

[Click on Interactions card](#) (QD-6)

 **[QD-17] [Execute test cases](#)** Created: 08/Jun/25 Updated: 08/Jun/25 Resolved: 08/Jun/25


Status:	Done
Project:	QA-Demo
Components:	None
Affects versions:	None
Fix versions:	None
Parent:	Click on Interactions card

Type:	Subtask	Priority:	Medium
Reporter:	Pavel Adrian	Assignee:	Pavel Adrian
Resolution:	Done	Votes:	0
Labels:	None		
Remaining Estimate:	Not Specified		
Time Spent:	Not Specified		
Original estimate:	Not Specified		

Rank:	0 i0008n:
Sprint:	Card navigation

Description	
Test case ID	Test Result
ID-1	PASS
ID-2	PASS

[Click on Interactions card](#) (QD-6)

 **[QD-16] Define test cases** Created: 08/Jun/25 Updated: 08/Jun/25 Resolved: 08/Jun/25

Status:	Done
Project:	QA-Demo
Components:	None
Affects versions:	None
Fix versions:	None
Parent:	Click on Interactions card

Type:	Subtask	Priority:	Medium
Reporter:	Pavel Adrian	Assignee:	Pavel Adrian
Resolution:	Done	Votes:	0
Labels:	None		
Remaining Estimate:	Not Specified		
Time Spent:	Not Specified		
Original estimate:	Not Specified		

Rank:	0 i0008f:
Sprint:	Card navigation

Description

Test case ID	Scenario	Steps	Expected result
ID-1	Main page loads	1. Open browser 2. Navigate to https://demoqa.com/	Main page is displayed with all cards visible
ID-2	URL redirection works	1. Click on the “Interactions” card 2. Wait for navigation to complete	Browser URL is now: https://demoqa.com/interaction

[Click on Widgets card](#) (QD-5)

 **[QD-15] [Execute test cases](#)** Created: 08/Jun/25 Updated: 08/Jun/25 Resolved: 08/Jun/25

Status:	Done
Project:	QA-Demo
Components:	None
Affects versions:	None
Fix versions:	None
Parent:	Click on Widgets card

Type:	Subtask	Priority:	Medium
Reporter:	Pavel Adrian	Assignee:	Pavel Adrian
Resolution:	Done	Votes:	0
Labels:	None		
Remaining Estimate:	Not Specified		
Time Spent:	Not Specified		
Original estimate:	Not Specified		

Rank:	0 i00087:
Sprint:	Card navigation

Description	
Test case ID	Test Result
ID-1	PASS
ID-2	PASS

[Click on Widgets card](#) (QD-5)



[QD-14] [Define test cases](#) Created: 08/Jun/25 Updated: 08/Jun/25 Resolved: 08/Jun/25

Status:	Done
Project:	QA-Demo
Components:	None
Affects versions:	None
Fix versions:	None
Parent:	Click on Widgets card

Type:	Subtask	Priority:	Medium
Reporter:	Pavel Adrian	Assignee:	Pavel Adrian
Resolution:	Done	Votes:	0
Labels:	None		
Remaining Estimate:	Not Specified		
Time Spent:	Not Specified		
Original estimate:	Not Specified		

Rank:	0 i0007z:
Sprint:	Card navigation

[Click on Alerts, Frame & Windows card](#) (QD-4)

 **[QD-13] [Execute test cases](#)** Created: 08/Jun/25 Updated: 08/Jun/25 Resolved: 08/Jun/25

Status:	Done
Project:	QA-Demo
Components:	None
Affects versions:	None
Fix versions:	None
Parent:	Click on Alerts, Frame & Windows card

Type:	Subtask	Priority:	Medium
Reporter:	Pavel Adrian	Assignee:	Unassigned
Resolution:	Done	Votes:	0
Labels:	None		
Remaining Estimate:	Not Specified		
Time Spent:	Not Specified		
Original estimate:	Not Specified		

Rank:	0 i0007r:
Sprint:	Card navigation

Description	
Test case ID	Test Result
ID-1	PASS
ID-2	PASS

[Click on Alerts, Frame & Windows card](#) (QD-4)

 **[QD-12] Define test cases** Created: 08/Jun/25 Updated: 08/Jun/25 Resolved: 08/Jun/25

Status:	Done
Project:	QA-Demo
Components:	None
Affects versions:	None
Fix versions:	None
Parent:	Click on Alerts, Frame & Windows card

Type:	Subtask	Priority:	Medium
Reporter:	Pavel Adrian	Assignee:	Unassigned
Resolution:	Done	Votes:	0
Labels:	None		
Remaining Estimate:	Not Specified		
Time Spent:	Not Specified		
Original estimate:	Not Specified		

Rank:	0 i0007j:
Sprint:	Card navigation

Description

Test case ID	Scenario	Steps	Expected result
ID-1	Main page loads	1. Open browser 2. Navigate to https://demoqa.com/	Main page is displayed with all cards visible
ID-2	URL redirection works	1. Click on the “Alerts, Frame & Windows” card 2. Wait for navigation	Browser URL is now https://demoqa.com/alertsWindows

[Click on Forms card](#) (QD-3)

 **[QD-11] [Execute test cases](#)** Created: 08/Jun/25 Updated: 08/Jun/25 Resolved: 08/Jun/25

Status:	Done
Project:	QA-Demo
Components:	None
Affects versions:	None
Fix versions:	None
Parent:	Click on Forms card

Type:	Subtask	Priority:	Medium
Reporter:	Pavel Adrian	Assignee:	Pavel Adrian
Resolution:	Done	Votes:	0
Labels:	None		
Remaining Estimate:	Not Specified		
Time Spent:	Not Specified		
Original estimate:	Not Specified		

Rank:	0 i0007b:
Sprint:	Card navigation

Description	
Test case ID	Test Result
ID-1	PASS
ID-2	PASS

[Click on Forms card](#) (QD-3)

 **[QD-10] Define test cases** Created: 08/Jun/25 Updated: 08/Jun/25 Resolved: 08/Jun/25

Status:	Done
Project:	QA-Demo
Components:	None
Affects versions:	None
Fix versions:	None
Parent:	Click on Forms card

Type:	Subtask	Priority:	Medium
Reporter:	Pavel Adrian	Assignee:	Pavel Adrian
Resolution:	Done	Votes:	0
Labels:	None		
Remaining Estimate:	Not Specified		
Time Spent:	Not Specified		
Original estimate:	Not Specified		

Rank:	0 i00073:
Sprint:	Card navigation

Description

Test case ID	Scenario	Steps	Expected result
ID	Main page loads	1. Open browser 2. Navigate to https://demoqa.com/	Main page is displayed with all cards visible
ID- 2	URL redirection works	1. Click on the “Forms” card. 2. Wait for navigation	Browser URL is now https://demoqa.com/forms

[Click on Elements card](#) (QD-2)

 **[QD-9] [Execute test cases](#)** Created: 08/Jun/25 Updated: 08/Jun/25 Resolved: 08/Jun/25

Status:	Done
Project:	QA-Demo
Components:	None
Affects versions:	None
Fix versions:	None
Parent:	Click on Elements card

Type:	Subtask	Priority:	Medium
Reporter:	Pavel Adrian	Assignee:	Pavel Adrian
Resolution:	Done	Votes:	0
Labels:	None		
Remaining Estimate:	Not Specified		
Time Spent:	Not Specified		
Original estimate:	Not Specified		

Rank:	0 i0006v:
Sprint:	Card navigation


Comments

Comment by [Pavel Adrian](#) [08/Jun/25]

TC-ID Status

TC-1	PASS
TC-2	PASS

[Click on Elements card](#) (QD-2)

 **[QD-8] Define test cases** Created: 08/Jun/25 Updated: 08/Jun/25 Resolved: 08/Jun/25

Status:	Done
Project:	QA-Demo
Components:	None
Affects versions:	None
Fix versions:	None
Parent:	Click on Elements card

Type:	Subtask	Priority:	Medium
Reporter:	Pavel Adrian	Assignee:	Pavel Adrian
Resolution:	Done	Votes:	0
Labels:	None		
Remaining Estimate:	Not Specified		
Time Spent:	Not Specified		
Original estimate:	Not Specified		

Rank:	0 i0006n:
Sprint:	Card navigation

Description

TC-ID	Scenario	Steps	Expected Result
TC-1	Main page loads	1. Open browser 2. Go to https://demoqa.com	Main page is displayed with all cards visible
TC-2	URL redirection works	1. Click on the “Elements” card 2. Wait for navigation	Browser URL changes to https://demoqa.com/elements

[Navigate via "Cards"](#) (QD-1)

 **[QD-7] [Click on Book Store Application Card](#)** Created: 08/Jun/25 Updated: 08/Jun/25 Resolved: 08/Jun/25

Status:	Done
Project:	QA-Demo
Components:	None
Affects versions:	None
Fix versions:	None
Parent:	Navigate via "Cards"

Type:	Story	Priority:	Medium
Reporter:	Pavel Adrian	Assignee:	Unassigned
Resolution:	Done	Votes:	0
Labels:	None		
Σ Remaining Estimate:	Not Specified	Remaining Estimate:	Not Specified
Σ Time Spent:	Not Specified	Time Spent:	Not Specified
Σ Original Estimate:	Not Specified	Original estimate:	Not Specified

Sub-tasks:	Key	Summary	Type	Status	Assignee
	QD-18	Define test cases	Subtask	Done	Pavel Adrian
	QD-19	Execute test cases	Subtask	Done	Pavel Adrian
Rank:	0 i0006f:				
Sprint:	Card navigation				

Description

As a user
I want to click on the “Book Store Application” card
So that I’m taken to the “books” page

Scenario:

Given that I am on the main page

When I click on the “ Book Store Application“ card

Then the browser navigates to <https://demoqa.com/books>

[Navigate via "Cards"](#) (QD-1)



[QD-6] [Click on Interactions card](#)

Created: 08/Jun/25 Updated: 08/Jun/25 Resolved: 08/Jun/25

Status:	Done
Project:	QA-Demo
Components:	None
Affects versions:	None
Fix versions:	None
Parent:	Navigate via "Cards"

Type:	Story	Priority:	Medium
Reporter:	Pavel Adrian	Assignee:	Unassigned
Resolution:	Done	Votes:	0
Labels:	None		
Σ Remaining Estimate:	Not Specified	Remaining Estimate:	Not Specified
Σ Time Spent:	Not Specified	Time Spent:	Not Specified
Σ Original Estimate:	Not Specified	Original estimate:	Not Specified

Sub-tasks:	Key	Summary	Type	Status	Assignee
	QD-16	Define test cases	Subtask	Done	Pavel Adrian
	QD-17	Execute test cases	Subtask	Done	Pavel Adrian
Rank:	0 i00067:				
Sprint:	Card navigation				

Description

As a user
I want to click on the “Interaction“ card
So that I’m taken to the “interaction” page

Scenario:

Given that I am on the main page

When I click on the “ Interaction “ card

Then the browser navigates to <https://demoqa.com/interaction>

[Navigate via "Cards"](#) (QD-1)

 **[QD-5] [Click on Widgets card](#)** Created: 08/Jun/25 Updated: 08/Jun/25 Resolved: 08/Jun/25

Status:	Done
Project:	QA-Demo
Components:	None
Affects versions:	None
Fix versions:	None
Parent:	Navigate via "Cards"

Type:	Story	Priority:	Medium
Reporter:	Pavel Adrian	Assignee:	Unassigned
Resolution:	Done	Votes:	0
Labels:	None		
Σ Remaining Estimate:	Not Specified	Remaining Estimate:	Not Specified
Σ Time Spent:	Not Specified	Time Spent:	Not Specified
Σ Original Estimate:	Not Specified	Original estimate:	Not Specified

Sub-tasks:	Key	Summary	Type	Status	Assignee
	QD-14	Define test cases	Subtask	Done	Pavel Adrian
	QD-15	Execute test cases	Subtask	Done	Pavel Adrian
Rank:	0 i0005z:				
Sprint:	Card navigation				

Description

As a user
I want to click on the “Widgets” card
So that I’m taken to the “widgets” page

Scenario:

Given that I am on the main page

When I click on the “ Widgets“ card

Then the browser navigates to <https://demoqa.com/widgets>

[Navigate via "Cards"](#) (QD-1)

 **[QD-4] [Click on Alerts, Frame & Windows card](#)** Created: 08/Jun/25 Updated: 08/Jun/25 Resolved: 08/Jun/25

Status:	Done
Project:	QA-Demo
Components:	None
Affects versions:	None
Fix versions:	None
Parent:	Navigate via "Cards"

Type:	Story	Priority:	Medium
Reporter:	Pavel Adrian	Assignee:	Unassigned
Resolution:	Done	Votes:	0
Labels:	None		
Σ Remaining Estimate:	Not Specified	Remaining Estimate:	Not Specified
Σ Time Spent:	Not Specified	Time Spent:	Not Specified
Σ Original Estimate:	Not Specified	Original estimate:	Not Specified

Sub-tasks:	Key	Summary	Type	Status	Assignee
	QD-12	Define test cases	Subtask	Done	
	QD-13	Execute test cases	Subtask	Done	
Rank:	0 i0005r:				
Sprint:	Card navigation				

Description

As a user
I want to click on the “Alerts, Frame & Windows” card
So that I’m taken to the “alertsWindows” page

Scenario:

Given that I am on the main page

When I click on the “ Alerts, Frame & Windows“ card

Then the browser navigates to <https://demoqa.com/alertsWindows>

[Navigate via "Cards"](#) (QD-1)

 **[QD-3] [Click on Forms card](#)** Created: 08/Jun/25 Updated: 08/Jun/25 Resolved: 08/Jun/25

Status:	Done
Project:	QA-Demo
Components:	None
Affects versions:	None
Fix versions:	None
Parent:	Navigate via "Cards"

Type:	Story	Priority:	Medium
Reporter:	Pavel Adrian	Assignee:	Unassigned
Resolution:	Done	Votes:	0
Labels:	None		
Σ Remaining Estimate:	Not Specified	Remaining Estimate:	Not Specified
Σ Time Spent:	Not Specified	Time Spent:	Not Specified
Σ Original Estimate:	Not Specified	Original estimate:	Not Specified

Sub-tasks:	Key	Summary	Type	Status	Assignee
	QD-10	Define test cases	Subtask	Done	Pavel Adrian
	QD-11	Execute test cases	Subtask	Done	Pavel Adrian
Rank:	0 i0005j:				
Sprint:	Card navigation				

Description

As a user
I want to click on the “Forms” card
So that I’m taken to the “forms” page

Scenario:

Given that I am on the main page

When I click on the “Forms“ card

Then the browser navigates to <https://demoqa.com/forms>

[Navigate via "Cards"](#) (QD-1)

 **[QD-2] [Click on Elements card](#)** Created: 08/Jun/25 Updated: 08/Jun/25 Resolved: 08/Jun/25

Status:	Done
Project:	QA-Demo
Components:	None
Affects versions:	None
Fix versions:	None
Parent:	Navigate via "Cards"

Type:	Story	Priority:	Medium
Reporter:	Pavel Adrian	Assignee:	Unassigned
Resolution:	Done	Votes:	0
Labels:	None		
Σ Remaining Estimate:	Not Specified	Remaining Estimate:	Not Specified
Σ Time Spent:	Not Specified	Time Spent:	Not Specified
Σ Original Estimate:	Not Specified	Original estimate:	Not Specified

Sub-tasks:	Key	Summary	Type	Status	Assignee
	QD-8	Define test cases	Subtask	Done	Pavel Adrian
	QD-9	Execute test cases	Subtask	Done	Pavel Adrian
Rank:	0 i0005b:				
Sprint:	Card navigation				

Description

As a user
I want to click on the “Elements” card
So that I’m taken to the “elements” page

Scenario:

Given that I am on the main page


When I click on the “Elements“ card

Then the browser navigates to <https://demoqa.com/elements>

[QD-1] [Navigate via "Cards"](#) Created: 08/Jun/25 Updated: 08/Jun/25

Status:	To Do
Project:	QA-Demo
Components:	None
Affects versions:	None
Fix versions:	None

Type:	Epic	Priority:	Medium
Reporter:	Pavel Adrian	Assignee:	Pavel Adrian
Resolution:	Unresolved	Votes:	0
Labels:	None		
Remaining Estimate:	Not Specified		
Time Spent:	Not Specified		
Original estimate:	Not Specified		

Attachments:	 image-20250608-083338.png
Rank:	0 i00053:
Issue color:	purple

Description

Allows the user to access secondary pages from the main page by clicking on cards.

Acceptance criteria:

Scenario: Every card is clickable.

Given the main page “<https://demoqa.com>”

When the user clicks on every card on the list

Then the page navigates to the correct URL

Generated at Mon Jun 09 17:36:21 UTC 2025 by Pavel Adrian using Jira 1001.0.0-SNAPSHOT#100283-rev:a18cab9d77dc93e51e1c850667233952bc1c5365.