

Road Accident Dashboard

Select Current Year
2023

Select Comparison Year
2022

Select Accident Severity
All

Total Accidents
144,419

▼ 11.70% YoY



Total Casualties
195,737

▼ 11.89% YoY



Fatal Casualties
2,855

▼ 26.40% YoY



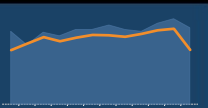
Serious Casualties
27,045

▼ 16.30% YoY



Slight Casualties
165,837

▼ 10.82% YoY



All Casualties by Vehicle Type

299

▼ 36.97%

4,932

▲ 5.59%

114,606

▼ 12.31%

11,800

▼ 13.89%

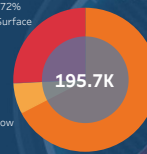
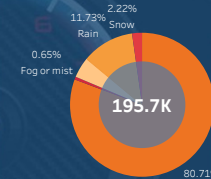
1,123

▼ 24.14%

11,659

▼ 9.46%

All Casualties by Weather Conditions and Road Surface



All Casualties by Road Type

