

# Credit card Transaction Report

Revenue

57M

Interest Earned

8.0M

Transaction amount

46M

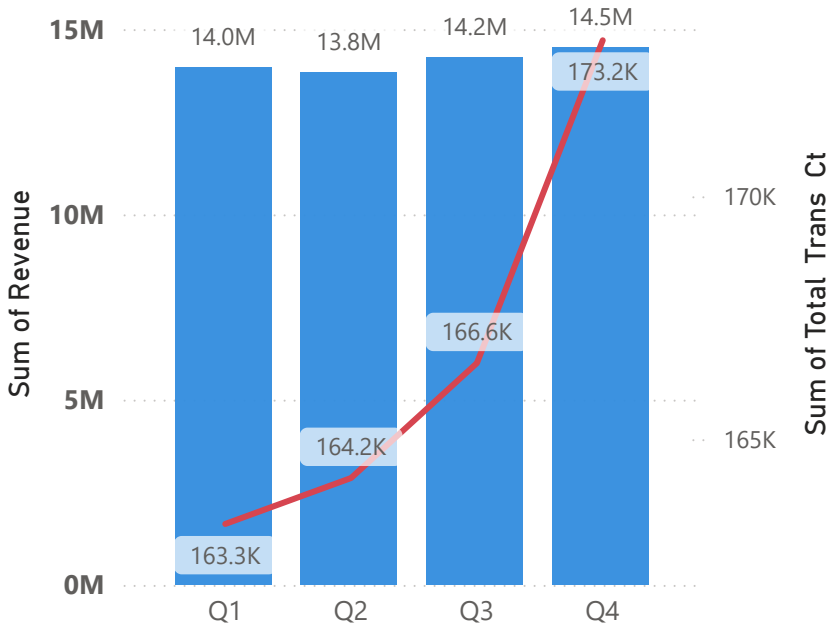
Transaction Count

667.2K

| Card_Category | Sum of Revenue | Sum of Total_Trans_Amt | Sum of Interest_Earned |
|---------------|----------------|------------------------|------------------------|
| Platinum      | 1135608        | 953314                 | 161629                 |
| Gold          | 2533682        | 2091362                | 384755                 |
| Silver        | 5659109        | 4647596                | 821923                 |
| Blue          | 47188612       | 37840749               | 6614173                |
| Total         | 56517011       | 45533021               | 7982480                |

QTR Revenue and total trans count

● Sum of Revenue ● Sum of Total\_Trans\_Ct



Week\_Start\_Date

All

Q4

Q3

Q2

Q1

F

M

Gold

Silver

Blue

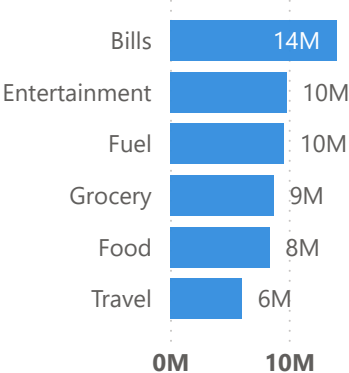
Platin...

LOW

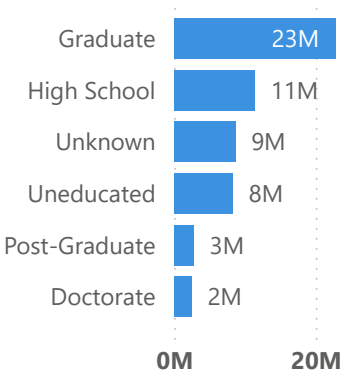
MEDIUM

HIGH

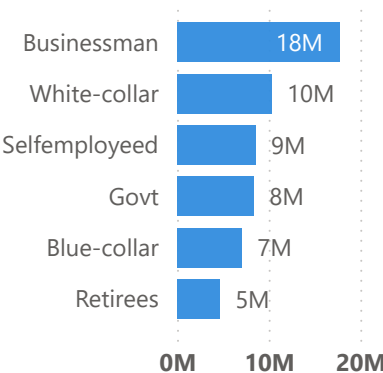
Revenue by Expenditure type



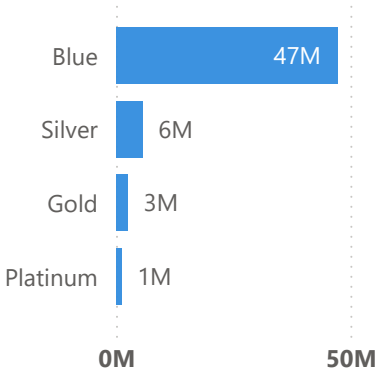
Revenue by Education level



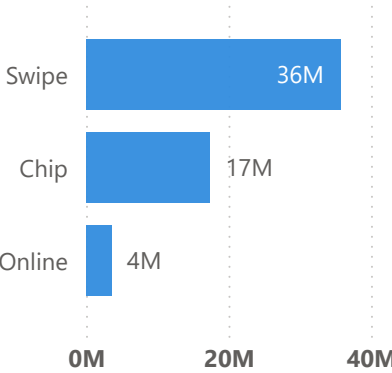
Revenue by Job



Revenue by Job Category



Revenue by Card category



# Credit card Customer Report

Revenue

57M

Interest Earned

8.0M

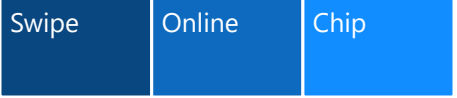
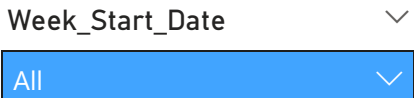
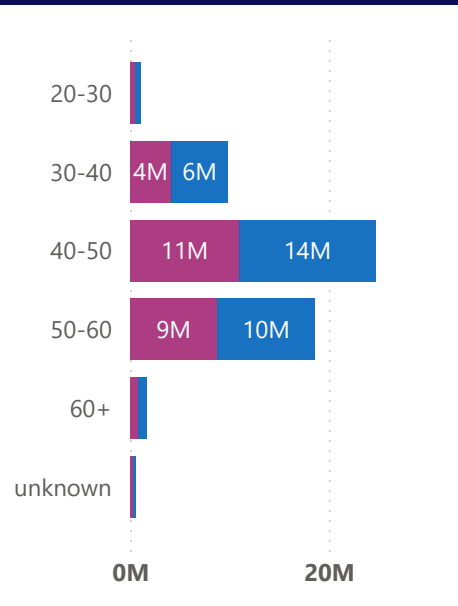

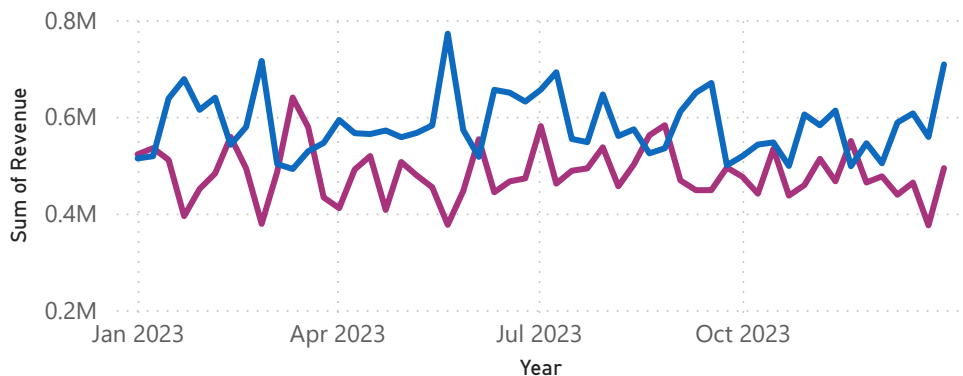
Income

588M

CSS

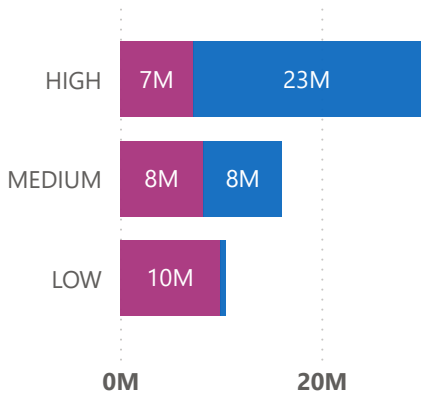
3.19

Revenue by Week

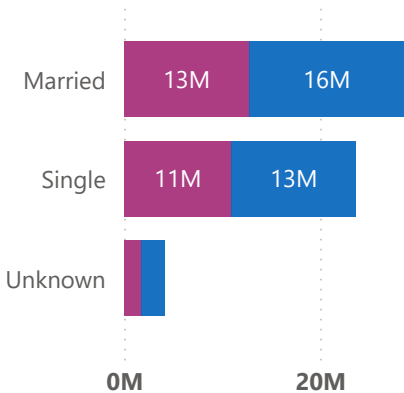


| Customer_Job  | Sum of Revenue | Sum of Interest_Earned | Sum of Income |
|---------------|----------------|------------------------|---------------|
| Retirees      | 4617448        | 641692                 | 49619308      |
| Blue-collar   | 7040606        | 967751                 | 73516911      |
| Selfemployeed | 8542826        | 1141510                | 77659931      |
| Govt          | 8335534        | 1182231                | 90834727      |
| White-collar  | 10283124       | 1464691                | 105618475     |
| Businessman   | 17697472       | 2584604                | 190350431     |
| Total         | 56517011       | 7982480                | 587599783     |

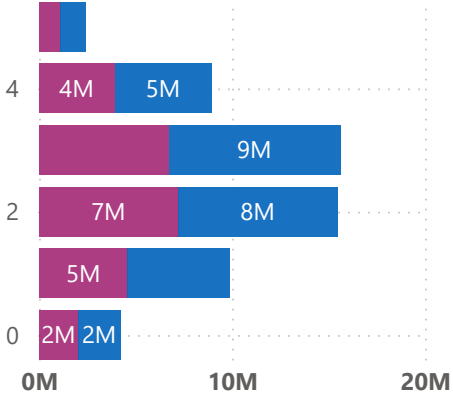
Revenue by Income Group



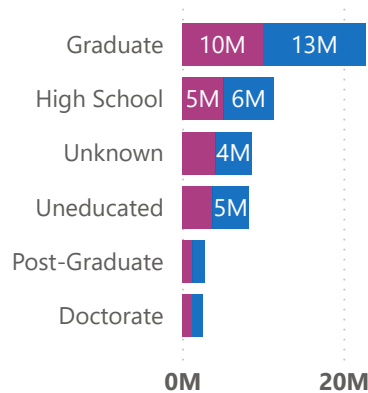
Revenue by Marital Status



Revenue by Dependent Count



Revenue by Education



Revenue by State cd

