






Option Buy/Sell Comparison (19082025 vs 18082025)

Client Type 	Call Long 	Call Short 	Put Long 	Put Short 
Client	135090	215724	548486	470987
DII	-1220	0	12000	0
FII	18669	2221	18786	11183
Pro	102161	36755	128392	225495
TOTAL	254700	254700	707664	707664
Total	509400	509400	1415328	1415329

Call & Put Diff Table (19082025 vs 18082025)

Client Type	Call Diff (Long–Short)	Put Diff (Long–Short)
Client	-80634	77499
DII	-1220	12000
FII	16448	7603
Pro	65406	-97103
TOTAL	0	0
Total	0	-1

Call-Put Diff Table (19082025 vs 18082025)

Client Type	Call-Put Diff (Call-Put)
Client	-158133
DII	-13220
FII	8845
Pro	162509
TOTAL	0
Total	1

Call & Put Diff per Client Type

