

Insurance Company

10K

Total policies

5.97M

Total premium

597.41

Avg premium

600.33M

Total Coverage

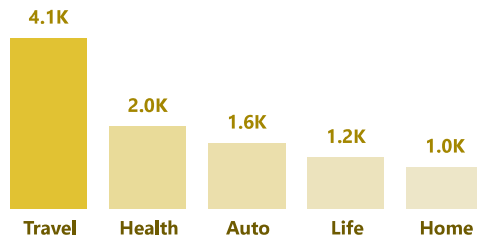
16.90M

Total Claim Amt

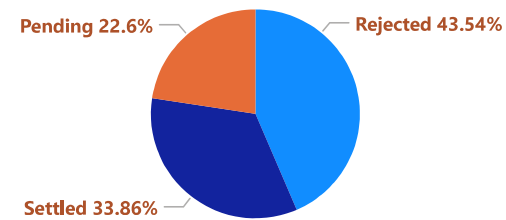
-10.93M

Total Profit/Loss

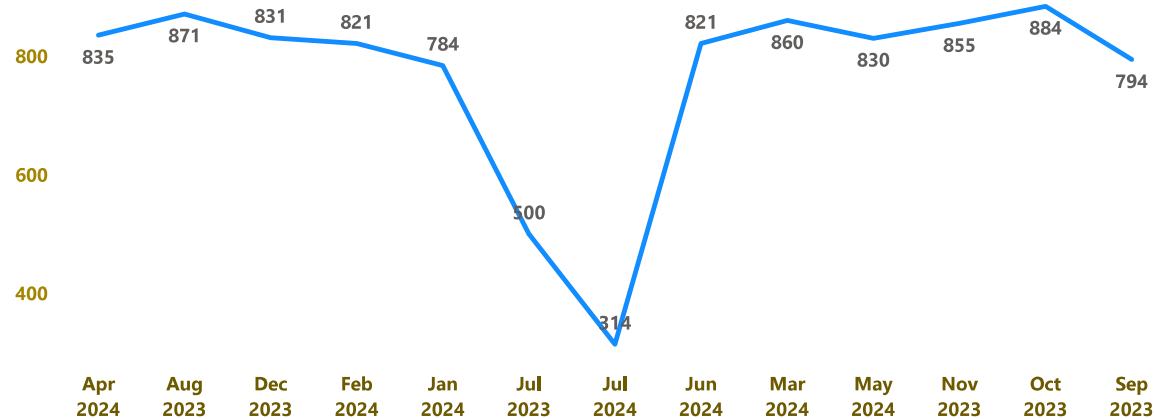
Number of Policies by PolicyType



Claim Status Overview



Number of policy by month



Overview

Policy Analysis

Revenue & profit/loss Analysis

Claim Analysis

Gender

All

PolicyType

All

AgeGroup

All

ClaimStatus

All

Insurance Company

10K

Total policies

5.97M

Total premium

597.41

Avg premium

600.33M

Total Coverage

16.90M

Total Claim Amt

-10.93M

Total Profit/Loss

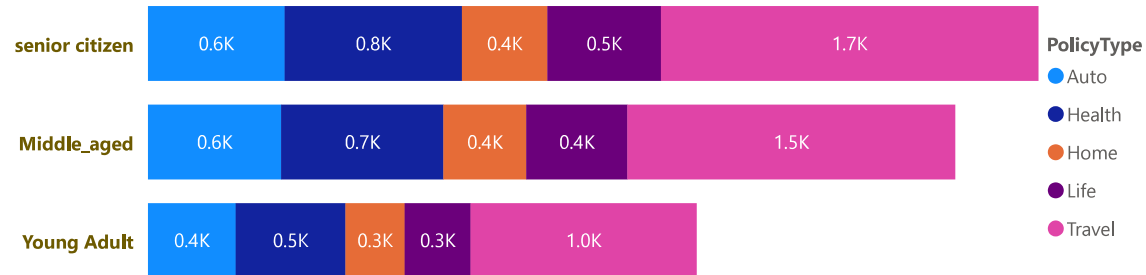
Overview

Policy Analysis

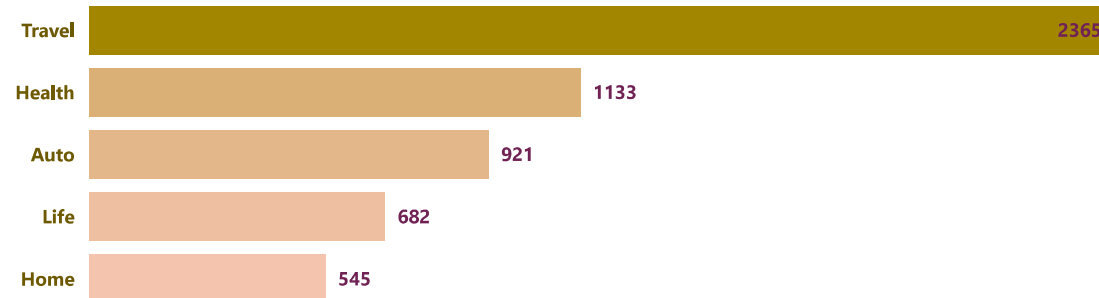
Revenue & profit/loss Analysis

Claim Analysis

Number of policies by age group and type



Policy type wise no of claims



Gender

All

PolicyType

All

AgeGroup

All

ClaimStatus

All

Insurance Company

10K

Total policies

5.97M

Total premium

597.41

Avg premium

600.33M

Total Coverage

16.90M

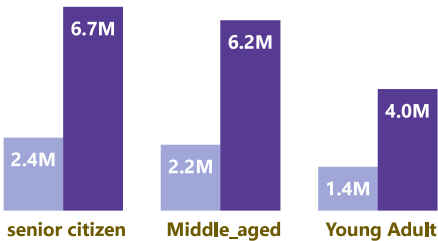
Total Claim Amt

-10.93M

Total Profit/Loss

PremiumAmount vs claimAmount by Age group

Sum of PremiumAmount Sum of ClaimAmount



AgeGroup	Female	Male
Middle_aged	-20,51,292.15	-20,39,326.11
senior citizen	-20,70,119.38	-22,26,671.60
Young Adult	-13,02,278.32	-12,40,547.63
Total	-54,23,689.85	-55,06,545.34

Gender

All

PolicyType

All

AgeGroup

All

ClaimStatus

All

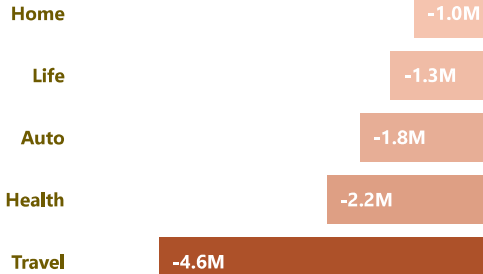
Overview

Policy Analysis

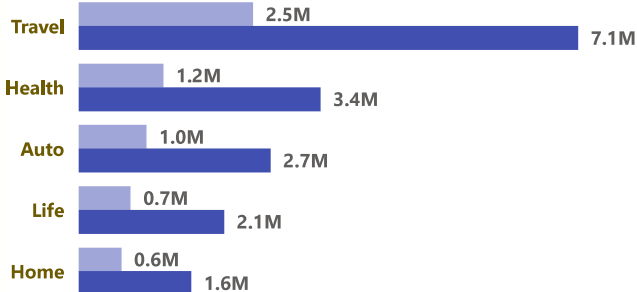
Revenue & profit/loss Analysis

Claim Analysis

Profit / Loss by Policy type



PremiumAmount vs Claim Amount by PolicyType



Insurance Company

10K

Total policies

5.97M

Total premium

597.41

Avg premium

600.33M

Total Coverage

16.90M

Total Claim Amt

-10.93M

Total Profit/Loss

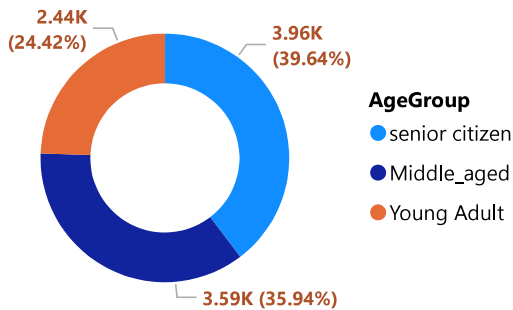
Overview

Policy Analysis

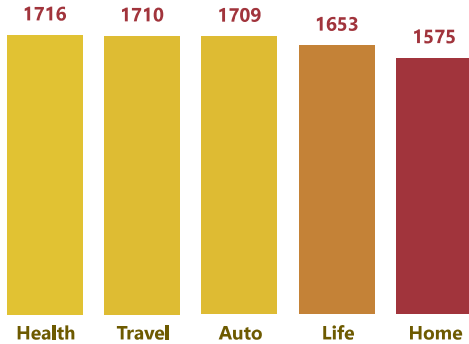
Revenue & profit/loss Analysis

Claim Analysis

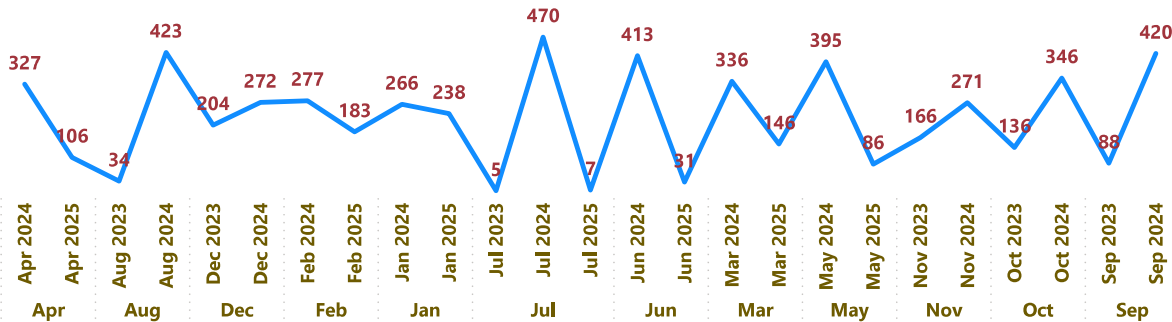
Age group wise no of claims



Average of ClaimAmount by PolicyType



Number of claims by month



Gender

All

PolicyType

All

AgeGroup

All

ClaimStatus

All