

BIKE PURCHASE SURVEY

Gender	Purchased Bike	Average of Income
Female	489	\$54,580.7771
Male	511	\$58,062.6223
Total	1000	\$56,360

\$56.36K

Average of Income

44.16

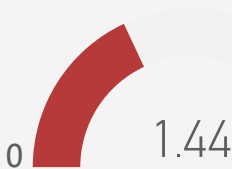
Average Age

1000

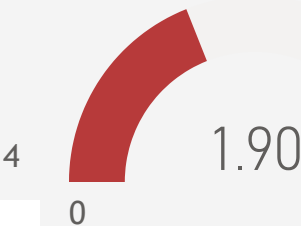
Number of Surveys

Commute Distance	Purchased Bike	Sum of Cars
0-1 Miles	366	361
1-2 Miles	169	250
2-5 Miles	162	204
5-10 Miles	192	356
Miles 10+	111	271
Total	1000	1442


Average Cars by
Survoryor



Average Number of
Children by Survoryor

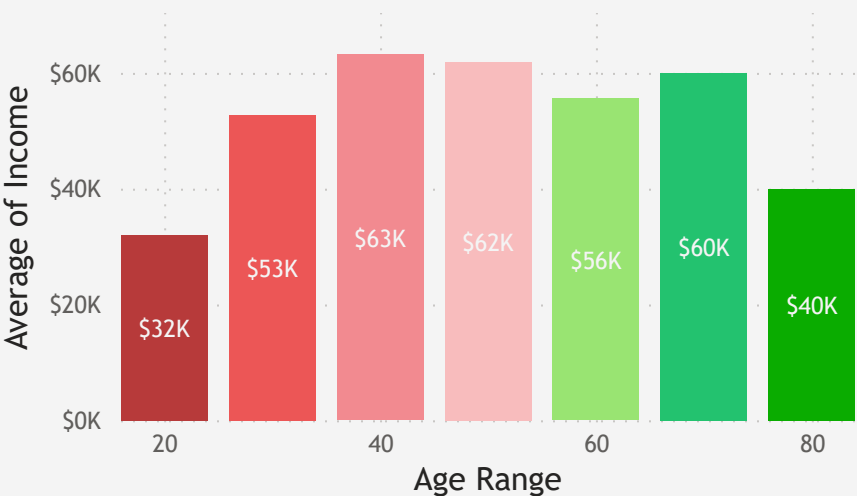


Purchased Bike by Marital Status



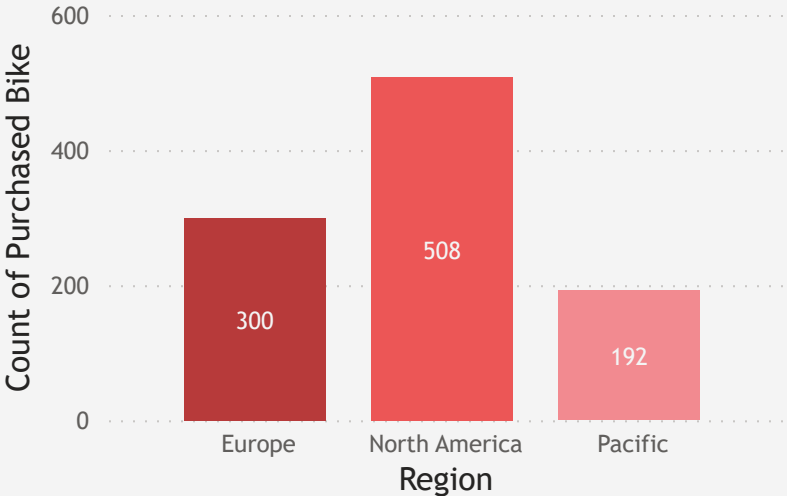
Average of Income by Age Range

Age Range ● 20 ● 30 ● 40 ● 50 ● 60 ● 70 ● 80



Drill Purchase by Region and Age Range

Region ● Europe ● North America ● Pacific



Purchased Bike by Education

