

EL-9

EL-9

To do

In Progress

Done

Test Execution

Summary

Execution Status :

Assigned To :

Defects :

Set OR

Create New Issue

Comment :

Validate Registration Page

Description

Check response when Signup is clicked

Check Register with valid Data

Show More


Date and time

Logged Time :

Modify time

Custom Fields

Attachments (Execution)



Execution History

Change By	Change On	Field Name	Old Value
Afreen A	27/10/2021, 19:43:53	status	FAIL
Afreen A	27/10/2021, 19:06:13	status	PASS
Afreen A	27/10/2021, 19:06:06	status	UNEXECUTED

View in Detail

Test Details

Columns


Test Step	Test Data	Test Result
-----------	-----------	-------------


1 Click on signup

-

Redirect to Registration page

3	1.Do not enter any value in the field. 2. Click on the Register button.	-	Should show a mandatory symbol(*) on mandatory fields
4	1. Enter valid values in the required fields. 2. Click the Register button.	First name : Abc Last name : Abc	-
5	1. Do not enter any detail in optional fields 2. Enter valid data in required fields 3. Click on the Register button	-	It should not ask to fill optional fields. User should be registered successfully. successfully registered message should be displayed. Mail containing login and password should be sent to the user
6	Enter Invalid Email Click on the Register Button.	Email : jn	should display as enter valid email
7	Enter valid Password	Password: ASDF21@333	Should register the user
8	Enter Invalid Password	Password : 4	Should not register the user





1 - 8 < ... 1 - 8 ... > 1 - 8

10 ▾