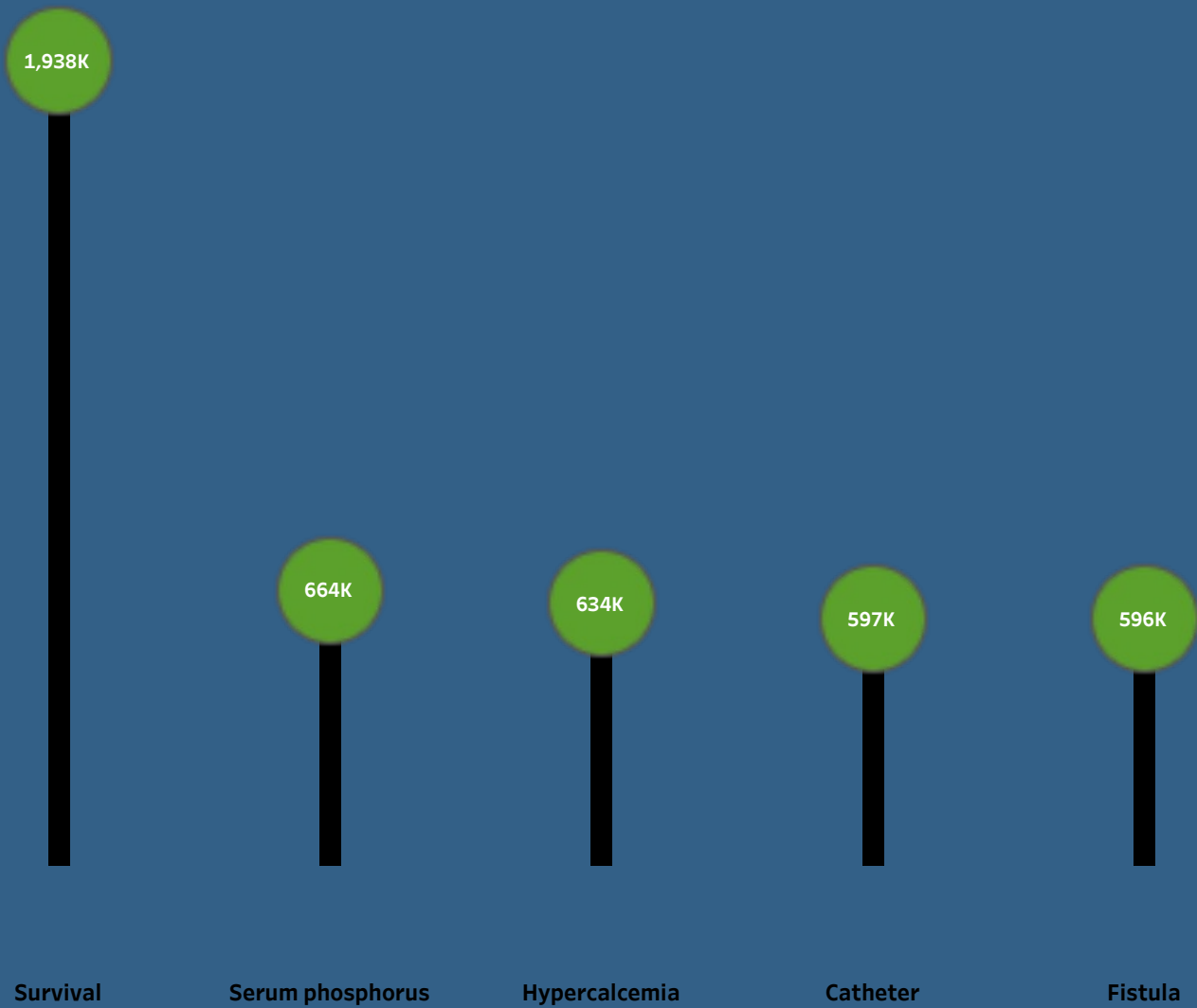
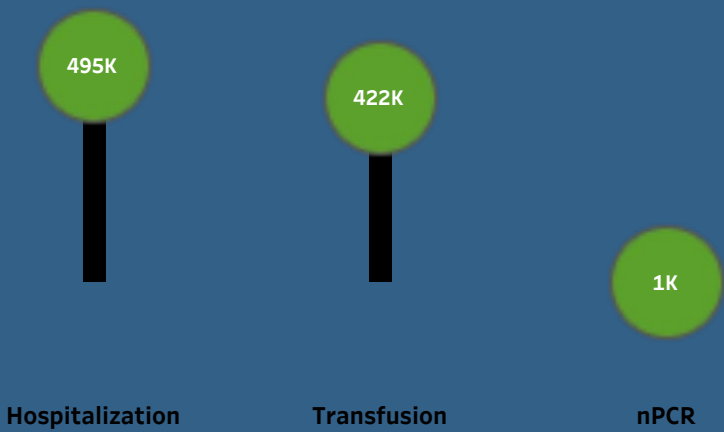


No of Patients - various summaries




Survival, Serum phosphorus, Hypercalcemia, Catheter, Fistula, Hospitalization, Transfusion, nPCR, Survival, Serum phosphorus, Hypercalcemia, Catheter, Fistula, Hospitalization, Transfusion and nPCR. The data is filtered on Action (Chain Owned) and Action (Five Star). The Action (Chain Owned) filter keeps 2 members. The Action (Five Star) filter keeps 6 members.

No of Patients - various summaries



Survival, Serum phosphorus, Hypercalcemia, Catheter, Fistula, Hospitalization, Transfusion, nPCR, Survival, Serum phosphorus, Hypercalcemia, Catheter, Fistula, Hospitalization, Transfusion and nPCR. The data is filtered on Action (Chain Owned) and Action (Five Star). The Action (Chain Owned) filter keeps 2 members. The Action (Five Star) filter keeps 6 members.

Profit Vs Non-Profit Stats



Count of Profit or Non Profit and Profit or Non Profit. Color shows details about Profit or Non Profit. Size shows count of Profit or Non Profit. The marks are labeled by count of Profit or Non Profit and Profit or Non Profit. The data is filtered on Action (Chain Owned) and Action (Five Star). The Action (Chain Owned) filter keeps 2 members. The Action (Five Star) filter keeps 6 members. The view is filtered on Profit or Non Profit, which excludes Null.

Profit Vs Non-Profit Stats

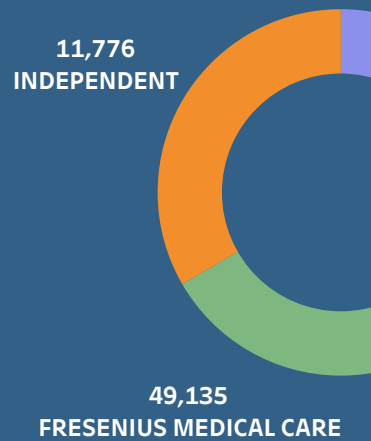
Non-Profit
Profit

6,854
Profit

Count of Profit or Non Profit and Profit or Non Profit. Color shows details about Profit or Non Profit. Size shows count of Profit or Non Profit. The marks are labeled by count of Profit or Non Profit and Profit or Non Profit. The data is filtered on Action (Chain Owned) and Action (Five Star). The Action (Chain Owned) filter keeps 2 members. The Action (Five Star) filter keeps 6 members. The view is filtered on Profit or Non Profit, which excludes Null.

Top 3 Chain Organizations - Dialysis station

DAVITA
FRESENIUS MEDICAL CARE
INDEPENDENT



Sum of 0 and sum of 0. For pane Sum of 0: Color shows details about Chain Organization. The marks are labeled by sum of No of Dialysis Stations and Chain Organization. The data is filtered on Action (Chain Owned) and Action (Five Star). The Action (Chain Owned) filter keeps 2 members. The Action (Five Star) filter keeps 6 members. The view is filtered on Chain Organization, which keeps DAVITA, FRESENIUS MEDICAL CARE and INDEPENDENT.

Top 3 Chain Organizations - Dialysis station

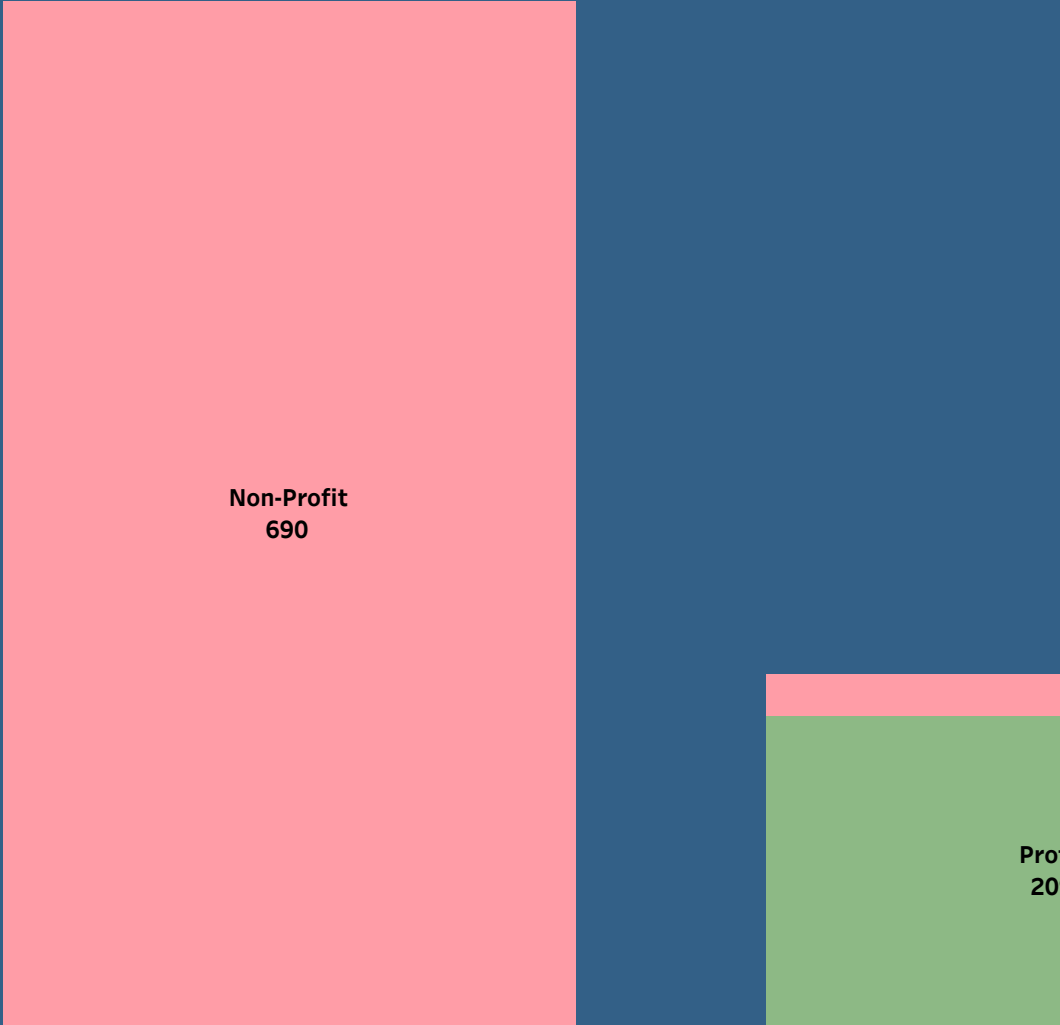
DAVITA
FRESENIUS MEDICAL CARE
INDEPENDENT

50,102
DAVITA

Sum of 0 and sum of 0. For pane Sum of 0: Color shows details about Chain Organization. The marks are labeled by sum of No of Dialysis Stations and Chain Organization. The data is filtered on Action (Chain Owned) and Action (Five Star). The Action (Chain Owned) filter keeps 2 members. The Action (Five Star) filter keeps 6 members. The view is filtered on Chain Organization, which keeps DAVITA, FRESENIUS MEDICAL CARE and INDEPENDENT.

Top 3 - Dialysis Stations Stats

Non-Profit
Profit



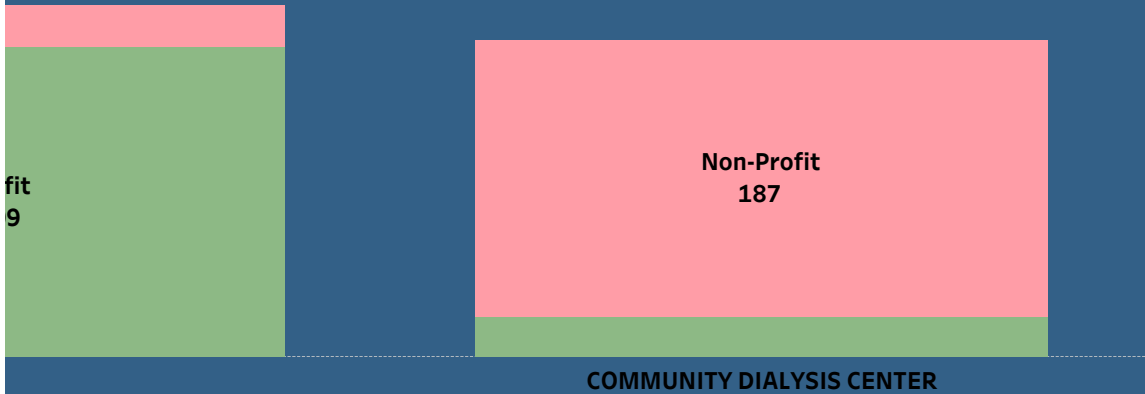
SATELLITE HEALTHCARE INC

SATELLITE HEALTHCARE CENTRAL STATES LLC

Sum of No of Dialysis Stations for each Facility Name. Color shows details about Profit or Non Profit. The marks are labeled by Profit or Non Profit and sum of No of Dialysis Stations. The data is filtered on Action (Chain Owned) and Action (Five Star). The Action (Chain Owned) filter keeps 2 members. The Action (Five Star) filter keeps 6 members. The view is filtered on Facility Name, which keeps COMMUNITY DIALYSIS CENTER, SATELLITE HEALTHCARE CENTRAL STATES LLC and SATELLITE HEALTHCARE INC.

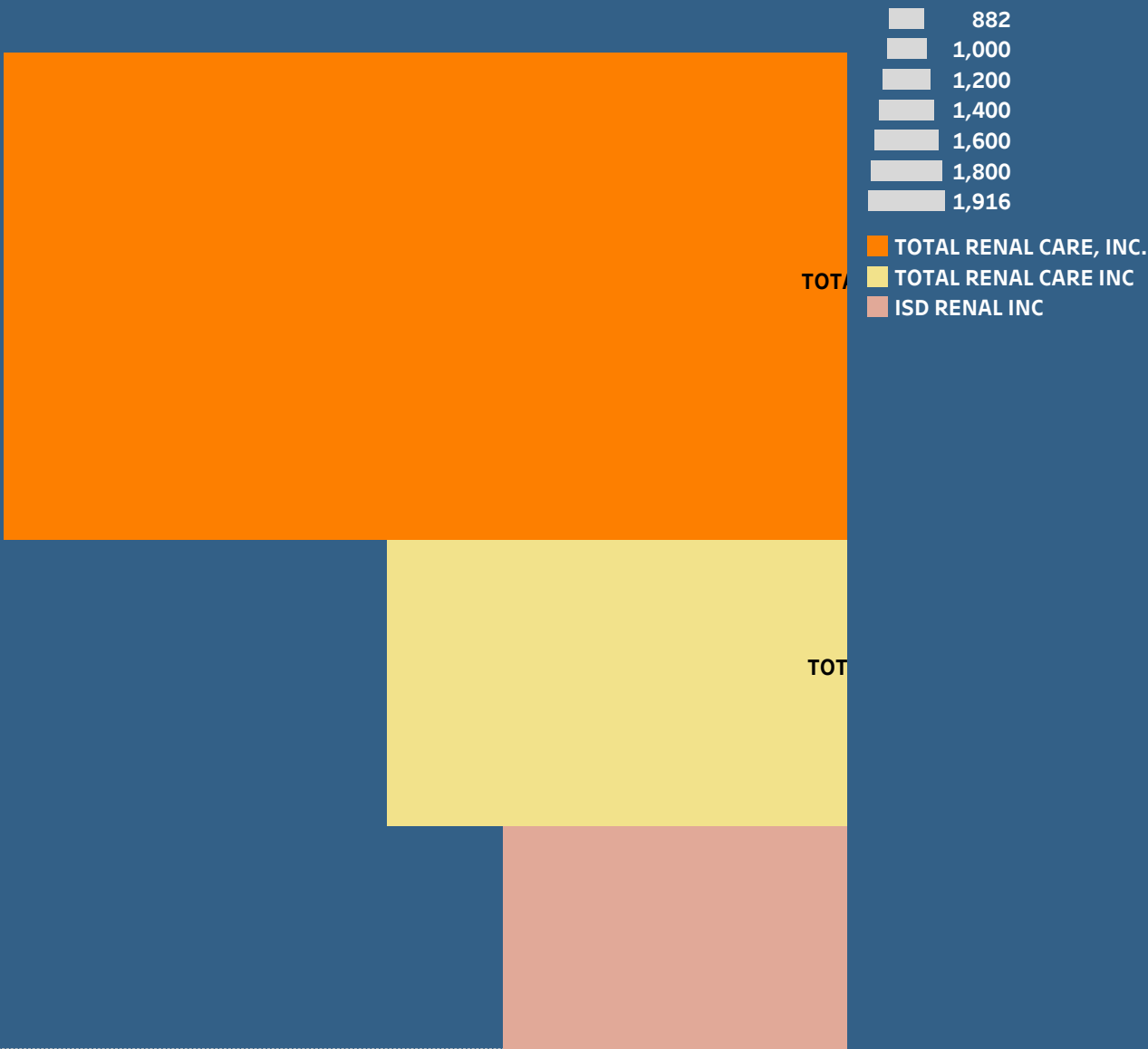
Top 3 - Dialysis Stations Stats

Non-Profit
Profit

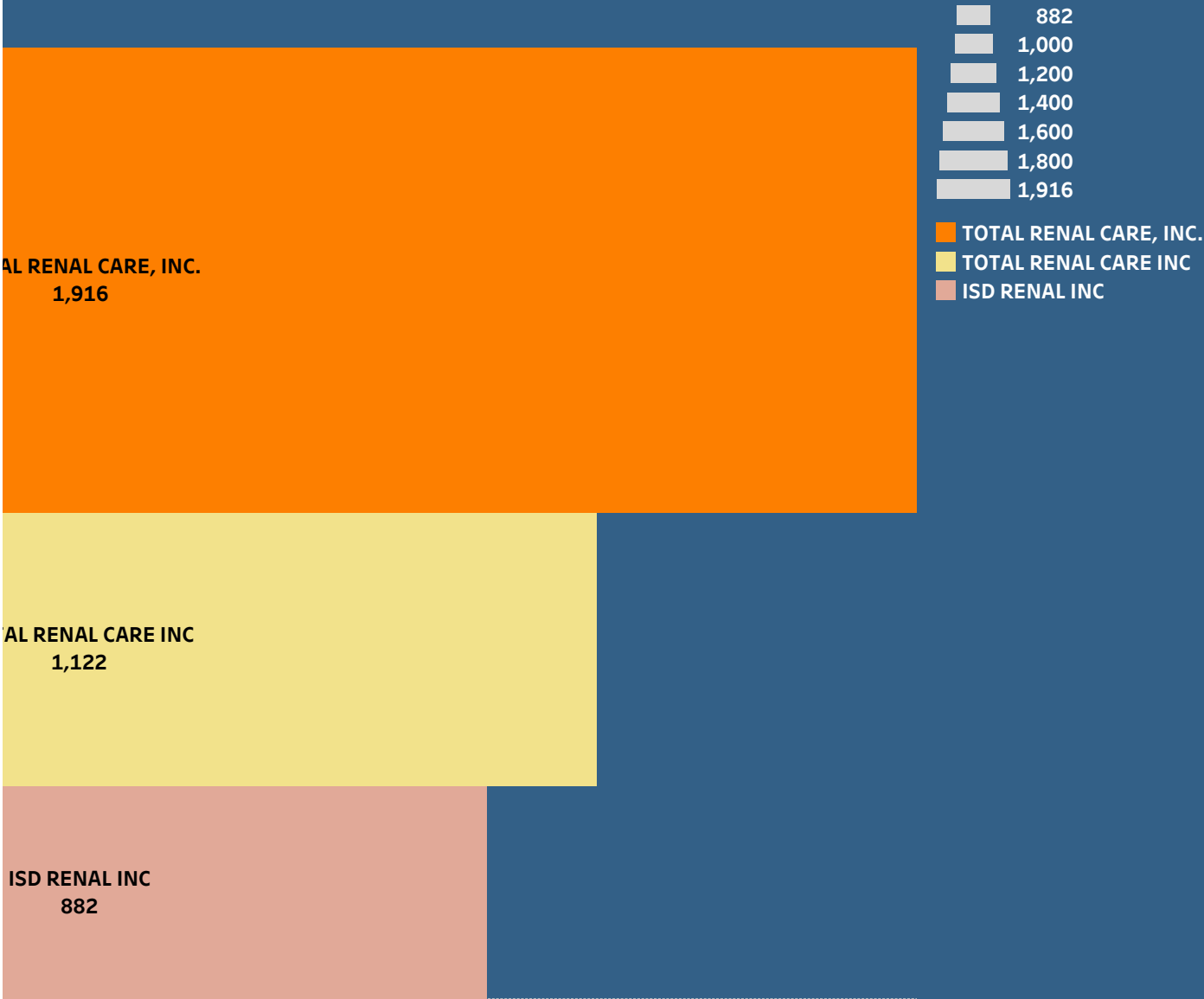


Sum of No of Dialysis Stations for each Facility Name. Color shows details about Profit or Non Profit. The marks are labeled by Profit or Non Profit and sum of No of Dialysis Stations. The data is filtered on Action (Chain Owned) and Action (Five Star). The Action (Chain Owned) filter keeps 2 members. The Action (Five Star) filter keeps 6 members. The view is filtered on Facility Name, which keeps COMMUNITY DIALYSIS CENTER, SATELLITE HEALTHCARE CENTRAL STATES LLC and SATELLITE HEALTHCARE INC.

Top 3 Facility - Total Performance Score



Top 3 Facility - Total Performance Score



Sum of Total Performance Score. Color shows details about Facility Name (dialysis 2.csv). Size shows sum of Total Performance Score. The marks are labeled by Facility Name (dialysis 2.csv) and sum of Total Performance Score. The data is filtered on Action (Chain Owned) and Action (Five Star). The Action (Chain Owned) filter keeps 3 members. The Action (Five Star) filter keeps 6 members. The view is filtered on Facility Name (dialysis 2.csv), which keeps ISD RENAL INC, TOTAL RENAL CARE INC and TOTAL RENAL CARE, INC..

Top 3 Facility - Total Performance Score



Sum of Total Performance Score. Color shows details about Facility Name (dialysis 2.csv). Size shows sum of Total Performance Score. The marks are labeled by Facility Name (dialysis 2.csv) and sum of Total Performance Score. The data is filtered on Action (Chain Owned) and Action (Five Star). The Action (Chain Owned) filter keeps 3 members. The Action (Five Star) filter keeps 6 members. The view is filtered on Facility Name (dialysis 2.csv), which keeps ISD RENAL INC, TOTAL RENAL CARE INC and TOTAL RENAL CARE, INC..

Average Payment Reduction Rate

Average

Average of PY2020 Payment Reduction Percentage. The data is filtered on Action (Chain Owned) and Action (Five Star). The Action (Chain Owned) filter keeps 3 members. The Action (Five Star) filter keeps 6 members.

Average Payment Reduction Rate

0.32%


Average Payment Reduction Rate

Average of PY2020 Payment Reduction Percentage. The data is filtered on Action (Chain Owned) and Action (Five Star). The Action (Chain Owned) filter keeps 3 members. The Action (Five Star) filter keeps 6 members.

Average Payment Reduction Rate

7,724
Total Providers

Average Payment Reduction Rate

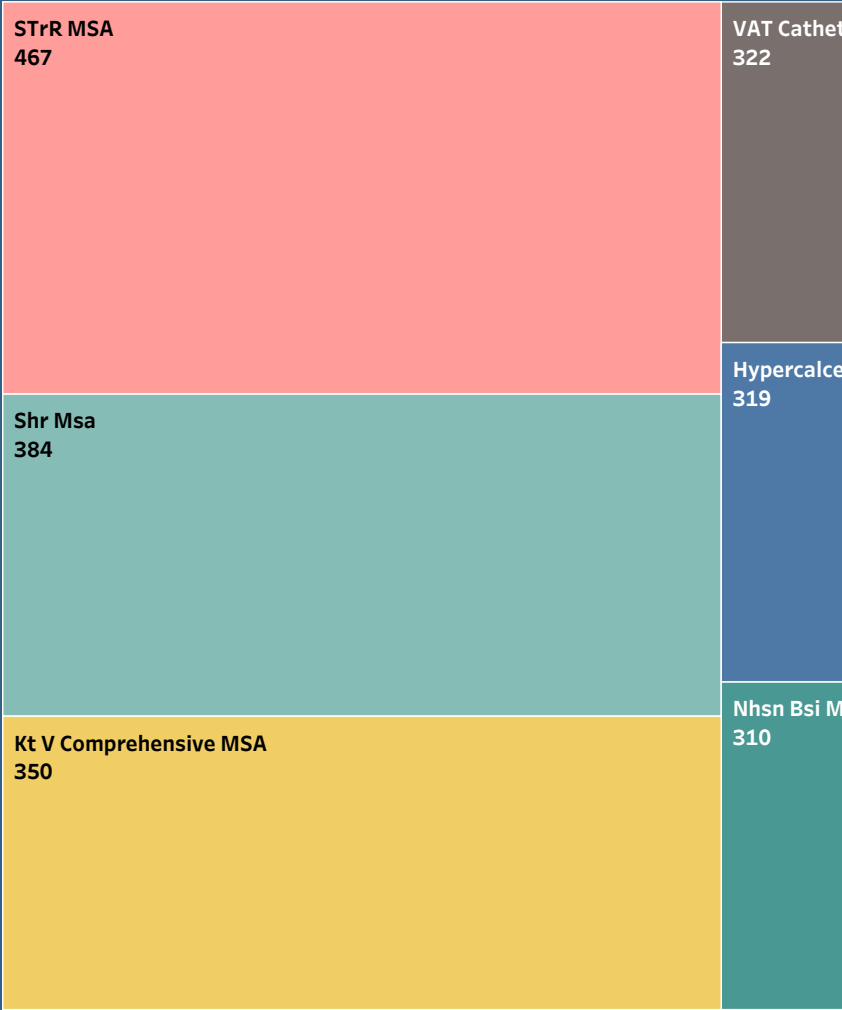


of Category Text - As Expected



Count of Values for each Names. The data is filtered on Values, Action (Chain Owned) and Action (Five Star). The Values filter keeps As Expected. The Action (Chain Owned) filter keeps 2 members. The Action (Five Star) filter keeps 6 members.

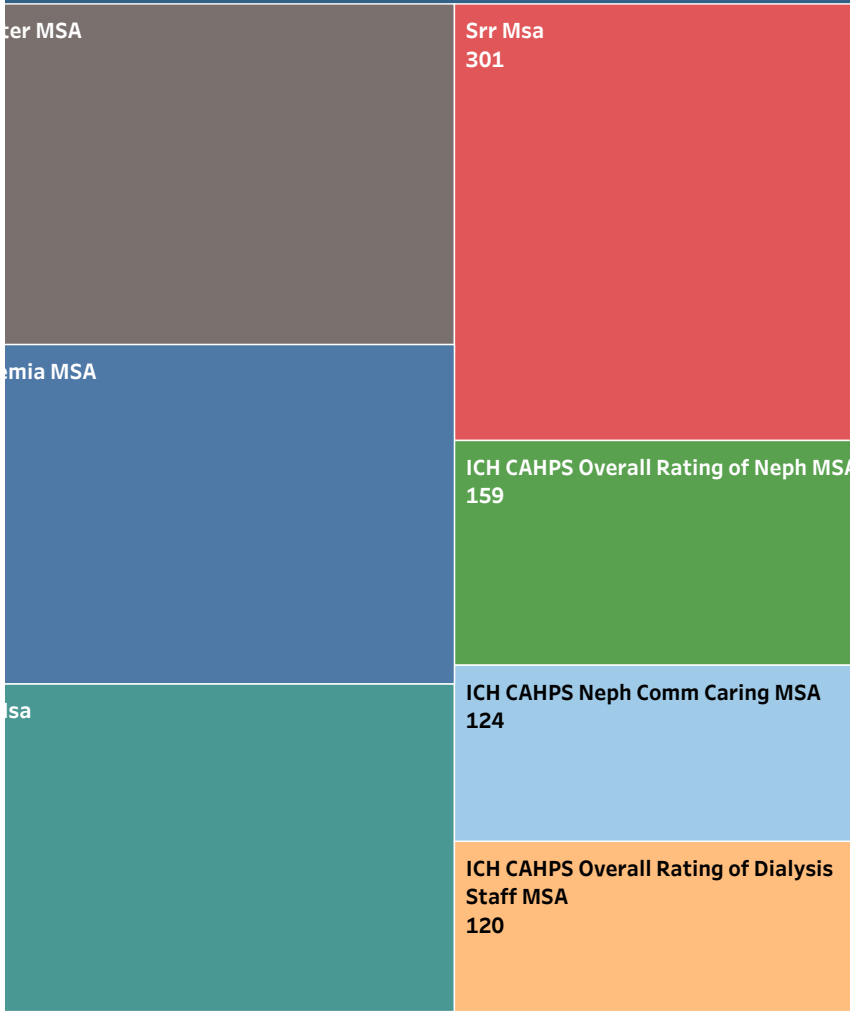
of Score Applied - Improvement



- Hypercalcemia MSA
- ICH CAHPS Neph Comm Caring MSA
- ICH CAHPS Overall Rating of Dialysis Facility MSA
- ICH CAHPS Overall Rating of Dialysis Staff MSA
- ICH CAHPS Overall Rating of Neph MSA
- ICH CAHPS Providing Info to Patients MSA
- ICH CAHPS Quality of Dialysis Care Ops MSA
- Kt V Comprehensive MSA
- Nhsn Bsi Msa
- Shr Msa
- Srr Msa
- STrR MSA
- VAT Catheter MSA
- VAT Fistula MSA

MSA and count of MSA_Values. Color shows details about MSA. Size shows count of MSA_Values. The marks are labeled by MSA and count of MSA_Values. The data is filtered on MSA_Values, which keeps Improvement.

of Score Applied - Improvement

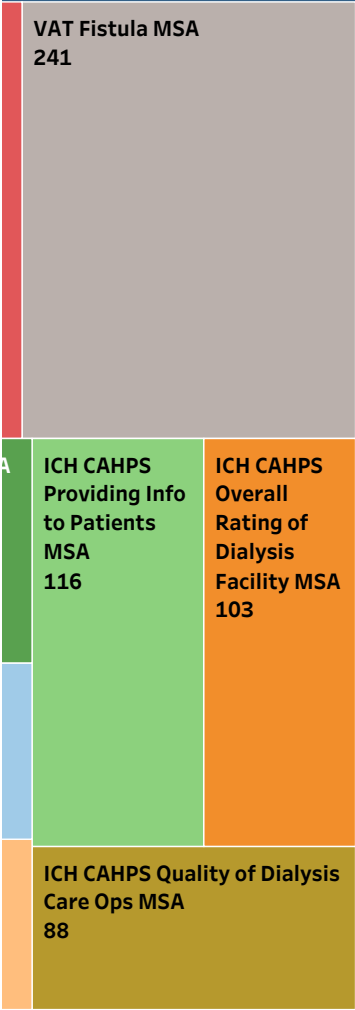


- Hypercalcemia MSA
- ICH CAHPS Neph Comm Caring MSA
- ICH CAHPS Overall Rating of Dialysis Facility MSA
- ICH CAHPS Overall Rating of Dialysis Staff MSA
- ICH CAHPS Overall Rating of Neph MSA
- ICH CAHPS Providing Info to Patients MSA
- ICH CAHPS Quality of Dialysis Care Ops MSA
- Kt V Comprehensive MSA
- Nhsn Bsi Msa
- Shr Msa
- Srr Msa
- STrR MSA
- VAT Catheter MSA
- VAT Fistula MSA

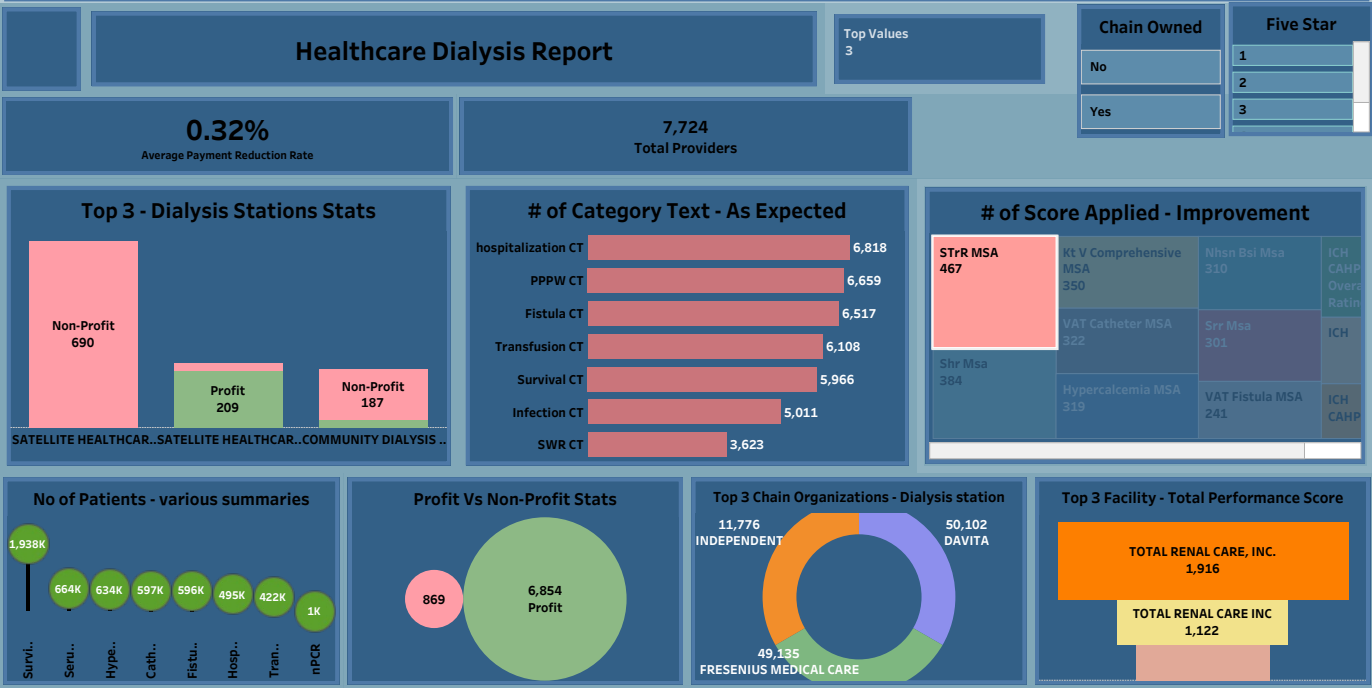
MSA and count of MSA_Values. Color shows details about MSA. Size shows count of MSA_Values. The marks are labeled by MSA and count of MSA_Values. The data is filtered on MSA_Values, which keeps Improvement.

of Score Applied - Improvement

- Hypercalcemia MSA
- ICH CAHPS Neph Comm Caring MSA
- ICH CAHPS Overall Rating of Dialysis Facility MSA
- ICH CAHPS Overall Rating of Dialysis Staff MSA
- ICH CAHPS Overall Rating of Neph MSA
- ICH CAHPS Providing Info to Patients MSA
- ICH CAHPS Quality of Dialysis Care Ops MSA
- Kt V Comprehensive MSA
- Nhsn Bsi Msa
- Shr Msa
- Srr Msa
- STrR MSA
- VAT Catheter MSA
- VAT Fistula MSA



MSA and count of MSA_Values. Color shows details about MSA. Size shows count of MSA_Values. The marks are labeled by MSA and count of MSA_Values. The data is filtered on MSA_Values, which keeps Improvement.



Five Star	
1	
2	
3	
4	
5	


Minimum of 1 for each Five Star. The marks are labeled by Five Star. The data is filtered on Action (Chain Owned), which keeps 2 members. The view is filtered on Five Star, which keeps 1, 2, 3, 4 and 5.

Chain Owned

No

Yes

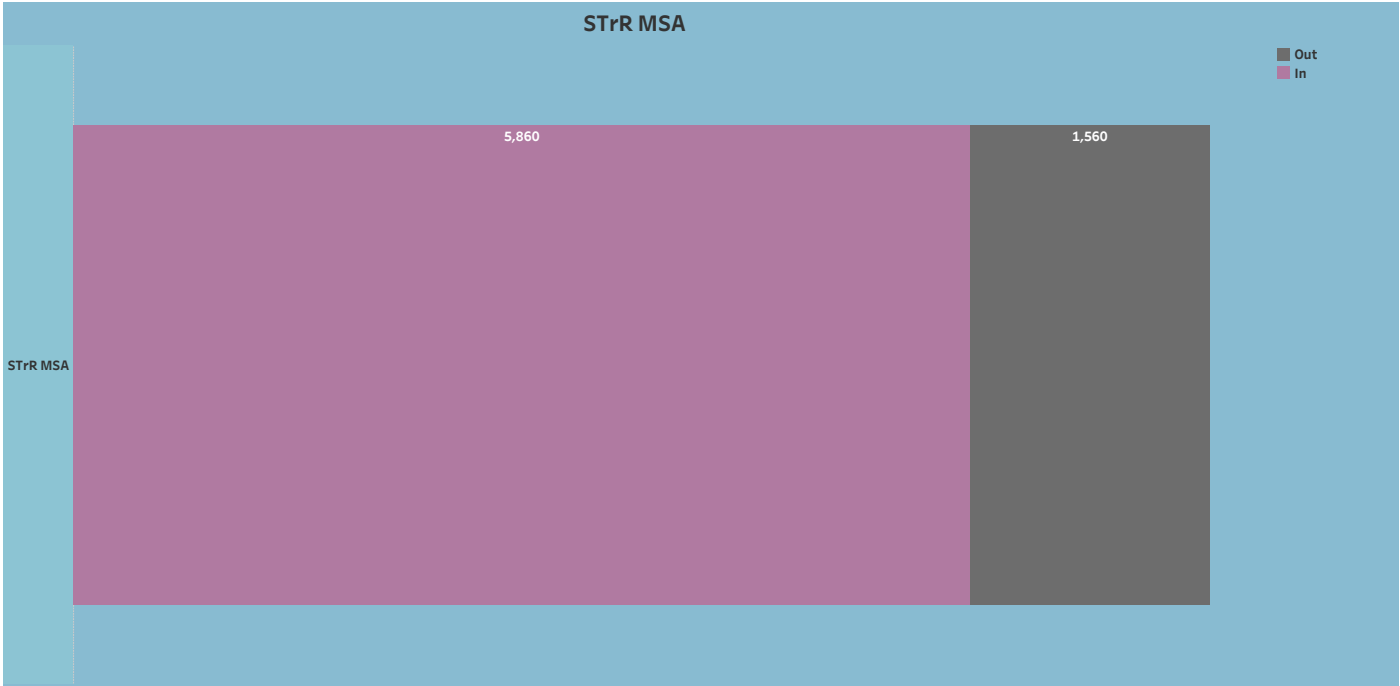
Minimum of 1 for each Chain Owned. The marks are labeled by Chain Owned. The data is filtered on Action (Five Star), which keeps 6 members.



of Score Applied - Improvement



Count of MSA_Values for each MSA_Values. The data is filtered on Action (MSA), which keeps 1 member.



Count of MSA_Values for each MSA. Color shows details about In / Out of MSA_Values Set. The data is filtered on Action (MSA), which keeps 1 member.

Patient Transfusion category text



Count of Values for each Values broken down by Names. Color shows details about Values. The data is filtered on Action (Names) and Calculation1. The Action (Names) filter keeps 1 member. The Calculation1 filter ranges from 1 to 6,108.

>

of Score Applied - Improvement

Achievement

5,860

N/A

1,093

Improvement

467

STrR MSA

STrR MSA