

PROJECT HEALTH SCORECARD

1M

Budget

637K

Expense

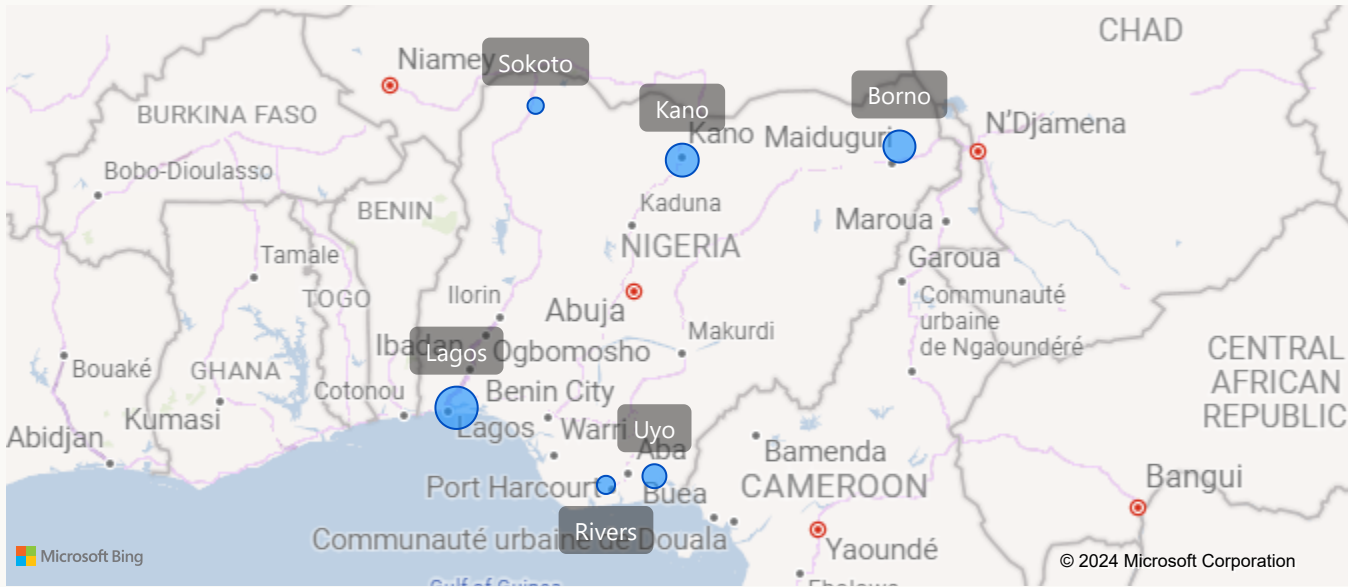
57

Project #

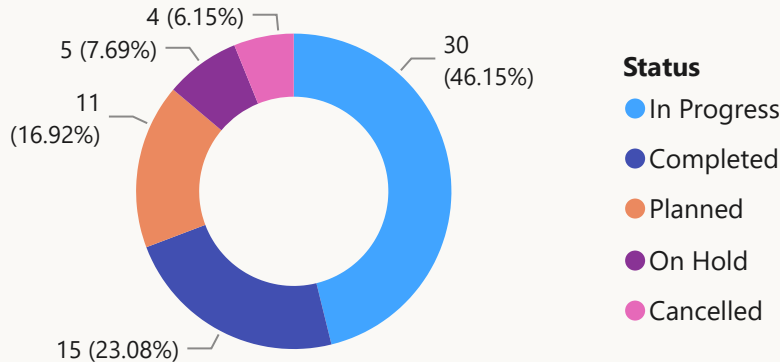
172

Avg Project Duration

Count of Project Name by Location1



Count of Project Name by Status

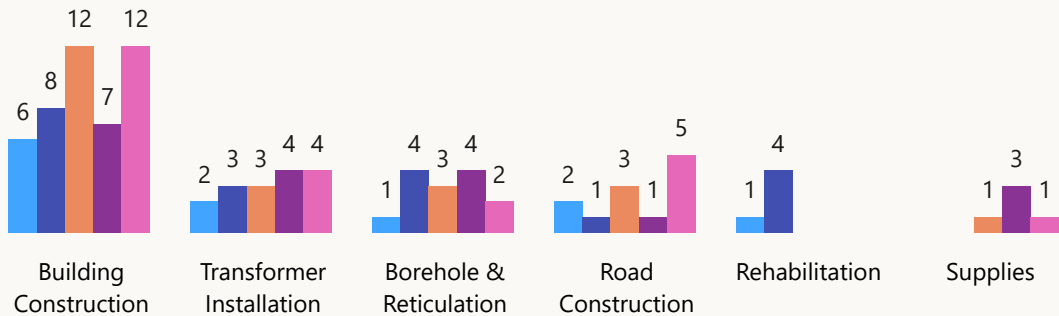


Project Type

- ☐ Borehole & Reticulation
- ☐ Building Construction
- ☐ Rehabilitation
- ☐ Road Construction
- ☐ Supplies
- ☐ Transformer Installation

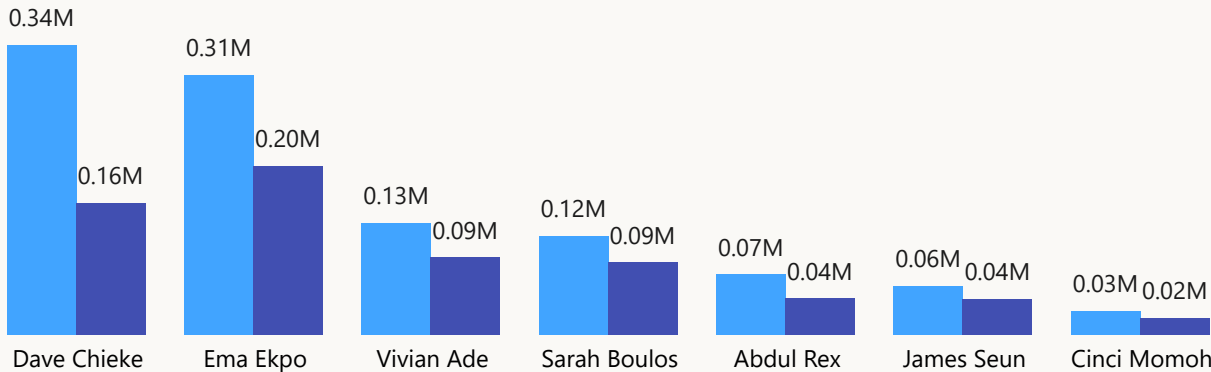
Count of Project Name by Project Type and Priority

Priority: High (Blue), Low (Dark Blue), Medium (Orange), Very High (Purple), Very Low (Pink)



Budget and Expense by Project Manager

Sum of Budget (Blue), Sum of Expense (Dark Blue)



Project Details

Project Name	Project Manager	Start Date	End Date	% Complete	Budget
Creative Media Industries 2	Ema Ekpo	01 Oct 20	10/12/20	0.00	1200
Lab Building Construction 2	Vivian Ade	15 Sep 20	12/5/20	0.00	23000
Lab Building Construction 2	Dave Chieke	05 Sep 20	10/12/20	0.00	23000
Creative Media Industries 1	Ema Ekpo	11 Aug 20	10/1/20	0.00	4500
Classroom Arrangement	Dave Chieke	06 Jul 20	10/12/20	0.00	1500
Classroom Arrangement	Dave Chieke	04 Jul 20	11/2/20	0.00	2340
Creative Media Industries	Ema Ekpo	04 Jul 20	9/10/20	0.00	45000
Creative Media Industries 2	Abdul Rex	01 Jun 20	12/10/20	0.00	1200
Creative Media Industries 1	Abdul Rex	11 May 20	10/1/20	0.00	4500