

Credit Card Transaction Report

Revenue

56.5M

Total Interest

8.0M


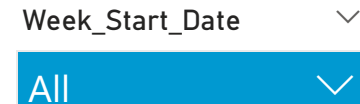

Amount

45.5M

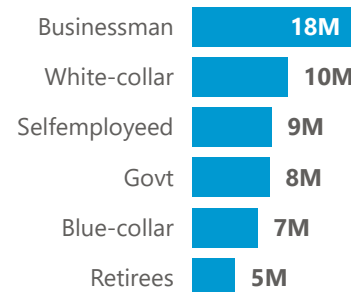
Count

667.2K

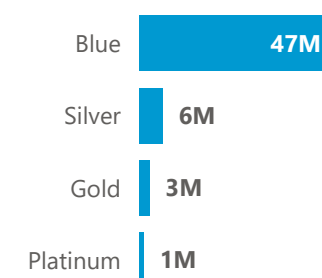
Card_Category	Sum of Revenue	Sum of Total_Trans_Amt	Sum of Interest_Earned
Blue	47188612	37840749	66,14,172.62
Silver	5659109	4647596	8,21,922.98
Gold	2533682	2091362	3,84,755.16
Platinum	1135608	953314	1,61,629.05
Total	56517011	45533021	79,82,479.81



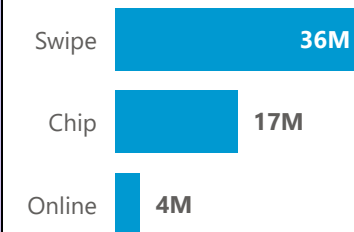
Revenue by Job Type



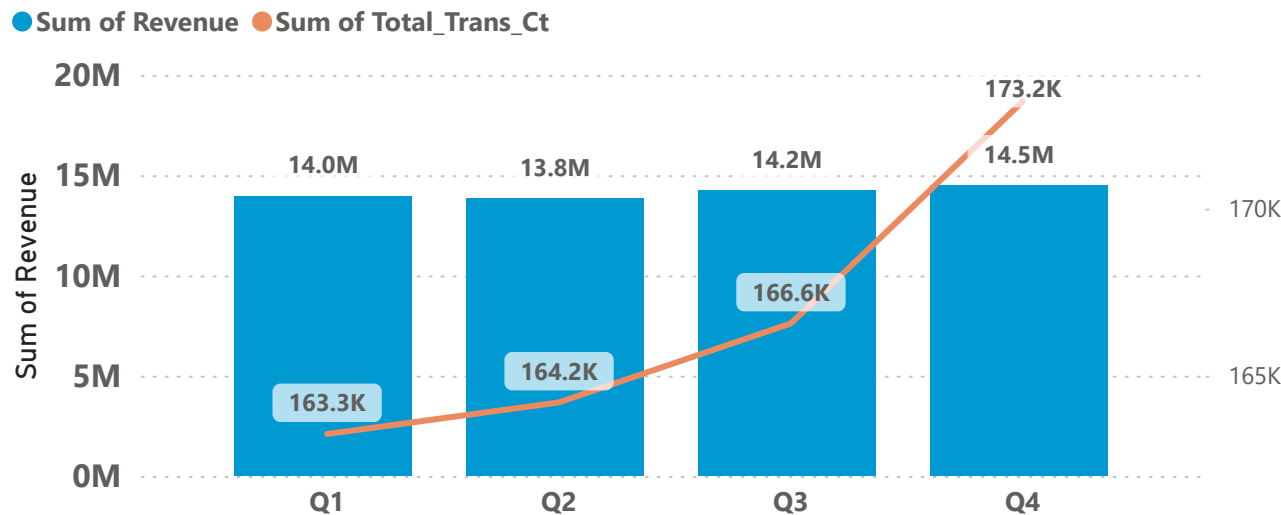
Revenue by Card Type



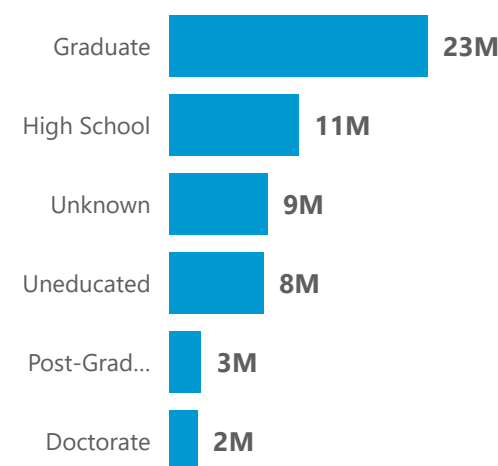
Revenue by Transaction Type



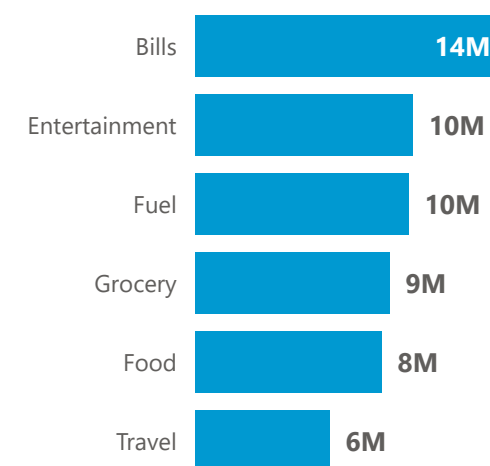
QTR Revenue and Total Trans Count



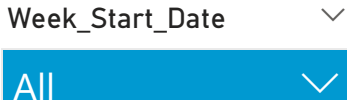

Revenue by Education Type



Revenue by Expenditure Type



Credit Card Customer Report

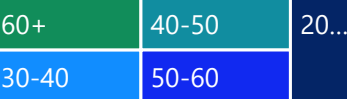


Revenue
56.5M

Total Interest
8.0M

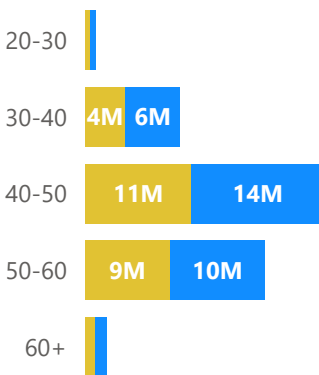
Income
587.6M

CSS
3.19

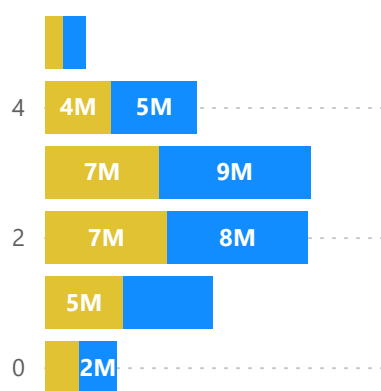


Customer_Job	Sum of Revenue	Sum of Interest_Earned	Sum of Income
Businessman	17697472	25,84,604.01	190350431
White-collar	10283124	14,64,690.92	105618475
Selfemployeed	8542826	11,41,510.40	77659931
Govt	8335534	11,82,230.84	90834727
Blue-collar	7040606	9,67,751.42	73516911
Retirees	4617448	6,41,692.22	49619308
Total	56517011	79,82,479.81	587599783

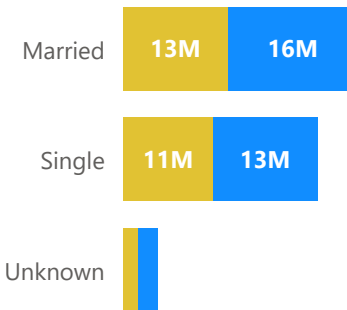
Revenue by Age Group



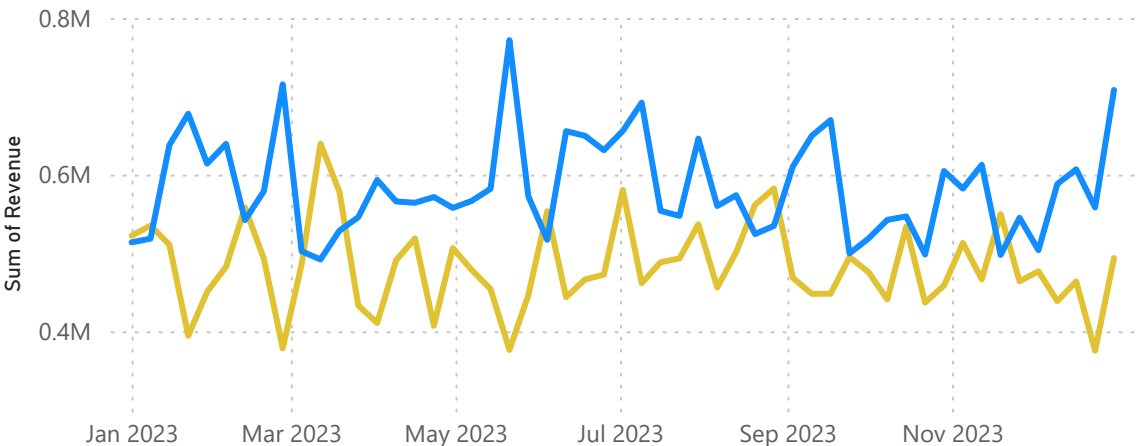
Revenue by Dependent count



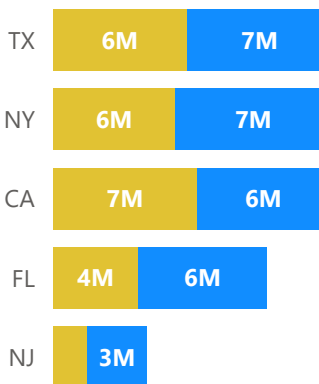
Revenue by Marital Status



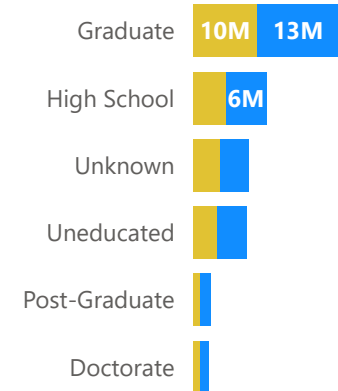
Revenue by Week



Revenue by State



Revenue by Education



Revenue by Income Group

