

Years

2019

2020

Quarter

QTR 1

QTR 3

QTR 2

QTR 4

Rank

Store 1

Store 2

Store 3

Store 4

Store 5

127.41M

Total Revenue

39.04K

Average Revenue

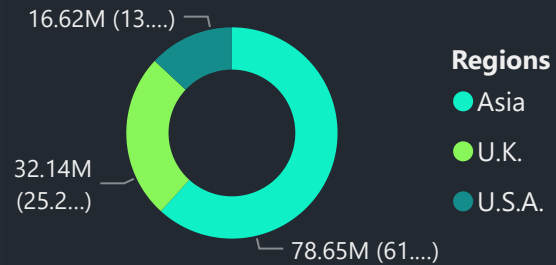
3264

Total Transaction

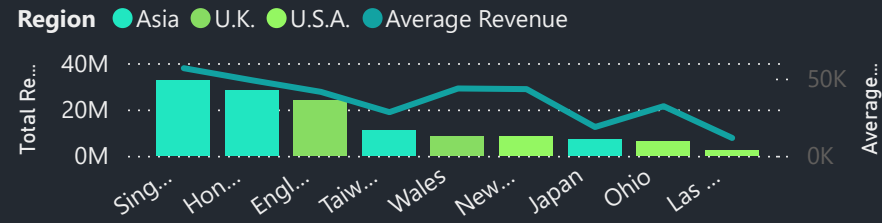
3264

Total Countries

Total Revenue by Region



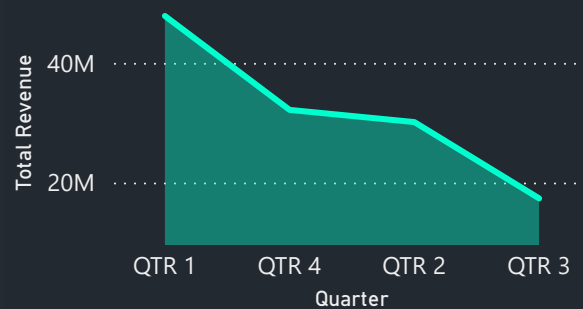
Total Revenue and Average Revenue by Country and Region



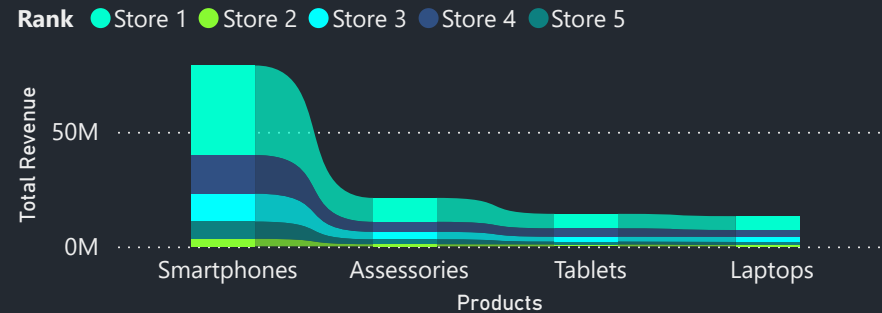
Total Revenue by Rank



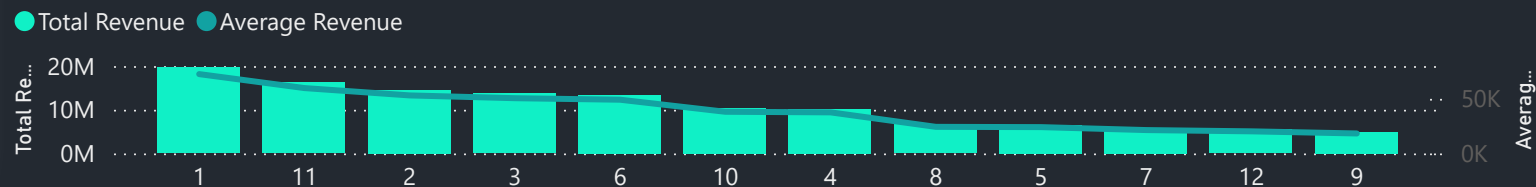
Total Revenue by Quarter



Total Revenue by Products and Rank



Total Revenue and Average Revenue by Month



Sales Reps	Total Transaction	Total Revenue
Yui M.	192	3,20
Winnie C.	192	5,63
Trevor P.	192	8,35
Toshiro T.	192	3,91
Simon W.	192	3,11
Michelle L.	192	3,38
Louis N.	192	19,00
Jason W.	192	8,31
Jansen B.	192	13,74
George C.	192	6,14
Emma J.	192	2,20
Edson L.	192	3,45
Dennis C.	192	8,64
Claire P.	192	6,93
Bryan K.	192	8,27
Total	3264	127,414