

TUGAS 4: CRUD pada Laravel
Web Penjualan Poster Kertas



Disusun Oleh:
M. Gymnastiar
2110131210004

Pemrograman Web 2 (ABKC6404)

Dosen Pengampu: Dr. Harja Santanapurba, M.Kom / Novan Alkaf B. S., S.Kom., M.T

PROGRAM STUDI PENDIDIKAN KOMPUTER
FAKULTAS KEGURUAN DAN ILMU PENDIDIKAN
UNIVERSITAS LAMBUNG MANGKURAT
2023

DAFTAR ISI

DAFTAR ISI.....	2
DESKRIPSI TUGAS	3
HASIL.....	4
A. Source Code	4
B. Antarmuka Aplikasi Web.....	34
C. Pembahasan.....	40
DAFTAR PUSTAKA	41

DESKRIPSI TUGAS

1. Pilihlah minimal satu entitas untuk dijadikan *table* pada basis data (Selain Entitas BOOK dan STUDENT) atau kumpulan table pada topik tertentu (seperti tugas mini MVC kalian)
2. Tentukan *field* untuk entitas yang anda pilih, misal *book*, *field*-nya antara lain *id*, *title*, *author*, *year*, hingga *image*.
3. Table lain yang wajib ada yaitu *table users*.
4. Contoh tampilan dapat mengacu pada halaman setelah ini.
5. *Source code* yang perlu dimasukan pada laporan yaitu bagian *route*, *model*, *views* dan *controllers* serta kode lainnya yang dibuat selain kode default Laravel.
6. Source code harus dimasukan ke github (Link disertakan pada bagian pembahasan laporan)
7. Untuk menyimpan gambar pelajari FILE STORAGE
8. Bisa membuat fitur login sendiri / fitur login yang disediakan laravel

HASIL

A. Source Code

- Route (web.php)

```
<?php

use Illuminate\Support\Facades\Route;
use App\Http\Controllers\LoginController;
use App\Http\Controllers\RegisterController;
use App\Http\Controllers\DashboardController;
use App\Http\Controllers\DataBarangController;
use App\Http\Controllers\DataPenggunaController;

/*
|-----
|
| Web Routes
|-----
|
| Here is where you can register web routes for your application.
| These
| routes are loaded by the RouteServiceProvider and all of them
| will
| be assigned to the "web" middleware group. Make something great!
|
*/

Route::get('/', function () {
    return view('welcome');
});

Route::get('/register', [RegisterController::class, 'show'])->
>name('register.show');
Route::post('/register', [RegisterController::class, 'store'])->
>name('register.store');

Route::get('/login', [LoginController::class, 'show'])->
>name('login');
Route::post('/login', [LoginController::class, 'auth'])->
>name('login.auth');

Route::group(['middleware' => ['auth']], function () {
    Route::get('/logout', [LoginController::class, 'logout'])->
>name('login.logout');
    // Route::get('/dashboard', [DashboardController::class,
    'index'])->>name('dashboard.index');
```

```

        Route::get('/dashboard', [DashboardController::class,
'showDataBarang'])->name('dashboard.showDataBarang');

        Route::group(['middleware' => ['admin']], function(){
            Route::get('/data_pengguna',
[DataPenggunaController::class, 'showDataPengguna'])->
name('dp.showDataPengguna');
            Route::post('/data_pengguna',
[DataPenggunaController::class, 'store'])->name('dp.store');
            Route::delete('/data_pengguna/{delete}',
[DataPenggunaController::class, 'destroy'])->name('dp.destroy');
            Route::get('/data_pengguna/{edit}',
[DataPenggunaController::class, 'edit'])->name('dp.edit');
            Route::put('/data_pengguna',
[DataPenggunaController::class, 'update'])->name('dp.update');

            Route::get('/data_barang', [DataBarangController::class,
'showDataBarang'])->name('db.showDataBarang');
            Route::post('/data_barang', [DataBarangController::class,
'store'])->name('db.store');
            Route::delete('/data_barang/{delete}',
[DataBarangController::class, 'destroy'])->name('db.destroy');
            Route::get('/data_barang/{edit}',
[DataBarangController::class, 'edit'])->name('db.edit');
            Route::put('/data_barang', [DataBarangController::class,
'update'])->name('db.update');

        });
    });
});

```

- Model User (User.php)

```

<?php

namespace App\Models;

// use Illuminate\Contracts\Auth\MustVerifyEmail;
use Illuminate\Database\Eloquent\Factories\HasFactory;
use Illuminate\Foundation\Auth\User as Authenticatable;
use Illuminate\Notifications\Notifiable;
use Laravel\Sanctum\HasApiTokens;

class User extends Authenticatable
{
    use HasApiTokens, HasFactory, Notifiable;

    /**

```

```

    * The attributes that are mass assignable.
    *
    * @var array<int, string>
    */
    protected $fillable = [
        'name',
        'email',
        'password',
    ];

    /**
     * The attributes that should be hidden for serialization.
     *
     * @var array<int, string>
     */
    protected $hidden = [
        'password',
        'remember_token',
    ];

    /**
     * The attributes that should be cast.
     *
     * @var array<string, string>
     */
    protected $casts = [
        'email_verified_at' => 'datetime',
    ];
}

```

- Model poster (baju.php)

```
<?php

namespace App\Models;

use Illuminate\Database\Eloquent\Factories\HasFactory;
use Illuminate\Database\Eloquent\Model;

class baju extends Model
{
    use HasFactory;

    protected $table = 'baju';
    protected $fillable = [
        'nama',
        'harga',
        'stok',
        'image',
    ];
}
```

- View Login (login.blade.php)

```
<!-- partial:index.partial.html -->
<!DOCTYPE html>
<html lang="en" >
<head>
    <meta charset="UTF-8">
    <title> Glassmorphism login Form | Nothing4us </title>

</head>
<body>
<!-- partial:index.partial.html -->
<!DOCTYPE html>
<html lang="en">
<head>

    <title>Glassmorphism login Form Tutorial in html css</title>

    <link rel="preconnect" href="https://fonts.gstatic.com">
    <link rel="stylesheet"
href="https://cdnjs.cloudflare.com/ajax/libs/font-
awesome/5.15.4/css/all.min.css">
```

```

    <link
href="https://fonts.googleapis.com/css2?family=Poppins:wght@300;500
;600&display=swap" rel="stylesheet">
    <!--Stylesheet-->
    @vite(['resources/css/login.css'])

</head>
<body>
    <div class="background">
        <div class="shape"></div>
        <div class="shape"></div>
    </div>
    <form method="post" action="{{ route('login.auth') }}">
        @csrf
        <h3>Login Here</h3>

        <label for="username">Email</label>
        <input type="text" @error('email') is-invalid
@enderror id="email" name="email" value="{{ old('email')
}}"placeholder="Email" id="username">
        @error('email')
        <div class="invalid-feedback">
            {{ $message }}
        </div>
        @enderror
        <label for="password">Password</label>
        <input type="password" @error('password') is-invalid
@enderror id="password" name="password" placeholder="Password"
id="password">
        @error('password')
        <div class="invalid-feedback">
            {{ $message }}
        </div>
        @enderror
        <button type="submit">Log In</button>
        <div class="social">
            <div class="fb"><a href="{{ route('register.show')
}}">Registrasi</a></div>
        </div>
    </form>
</body>
</html>

```

- View Register (register.blade.php)

```

<!DOCTYPE html>
<html lang="en">
<head>

    <title>Glassmorphism login Form Tutorial in html css</title>

```



```

    <link rel="preconnect" href="https://fonts.gstatic.com">
    <link rel="stylesheet"
href="https://cdnjs.cloudflare.com/ajax/libs/font-
awesome/5.15.4/css/all.min.css">
    <link
href="https://fonts.googleapis.com/css2?family=Poppins:wght@300;500
;600&display=swap" rel="stylesheet">
    <!--Stylesheet-->
    @vite(['resources/css/register.css'])
</head>
<body>
    <div class="background">
        <div class="shape"></div>
        <div class="shape"></div>
    </div>
    <form method="post" action="{{ route('register.store') }}">
        @csrf
        <h3>Register Here</h3>

        <label for="username">Username</label>
        <input type="text" placeholder="Name" @error('namaInput')
is-invalid @enderror id="namaInput" name="namaInput" value="{{
old('namaInput') }}">
        @error('namaInput')
        <div class="invalid-feedback">
            {{ $message }}
        </div>
        @enderror

        <label for="username">Email</label>
        <input type="text" placeholder="Email" @error('emailInput')
is-invalid @enderror id="emailInput" name="emailInput" value="{{
old('emailInput') }}">
        @error('emailInput')
        <div class="invalid-feedback">
            {{ $message }}
        </div>
        @enderror

        <label for="password">Password</label>
        <input type="password" placeholder="Password"
@error('passwordInput') is-invalid @enderror id="passwordInput"
name="passwordInput">
        @error('passwordInput')
        <div class="invalid-feedback">
            {{ $message }}
        </div>
        @enderror

        <label for="password">Konfirmasi</label>

```

```

        <input type="password" placeholder="Konfirmasi"
@error('passwordInput_confirmation') is-invalid @enderror
id="passwordInput_confirmation" name="passwordInput_confirmation">
        @error('passwordInput_confirmation')
        <div class="invalid-feedback">
            {{ $message }}
        </div>
        @enderror

        <button type="submit">Submit</button>
    </form>
</body>
</html>
<!-- partial -->

```

- Views Dashboard (dashboard.blade.php)

```

<!DOCTYPE html>
<html lang="en">

<head>
    <meta charset="UTF-8">
    <meta name="viewport" content="width=device-width, initial-
scale=1.0">

    <!-- Boxicons -->
    <link
href='https://unpkg.com/boxicons@2.0.9/css/boxicons.min.css'
rel='stylesheet'>
    <!-- CSS -->
    @vite(['resources/css/dashboard.css', 'resources/js/home.js'])
    <title>Tapasan</title>
</head>

<body>

    <!-- SIDEBAR -->
    <section id="sidebar">
        <h1 style="padding:30px; color:rgb(18, 18, 247);">Halo {{
Auth::user()->name }}</h1>
        <ul class="side-menu top">
            <li>
                <a href="{{ route('dashboard.showDataBarang') }}"
class="active">
                    <i class='bx bxs-dashboard'></i>
                    <span class="text">Dashboard</span>
                </a>
            </li>
            <li>
                <a href="#mp">
                    <i class='bx bxs-shopping-bag-alt'></i>
                    <span class="text">Metal Poster</span>
                </a>
            </li>
            <li>@can('admin')
                <a href="{{ route('dp.showDataPengguna') }}">
                    <i class='bx bxs-group'></i>
                    <span class="text">Data Pengguna</span>
                </a>
            @endcan
            </li>
            <li>@can('admin')
                <a href="{{ route('db.showDataBarang') }}">

```

```

        <i class='bx bxs-message-dots'></i>
        <span class="text">Data Barang</span>
    </a>
    @endcan
</li>
</ul>
<ul class="side-menu">
    <li>
        <a href="{{ route('login.logout') }}"
class="logout">
            <i class='bx bxs-log-out-circle'></i>
            <span class="text">Logout</span>
        </a>
    </li>
</ul>
</section>
<section id="content">
    <!-- NAVBAR -->
    <nav>
        <i class='bx bx-menu'></i>
        <a href="#" class="nav-link">Dudu-Store</a>
        <form action="#">
            <div class="form-input">
                <input type="search" placeholder="Search...">
                <button type="submit" class="search-btn"><i
class='bx bx-search'></i></button>
            </div>
        </form>
        <input type="checkbox" id="switch-mode" hidden>
        <label for="switch-mode" class="switch-mode"></label>
        <a href="#" class="notification">
            <i class='bx bxs-bell'></i>
            <span class="num">8</span>
        </a>
        <a href="#" class="profile">
            <img src="">
        </a>
    </nav>
    <main>
        <div class="head-title">
            <div class="left">
                <h1 id="mp">Metal Poster</h1>
                <ul class="breadcrumb">
                    <li>
                        <a href="{{
route('dashboard.showDataBarang') }}">Dashboard</a>
                    </li>
                    <li><i class='bx bx-chevron-
right'></i></li>
                </ul>
            </div>

```

```

        </div>
    </div>
    <table>
        <div class="conten1">
            @foreach ($baju as $bajuu)
                <div class="card1">
                    </td>
                    <h4>Nama : {{ $bajuu->nama }}</h4>
                    <h4>Stok : {{ $bajuu->stok }}</h4>
                    <h4>Harga : Rp.{{ $bajuu->harga }}</h4>
                    <button class="btn btn-primary" style="padding:
8px; margin-top:10px;">CheckOut</button>
                </div>
            @endforeach
        </div>
    </table>
</main>

</section>
<!-- CONTENT -->

<script src="home.js"></script>
</body>

</html>

```

- Views Tambah Data Pengguna
Menggunakan Pop Up Javascript

- Views Edit Data Pengguna (edit_pengguna.blade.php)

```
<!DOCTYPE html>
<html lang="en">

<head>
    <meta charset="UTF-8">
    <meta name="viewport" content="width=device-width, initial-
scale=1.0">

    <!-- Boxicons -->
    <link
href='https://unpkg.com/boxicons@2.0.9/css/boxicons.min.css'
rel='stylesheet'>
    <!-- CSS -->
    @vite(['resources/css/crud-
petugas.css', 'resources/js/home.js'])
    <title>Tapasan</title>
</head>

<body>

    <!-- SIDEBAR -->
    <section id="sidebar">
        <h1 style="padding:30px; color:rgb(18, 18, 247);">Halo {{
Auth::user()->name }}</h1>
        <ul class="side-menu top">
            <li>
                <a href="{{ route('dashboard.showDataBarang') }}"
class="active">
                    <i class='bx bxs-dashboard'></i>
                    <span class="text">Dashboard</span>
                </a>
            </li>
            <li>
                <a href="{{ route('dashboard.showDataBarang') }}">
                    <i class='bx bxs-shopping-bag-alt'></i>
                    <span class="text">Metal Poster</span>
                </a>
            </li>
            <li>@can('admin')
                <a href="{{ route('dp.showDataPengguna') }}">
                    <i class='bx bxs-group'></i>
                    <span class="text">Data Pengguna</span>
                </a>
            @endcan
        </ul>
    </section>
</body>
</html>
```

```

        </li>
        <li>@can('admin')
            <a href="{{ route('db.showDataBarang') }}">
                <i class='bx bxs-message-dots'></i>
                <span class="text">Data Barang</span>
            </a>
        @endcan
    </li>
</ul>
<ul class="side-menu">
    <li>
        <a href="{{ route('login.logout') }}"
class="logout">
            <i class='bx bxs-log-out-circle'></i>
            <span class="text">Logout</span>
        </a>
    </li>
</ul>
</section>
<section id="content">
    <!-- NAVBAR -->
    <nav>
        <i class='bx bx-menu'></i>
        <a href="#" class="nav-link">Dudu-Store</a>
        <form action="#">
            <div class="form-input">
                <input type="search" placeholder="Search...">
                <button type="submit" class="search-btn"><i
class='bx bx-search'></i></button>
            </div>
        </form>
        <input type="checkbox" id="switch-mode" hidden>
        <label for="switch-mode" class="switch-mode"></label>
        <a href="#" class="notification">
            <i class='bx bxs-bell'></i>
            <span class="num">8</span>
        </a>
        <a href="#" class="profile">
            <img src="">
        </a>
    </nav>
    <main>
        <div class="bungkusan">
            <div class="card-conten">
                <form method="post" action="{{
route('dp.update') }}">
                    @csrf
                    <h3>Edit Data</h3>
                    <table>
                        <tr>

```

```

        <td><label for="id">Id</label></td>
        <td><input type="number" id="id"
name="id" readonly value="{{ $users->id }}"></td>
    </tr>
    <tr>
        <td><label
for="namaInput">Nama</label></td>
        <td><input type="text" id="namaInput"
name="namaInput" value="{{ $users->name }}"></td>
    </tr>
    <tr>
        <td><label
for="emailInput">Email</label></td>
        <td><input type="text" id="emailInput"
name="emailInput" value="{{ $users->email }}"></td>
    </tr>
    <tr>
        <td><label
for="passwordInput">Password</label></td>
        <td><input type="password"
id="passwordInput" name="passwordInput" value="{{ $users-
>password }}"></td>
    </tr>
    <tr>
        <td><label
for="is_adminInput">Level</label></td>
        <td><select type="radio"
id="is_adminInput" name="is_adminInput" value="{{ $users-
>is_admin }}" >
            <option value=0>
pengguna</option>
            <option value=1> Admin</option>
        </select>
    </td>
    </tr>
    <tr>
        <td><td></td>
        <td><input type="submit" value="Submit"
name="submit" id="btnEdit" class="btn">
    </td>
    </tr>
</table>
</form>
</div>
</div>
</main>

</section>

```



```
    <!-- CONTENT -->  
</body>  
  
</html>
```

- Views Data Barang (data_barang.blade.php)

```

<!DOCTYPE html>
<html lang="en">

<head>
    <meta charset="UTF-8">
    <meta name="viewport" content="width=device-width, initial-
scale=1.0">

    <!-- Boxicons -->
    <link
href='https://unpkg.com/boxicons@2.0.9/css/boxicons.min.css'
rel='stylesheet'>
    <!-- CSS -->
    @vite(['resources/css/crud-
barang.css', 'resources/js/data_barang.js'])
    <title>Tapasan</title>
</head>

<body>

    <!-- SIDEBAR -->
    <section id="sidebar">
        <h1 style="padding:30px; color:rgb(18, 18, 247);">Halo {{
Auth::user()->name }}</h1>
        <ul class="side-menu top">
            <li>
                <a href="{{ route('dashboard.showDataBarang') }}">
                    <i class='bx bxs-dashboard'></i>
                    <span class="text">Dashboard</span>
                </a>
            </li>
            <li>
                <a href="{{ route('dashboard.showDataBarang') }}">
                    <i class='bx bxs-shopping-bag-alt'></i>
                    <span class="text">Metal Poster</span>
                </a>
            </li>
            <li>@can('admin')
                <a href="{{ route('dp.showDataPengguna') }}">
                    <i class='bx bxs-group'></i>
                    <span class="text">Data Pengguna</span>
                </a>
            @endcan
            </li>
            <li class="active">@can('admin')

```

```

        <a href="{{ route('db.showDataBarang') }}">
            <i class='bx bxs-message-dots'></i>
            <span class="text">Data Barang</span>
        </a>
        @endcan
    </li>
</ul>
<ul class="side-menu">
    <li>
        <a href="{{ route('login.logout') }}"
class="logout">
            <i class='bx bxs-log-out-circle'></i>
            <span class="text">Logout</span>
        </a>
    </li>
</ul>
</section>
<section id="content">
    <!-- NAVBAR -->
    <nav>
        <i class='bx bx-menu'></i>
        <a href="#" class="nav-link">Dudu-Store</a>
        <form action="#">
            <div class="form-input">
                <input type="search" placeholder="Search...">
                <button type="submit" class="search-btn"><i
class='bx bx-search'></i></button>
            </div>
        </form>
        <input type="checkbox" id="switch-mode" hidden>
        <label for="switch-mode" class="switch-mode"></label>
        <a href="#" class="notification">
            <i class='bx bxs-bell'></i>
            <span class="num">8</span>
        </a>
        <a href="#" class="profile">
            <img src="">
        </a>
    </nav>
    <main>
        <div class="head-title">
            <div class="left">
                <h1 id="transaksi">Data T-Shirt</h1>
                <ul class="breadcrumb">
                    <li>
                        <a href="#">Data</a>
                    </li>
                    <li><i class='bx bx-chevron-
right'></i></li>
                    <li>

```

```

<a class="active"
href="#">Transaksi</a>
    </li>
</ul>
</div>
</div>
<div class="table-data">
    <div class="tambah-datapenju">
        <button class="btn" id="btnTambahBaju">Tambah
Data</button>

        <div id="myModal2" class="modal">
            <div class="modal-content">
                <span class="close">&times;</span>

                <div class="inputModal">
                    <form method="post" action="{{
route('db.store') }}" enctype="multipart/form-data">
                        @csrf
                        <h3 id="judulModal">Tambah
Data</h3>

                        <table>
                            <tr>
                                <td><label
for="namaInput">Nama</label></td>
                                <td><input type="text"
name="namaInput" id="namaInput"></td>
                            </tr>
                            <tr>
                                <td><label
for="hargaInput">Harga</label></td>
                                <td><input type="number"
name="hargaInput" id="hargaInput"></td>
                            </tr>
                            <tr>
                                <td><label
for="stokInput">Stok</label></td>
                                <td><input type="number"
name="stokInput" id="stokInput"></td>
                            </tr>
                            <tr>
                                <td><label
for="image">Gambar</label></td>
                                <td><input type="file"
name="image" id="image"></td>
                            </tr>
                            <tr>
                                <td></td>
                                <td><input type="submit"
value="Submit" name="submit" id="submit" class="btn">

```

```

        </td>
    </tr>
</table>
</form>
</div>
</div>
</div>
</div>
</div>

<div class="order">
    <table>
        <thead>
            <tr>
                <th>No</th>
                <th>Nama</th>
                <th>Harga</th>
                <th>Stok</th>
                <th>Gambar</th>
                <th>Action</th>
            </tr>
        </thead>
        <tbody>
            @php
            $n= 1;
            @endphp
            @foreach ($baju as $bajuu)
            <tr>
                <th scope="row">{{ $n }}</th>
                <td><h3>{{ $bajuu->nama
            </h3></td>
                <td><h3>Rp.{{ $bajuu->harga
            </h3></td>
                <td><h3>{{ $bajuu->stok}}</h3></td>
                <td></td>
                <td style="display: grid; gap:10px;
            grid-template-column:300px 300px;">
                    <div>
                        <a href="{{
            route('db.edit', $bajuu->id) }}" class="btn btn-primary">Edit</a>
                    </div>
                    <div>
                        <form action="{{
            route('db.destroy',$bajuu->id) }}" method="POST" class="d-inline">
                            @csrf
                            @method('DELETE')
                            <button class="btn btn-
            danger" style="background-color: red;" onclick="confirm('Anda yakin
            akan menghapus data ini?')">Hapus</button>
                        </form>
                    </div>
                </td>
            </tr>
            @endforeach
        </tbody>
    </table>
</div>

```

```

        </div>
    </td>
</tr>
<@php
    $n++;
@endphp
@endforeach
</tbody>
</table>
</div>
</main>
</section>
<!-- CONTENT -->
</body>

</html>

```

- Views Tambah Data Barang
Menggunakan Pop Up Javascript

- Views Edit Data poster (edit_poster.blade.php)

```

<!DOCTYPE html>
<html lang="en">

<head>
    <meta charset="UTF-8">
    <meta name="viewport" content="width=device-width, initial-
scale=1.0">

    <!-- Boxicons -->
    <link
href='https://unpkg.com/boxicons@2.0.9/css/boxicons.min.css'
rel='stylesheet'>
    <!-- CSS -->
    @vite(['resources/css/crud-
petugas.css', 'resources/js/home.js'])
    <title>Tapasan</title>
</head>

<body>

    <!-- SIDEBAR -->
    <section id="sidebar">
        <h1 style="padding:30px; color:rgb(18, 18, 247);">Halo {{
Auth::user()->name }}</h1>
        <ul class="side-menu top">
            <li>

```

```

        <a href="{{ route('dashboard.showDataBarang') }}"
class="active">
            <i class='bx bxs-dashboard'></i>
            <span class="text">Dashboard</span>
        </a>
    </li>
    <li>
        <a href="{{ route('dashboard.showDataBarang') }}">
            <i class='bx bxs-shopping-bag-alt'></i>
            <span class="text">Metal Poster</span>
        </a>
    </li>
    <li>@can('admin')
        <a href="{{ route('dp.showDataPengguna') }}">
            <i class='bx bxs-group'></i>
            <span class="text">Data Pengguna</span>
        </a>
    @endcan
    </li>
    <li>@can('admin')
        <a href="{{ route('db.showDataBarang') }}">
            <i class='bx bxs-message-dots'></i>
            <span class="text">Data Barang</span>
        </a>
    @endcan
    </li>
</ul>
<ul class="side-menu">
    <li>
        <a href="{{ route('login.logout') }}"
class="logout">
            <i class='bx bxs-log-out-circle'></i>
            <span class="text">Logout</span>
        </a>
    </li>
</ul>
</section>
<section id="content">
    <!-- NAVBAR -->
    <nav>
        <i class='bx bx-menu'></i>
        <a href="#" class="nav-link">Dudu-Store</a>
        <form action="#">
            <div class="form-input">
                <input type="search" placeholder="Search...">
                <button type="submit" class="search-btn"><i
class='bx bx-search'></i></button>
            </div>
        </form>
        <input type="checkbox" id="switch-mode" hidden>
        <label for="switch-mode" class="switch-mode"></label>
    </nav>

```

```

        <a href="#" class="notification">
            <i class='bx bxs-bell'></i>
            <span class="num">8</span>
        </a>
        <a href="#" class="profile">
            <img src="">
        </a>
    </nav>
    <main>
        <div class="bungkusan">
            <div class="card-conten">
                <form method="post" action="{{
route('db.store') }}" enctype="multipart/form-data">
                    @csrf
                    <h3>Edit Data</h3>
                    <table>
                        <tr>
                            <td><label for="id">Id</label></td>
                            <td><input type="number" id="id"
name="id" readonly value="{{ $baju->id }}"></td>
                        </tr>
                        <tr>
                            <td><label
for="namaInput">Nama</label></td>
                            <td><input type="text" id="namaInput"
name="namaInput" value="{{ $baju->nama }}"></td>
                        </tr>
                        <tr>
                            <td><label
for="hargaInput">Harga</label></td>
                            <td><input type="number"
id="hargaInput" name="hargaInput" value="{{ $baju->harga }}"></td>
                        </tr>
                        <tr>
                            <td><label
for="stokInput">Stok</label></td>
                            <td><input type="number" id="stokInput"
name="stokInput" value="{{ $baju->stok }}"></td>
                        </tr>
                        <tr>
                            <td><label
for="image">Image</label></td>
                            <td><input type="file" id="image"
name="image"></td>
                        </tr>
                        <tr>
                            <td></td>
                            <td><input type="submit" value="Submit"
name="submit" id="submit" class="btn">
                        </td>
                    </tr>
                </table>
            </div>
        </div>
    </main>

```



```
        </table>
      </form>
    </div>
  </div>

</main>

</section>
<!-- CONTENT -->
</body>

</html>
```

- Controller Login (LoginController.php)

```
<?php

namespace App\Http\Controllers;

use Illuminate\Http\Request;
use Illuminate\Routing\Controller;
use Illuminate\Support\Facades\Auth;
use Illuminate\Http\RedirectResponse;

class LoginController extends Controller
{
    public function show()
    {
        return view('login');
    }

    public function auth(Request $request): RedirectResponse
    {
        $credentials = $request->validate([
            'email' => 'required|email',
            'password' => 'required'
        ]);

        if (Auth::attempt($credentials, $request->checkRemember())) {
            $request->session()->regenerate();
            return redirect()-
>intended('dashboard.showDataBarang');
        }

        return back()->withErrors([
            'email' => 'Tidak ada akun yang cocok dengan inputan
anda'
        ])->onlyInput('email');
    }

    public function logout(Request $request): RedirectResponse
    {
        Auth::logout();
        $request->session()->invalidate();
        $request->session()->regenerateToken();

        return redirect()->route('login');
    }
}
```

```
}
```

- Controller Register (RegisterController.php)

```
<?php

namespace App\Http\Controllers;

use App\Models\User;
use Illuminate\Http\Request;
use Illuminate\Routing\Controller;
use Illuminate\Support\Facades\Hash;
use Illuminate\Http\RedirectResponse;

class RegisterController extends Controller
{
    public function show()
    {
        return view('register');
    }

    public function store(Request $request): RedirectResponse
    {
        $validator = $request->validate([
            'namaInput' => 'required',
            'emailInput' => 'required|email',
            'passwordInput' => 'required|min:8|confirmed',
        ]);

        $query = User::create([
            'name' => $request->namaInput,
            'email' => $request->emailInput,
            'password' => Hash::make($request->passwordInput)
        ]);

        if ($query) {
            return redirect()->route('login');
        }else{
            return redirect()->back();
        }
    }
}
```

- Controller Data Pengguna (DataPenggunaController.php)

```
<?php

namespace App\Http\Controllers;
use App\Models\User;
use Illuminate\Http\Request;
use Illuminate\Routing\Controller;
use Illuminate\Support\Facades\DB;

class DataPenggunaController extends Controller
{

    public function index()
    {
        return view('data_pengguna');
    }

    public function create()
    {
        return view('data_pengguna');
    }

    public function showDataPengguna()
    {
        $data['users'] = User::all();

        return view('data_pengguna',$data);
    }

    public function store(Request $request)
    {
        $namaInput = $request->input('namaInput');
        $emailInput = $request->input('emailInput');
        $passwordInput = $request->input('passwordInput');
        $is_adminInput = $request->input('is_adminInput');

        // dd($request->input(''));

        $query = DB::table('users')->insert([
            'name' => $namaInput,
```

```

        'email' => $emailInput,
        'password' => $passwordInput,
        'is_admin' => $is_adminInput
    ]);

    if ($query) {
        return redirect()->route('dp.showDataPengguna')-
>with('success', 'Data Berhasil Ditambahkan');
    } else {
        return redirect()->route('dp.showDataPengguna')-
>with('failed', 'Data Gagal Ditambahkan');
    }
}

public function destroy(int $id)
{
    $query = DB::table('users')->where('id', $id)->delete();

    if ($query) {
        return redirect()->route('dp.showDataPengguna')-
>with('success', 'Data Berhasil Dihapus');
    } else {
        return redirect()->route('dp.showDataPengguna')-
>with('failed', 'Data Gagal Dihapus');
    }
}

public function edit(int $id)
{
    $data['users'] = DB::table('users')->where('id', $id)-
>first();

    return view('edit_pengguna', $data);
}

public function update(Request $request, int $id)
{
    $namaInput = $request->input('namaInput');
    $emailInput = $request->input('emailInput');
    $passwordInput = $request->input('passwordInput');
    $is_adminInput = $request->input('is_adminInput');

```

```

        $query = DB::table('users')->where('id', $id)->update([
            'name' => $namaInput,
            'email' => $emailInput,
            'password' => $passwordInput,
            'is_admin' => $is_adminInput
        ]);

        if ($query) {
            return redirect()->route('dp.showDataPengguna')-
>with('success', 'Data Berhasil Diupdate');
        } else {
            return redirect()->route('dp.showDataPengguna')-
>with('failed', 'Data Gagal Diupdate');
        }
    }

    // batas data pengguna
}

```

- Controller Data Barang (DataBarangController.php)

```

<?php

namespace App\Http\Controllers;

use App\Models\baju;
use Illuminate\Http\Request;
use Illuminate\Routing\Controller;
use Illuminate\Support\Facades\DB;

class DataBarangController extends Controller
{
    public function index()
    {
        return view('data_barang');
    }
    public function create()
    {
        return view('data_barang');
    }

    public function showDataBarang()

```

```

{
    $data['baju'] = baju::all();

    return view('data_barang',$data);
}

public function store(Request $request)
{
    $request->validate([
        'namaInput' => 'required',
        'hargaInput' => 'required',
        'stokInput' => 'required',
        'image' =>
'required|image|max:10000|:jpg,png,webp,jpeg,gif,svg',
    ]);

    if($request->file('image')){
        $validateDate['image']=$request->file('image')->store('images');
    }

    $namaInput = $request->input('namaInput');
    $hargaInput = $request->input('hargaInput');
    $stokInput = $request->input('stokInput');
    $image = $request->file('image')->store('images');

    // dd($request->input(''));

    $query = DB::table('baju')->insert([
        'nama' => $namaInput,
        'harga' => $hargaInput,
        'stok' => $stokInput,
        'image' => $image,
    ]);

    if ($query) {
        return redirect()->route('db.showDataBarang')->with('success', 'Data Berhasil Ditambahkan');
    } else {
        return redirect()->route('db.showDataBarang')->with('failed', 'Data Gagal Ditambahkan');
    }
}

```

```

    public function destroy(int $id)
    {
        $query = DB::table('baju')->where('id', $id)->delete();

        if ($query) {
            return redirect()->route('db.showDataBarang')-
>with('success', 'Data Berhasil Dihapus');
        } else {
            return redirect()->route('db.showDataBarang')-
>with('failed', 'Data Gagal Dihapus');
        }
    }

    public function edit(int $id)
    {
        $data['baju'] = DB::table('baju')->where('id', $id)-
>first();

        return view('edit_poster', $data);
    }

    public function update(Request $request, int $id)
    {
        ddd($request);
        $request->validate([
            'namaInput' => 'required',
            'hargaInput' => 'required',
            'stokInput' => 'required',
            'image' =>
'required|image|max:10000|:jpg,png,webp,jpeg,gif,svg',
        ]);

        if($request->file('image')){
            $validateDate['image']=$request->file('image')-
>store('images');
        }

        $namaInput = $request->input('namaInput');
        $hargaInput = $request->input('hargaInput');
        $stokInput = $request->input('stokInput');
        $image = $request->file('image')->store('images');

        $query = DB::table('baju')->where('id', $id)->update([

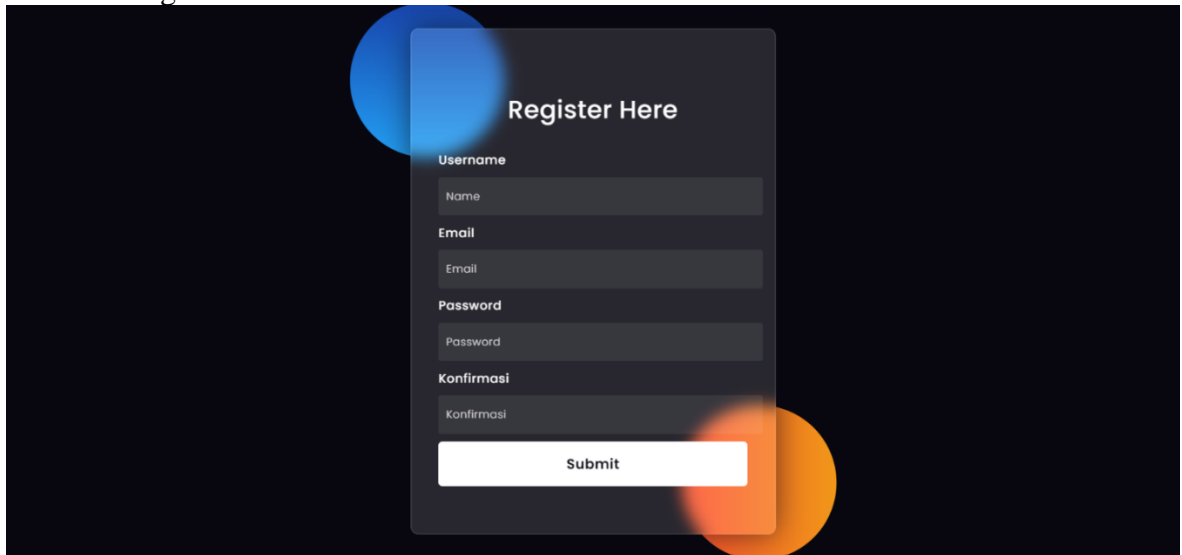
```



```
        'name' => $namaInput,  
        'harga' => $hargaInput,  
        'stok' => $stokInput,  
        'image' => $image  
    ]);  
  
    if ($query) {  
        return redirect()->route('db.showDataBarang')-  
>with('success', 'Data Berhasil Diupdate');  
    } else {  
        return redirect()->route('db.showDataBarang')-  
>with('failed', 'Data Gagal Diupdate');  
    }  
}
```

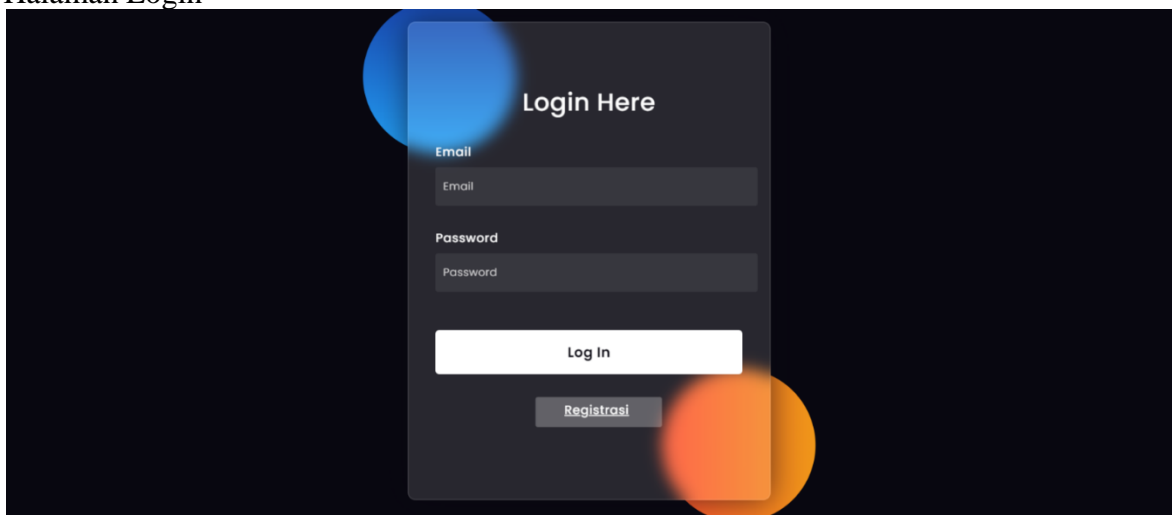
B. Antarmuka Aplikasi Web

- Halaman Register



A screenshot of a web application interface for a registration page. The background is dark blue with two large, semi-transparent circles, one blue and one orange. In the center, there is a dark gray rectangular form titled "Register Here" in white text. The form contains five input fields: "Username" (with a sub-label "Name"), "Email", "Password", and "Konfirmasi" (with a sub-label "Konfirmasi"). Each input field has a light gray border and placeholder text. Below the input fields is a white rectangular button with the text "Submit" in black.

- Halaman Login



A screenshot of a web application interface for a login page. The background is dark blue with two large, semi-transparent circles, one blue and one orange. In the center, there is a dark gray rectangular form titled "Login Here" in white text. The form contains two input fields: "Email" and "Password". Each input field has a light gray border and placeholder text. Below the input fields is a white rectangular button with the text "Log In" in black. Below the "Log In" button is a smaller, gray rectangular button with the text "Registrasi" in white.

- Halaman Dashboard

Halo Agimdudu


- Dashboard
- Metal Poster
- Data Pengguna
- Data Barang
- Logout

Dudu-Store

Search...

Metal Poster


Dashboard >



**SQUIDWARD
DAN KETENANGAN**

Nama : Ketenangan
Stok : 2
Harga : Rp.200000


Check Out



**BUBBLE
BASS**

Nama : Bubble Bass
Stok : 3
Harga : Rp.300000


Check Out



**JKHUNA
LAGUNA**

Nama : Jkhuna Laguna
Stok : 1
Harga : Rp.400000


Check Out



**HANDSOME
SQUIDWARD**

Nama : Handsome
Stok : 2
Harga : Rp.700000


Check Out



**SMITTY
WERBEN
JAGER MAN
JENSEN**

Nama : Smitty Werben
Stok : 1
Harga : Rp.1000000


Check Out



**THE HASH
SLINGING
SLASHER**

Nama : The Hash Slinging
Stok : 2
Harga : Rp.500000


Check Out



**TATTLETALE
STRANGLER**

Nama : Strangler
Stok : 6
Harga : Rp.300000

Check Out



**ZEUS
SI DEWA
GITAR**

Nama : Zeus
Stok : 35
Harga : Rp.200000

Check Out

Jika masuk *Data Pengguna sebagai (admin)*

Halo Agimdudu

Dashboard

Metal Poster

Data Pengguna

Data Barang

Logout

Dudu-Store

Search...

Data Pengguna

Tambah Data

No	Nama	Email	Level	Action
1	aji	aji@gmail.com	Pelanggan	<div>Edit</div> <div>Hapus</div>
2	Agimdudu	agimduduu@gmail.com	Admin	<div>Edit</div> <div>Hapus</div>
3	udin	udin@gmail.com	Pelanggan	<div>Edit</div> <div>Hapus</div>
4	udin	udin@gmail.com	Pelanggan	<div>Edit</div> <div>Hapus</div>
5	udin	udin@gmail.com	Pelanggan	<div>Edit</div> <div>Hapus</div>
6	efefwe	agimduduu@gmail.com	Pelanggan	<div>Edit</div> <div>Hapus</div>
7	efefwe	agimduduu@gmail.com	Pelanggan	<div>Edit</div> <div>Hapus</div>
8	iu	agimduduu@gmail.com	Pelanggan	<div>Edit</div> <div>Hapus</div>
9	iu	agimduduu@gmail.com	Pelanggan	<div>Edit</div> <div>Hapus</div>
10	iusgse	agimduduu@gmail.com	Pelanggan	<div>Edit</div> <div>Hapus</div>
11	iusgse	agimduduu@gmail.com	Pelanggan	<div>Edit</div> <div>Hapus</div>

- Jika mengklik tombol tambah data di halaman data pengguna

The screenshot shows a web application interface for 'Halo Agimdudu'. The left sidebar contains navigation links: Dashboard, Metal Poster, Data Pengguna (highlighted), Data Barang, and Logout. The main content area is titled 'Data Pengguna' and shows a table with user data. A modal form titled 'Tambah Data' is open, allowing the addition of a new user. The form includes input fields for Nama, Email, Password, and a dropdown for Level (currently set to 'pengguna'). A 'Submit' button is at the bottom of the form. The table below the form shows a single user with ID 2, Name Agimdudu, Email agimduduu@gmail.com, and Role Admin. Action buttons for Edit and Hapus are visible for this user.

ID	Nama	Email	Level	Aksi
2	Agimdudu	agimduduu@gmail.com	Admin	Edit Hapus

- Halaman Edit Data Pengguna (Hanya admin yang dapat mengakses)

The screenshot shows the 'Edit Data' form for a user. The form is titled 'Edit Data' and is displayed in a blue modal box. It includes input fields for Id, Nama, Email, Password, and a dropdown for Level (currently set to 'pengguna'). A 'Submit' button is at the bottom of the form. The background shows the same sidebar and table as the previous screenshot, but the 'Tambah Data' form is not visible.

- Halaman Data Barang (Hanya admin yang dapat mengakses)

Halo Agimdudu

Dashboard

Metal Poster

Data Pengguna

Data Barang

Logout









Dudu-Store

Search...

Data T-Shirt

Data > Transaksi

Tambah Data

No	Nama	Harga	Stok	Gambar	Action
1	Ketenangan	Rp.200000	2		<div>Edit</div> <div>Hapus</div>
2	Bubble Bass	Rp.300000	3		<div>Edit</div> <div>Hapus</div>
3	Jkhuna Laguna	Rp.400000	1		<div>Edit</div> <div>Hapus</div>
4	Handsome	Rp.700000	2		<div>Edit</div> <div>Hapus</div>
5	Smitty Werben	Rp.1000000	1		<div>Edit</div> <div>Hapus</div>
6	The Hash Slinging	Rp.500000	2		<div>Edit</div> <div>Hapus</div>
7	Strangler	Rp.300000	6		<div>Edit</div> <div>Hapus</div>
8	Zeus	Rp.200000	35		<div>Edit</div> <div>Hapus</div>

- Halaman Tambah Data Barang (Hanya admin yang dapat mengakses)

The screenshot shows the 'Data T-Shirt' page with a sidebar on the left containing links to Dashboard, Metal Poster, Data Pengguna, Data Barang (highlighted), and Logout. The main content area has a header 'Data T-Shirt' and a breadcrumb 'Data > Transaksi'. A modal titled 'Tambah Data' is open, containing input fields for Nama, Harga, and Stok, and a file upload field for Gambar. A 'Submit' button is at the bottom of the modal. To the right of the modal is an 'Action' column with 'Edit' and 'Hapus' buttons. Below the modal, a table lists items, with the first visible row being '2 Bubble Bass' with a price of 'Rp.300000' and a stock of '3', accompanied by a small image of a green frog.

- Halaman Edit Data Barang (Hanya admin yang dapat mengakses)

The screenshot shows the 'Edit Data' modal in the 'Data T-Shirt' section. The sidebar is identical to the previous screenshot. The modal contains input fields for Id (16), Nama (Ketenangan), Harga (200000), and Stok (2), along with a file upload field for Image. A 'Submit' button is at the bottom of the modal. The background shows a table with the same '2 Bubble Bass' item.

C. Pembahasan

a) Registrasi dan Login

Jika pengguna belum melakukan login, maka pengguna akan diarahkan ke halaman login. Jika pengguna belum pernah login (data belum tersimpan) maka registrasi terlebih dahulu di halaman register. Pengguna diminta memasukkan nama dan data lainnya.

b) Dashboard

Setelah berhasil masuk, maka pengguna akan masuk ke halaman home, akan tampil ucapan halo nama pengguna. Pada halaman ini terdapat gambar dan harga stok dll.

Terdapat juga navbar yang menyimpan menu Data Pengguna dan Data poster yang dimana terdapat CRUD untuk mengubah, menghapus, dan menambah data. Jika pengguna masuk sebagai *pelanggan*, maka menu navbar tidak muncul karena yang dapat mengakses halaman tersebut hanya admin

c) Fitur tombol tambah data

Saya menggunakan javascript dan DOM untuk menampilkan pop up yang akan mengambil inputan admin yg value nya akan di tambahkan ke database.

Berikut link github mengenai source code saya:

DAFTAR PUSTAKA

Galih, S. (Director). (2021). *Belajar Laravel 8 / 21. Upload image [Motion Picture]* [Motion Picture].

Sudandi, A. (Director). (2022). *Tutorial Membuat Responsive Sidebar MENU dengan HTML CSS JAVASCRIPT* [Motion Picture].