
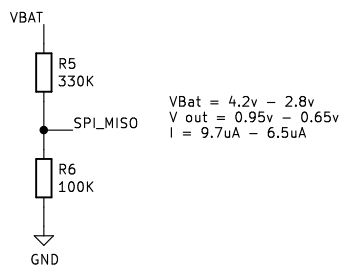


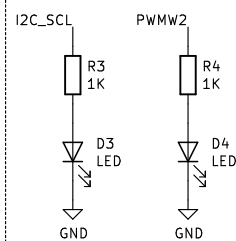
Shield Connection



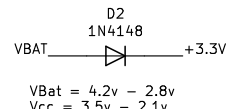
VBAT Sensing



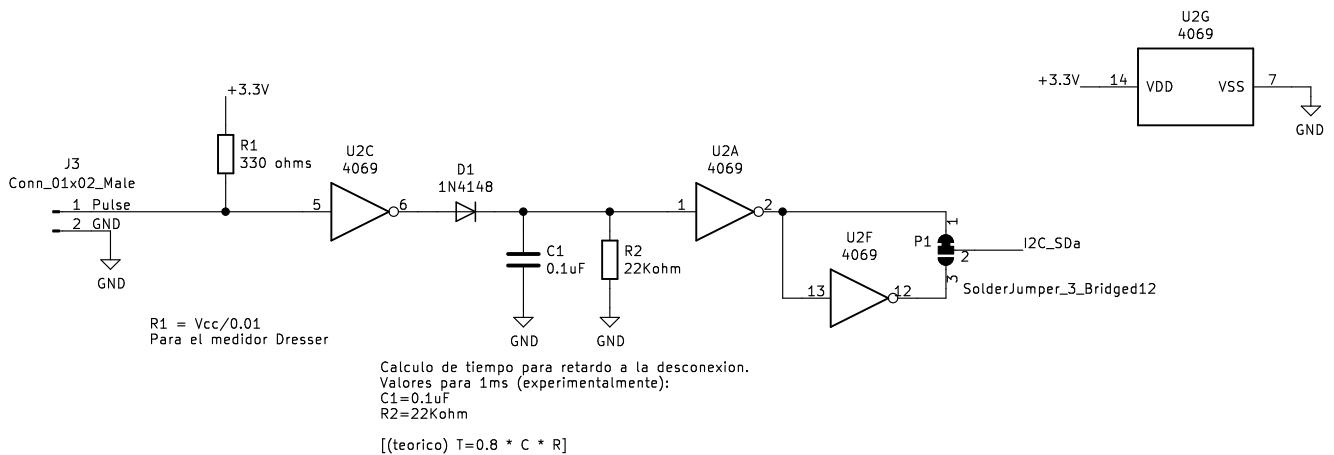
LEDs



VBAT to Vcc



Filtro Pulsos



Modificaciones en Carrier

- Quitar R1 (Desconecta la salida del regulador).
- Quitar R5.
- Quitar R3 (Desconecta el sensado de batería original).
- Quitar Regulador U2 (Evita que el regulador consuma corriente).

Sheet: /
File: eesamr34_wing_fpulso.sch

Title:

Size: A4 Date:
KiCad E.D.A. eeschema (5.1.5)-3

Rev:
Id: 1/1