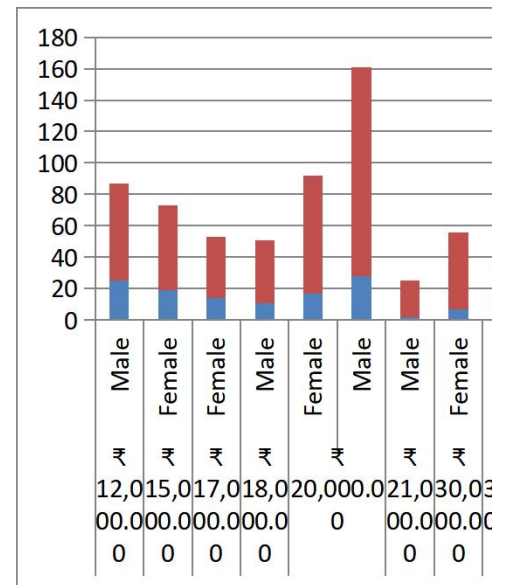
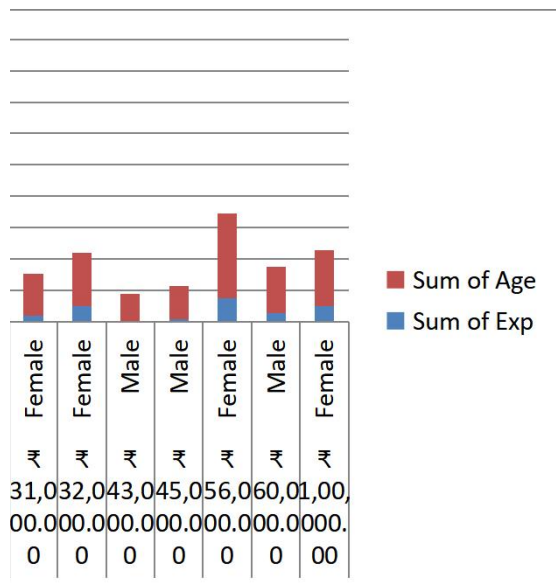


ID	Exp	Age	Gender	Salary
2	1	21	Male	#####
3	3	23	Female	#####
4	2	22	Male	#####
5	1	17	Male	#####
6	25	62	Male	#####
7	19	54	Female	#####
8	2	21	Female	#####
9	10	36	Female	#####
10	15	54	Female	#####
11	4	26	Female	#####
12	6	29	Male	#####
13	14	39	Female	#####
14	11	40	Male	#####
15	2	23	Male	#####
16	4	27	Female	#####
17	10	34	Female	#####
18	15	54	Female	#####
19	2	21	Male	#####
20	10	36	Male	#####
21	15	54	Male	#####

Values		
salary	Sum of Exp	Sum of Age
₹ 12,000.00	25	62
Male	25	62
₹ 15,000.00	19	54
Female	19	54
₹ 17,000.00	14	39
Female	14	39
₹ 18,000.00	11	40
Male	11	40
₹ 20,000.00	45	208
Female	17	75
Male	28	133
₹ 21,000.00	2	23
Male	2	23
₹ 30,000.00	7	49
Female	7	49
₹ 31,000.00	4	27
Female	4	27
₹ 32,000.00	10	34
Female	10	34
₹ 43,000.00	1	17
Male	1	17
₹ 45,000.00	2	21
Male	2	21
₹ 56,000.00	15	54
Female	15	54
₹ 60,000.00	6	29
Male	6	29
₹ 1,00,000.00	10	36
Female	10	36
Grand Total	171	693

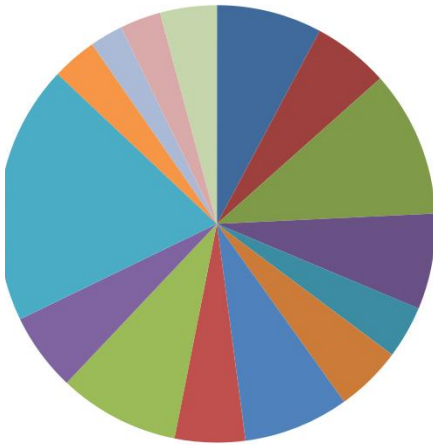




Row Labels	Sum of Age
Female	368
₹ 15,000.00	54
₹ 17,000.00	39
₹ 20,000.00	75
₹ 30,000.00	49
₹ 31,000.00	27
₹ 32,000.00	34
₹ 56,000.00	54
₹ 1,00,000.00	36
Male	325
₹ 12,000.00	62
₹ 18,000.00	40
₹ 20,000.00	133
₹ 21,000.00	23
₹ 43,000.00	17
₹ 45,000.00	21
₹ 60,000.00	29
Grand Total	693



Total



- Female ₹ 15,000.00
- Female ₹ 17,000.00
- Female ₹ 20,000.00
- Female ₹ 30,000.00
- Female ₹ 31,000.00
- Female ₹ 32,000.00
- Female ₹ 56,000.00
- Female ₹ 1,00,000.00
- Male ₹ 12,000.00
- Male ₹ 18,000.00
- Male ₹ 20,000.00
- Male ₹ 21,000.00
- Male ₹ 43,000.00