

ECOMMERCE SALES DASHBOARD

Qtr 1

Qtr 2

Qtr 3

Qtr 4

State

Bihar

1787

Sum of Profit

4038

Sum of AOV

206


Sum of Quantity

13K

Sum of Amount

Sum of Amount by State

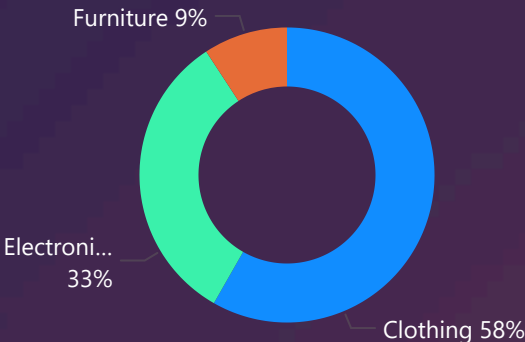
Bihar



0K

10K

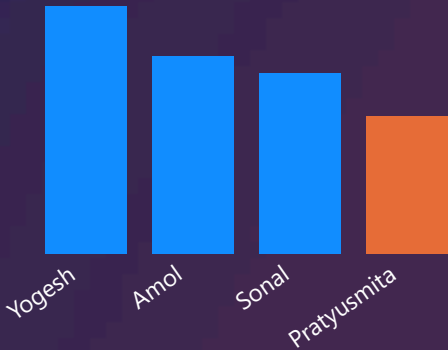
Sum of Quantity by Category



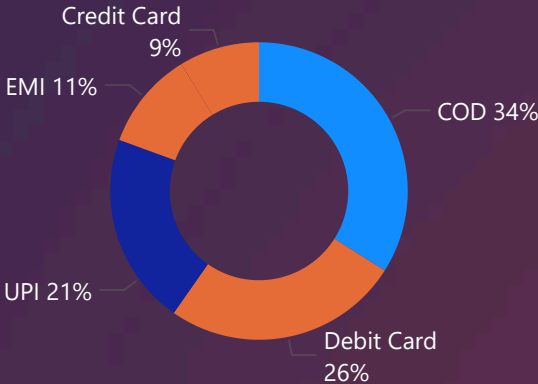
Top 4 Customers by Amount

2K

0K



Sum of Quantity by PaymentMode



Profit by Month

500

0

January

February

March

April

May

July

August

September

October

November

Sum of Profit by Sub-Category

Printers

Bookcases

Saree

Accessories

Shirt

0

200

400

600

800