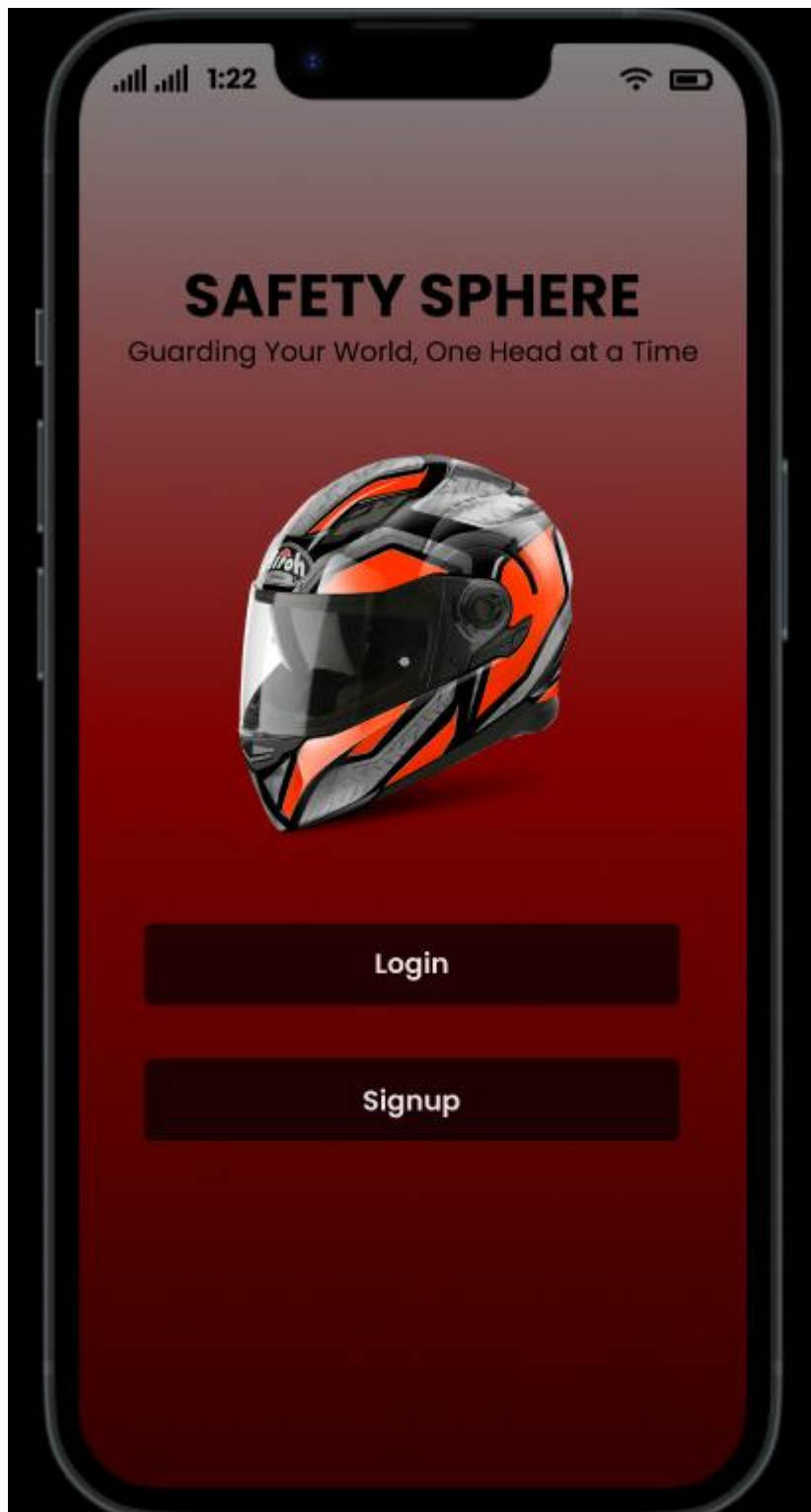


STARTUP PAGE (LOGIN/SIGNUP PAGE)

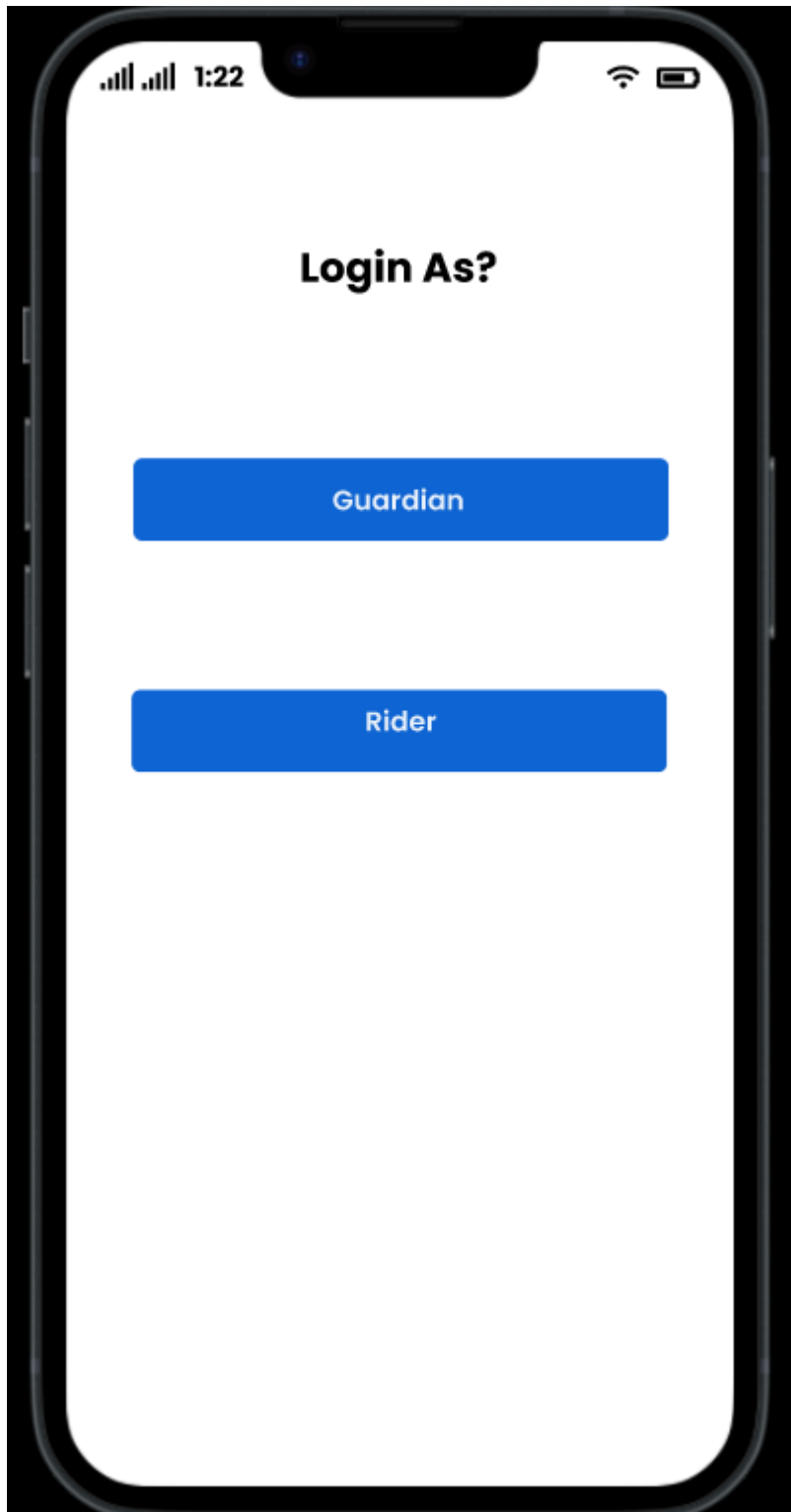


LOGIN PAGE IF ACCOUNT DETAILS ARE SAVED



Agr account already login hai tou startup page pr Guardian/Rider k name k sath likha ajaye directly login krne k liye. Guardian/Rider ko zaroorat nahi bar bar ID password enter krne ki. Guardian k liye Guardian panel khul jaye or Rider k liye rider panel.

LOGIN AS PAGE



Startup page se jab login pr click kren gy tou next yeh page khule ga k Login as Guardian krna hai ya Rider.

CREATE GUARDIAN ACCOUNT PAGE

1:22

Create Guardian Account

Enter Your Username

Enter Your Email

Select Gender

Enter Your Password

Sign Up

Already have an account?

[Login](#)

1:22

Create Guardian Account

Enter Your Username

Enter Your Email

Select Gender

Male

Female

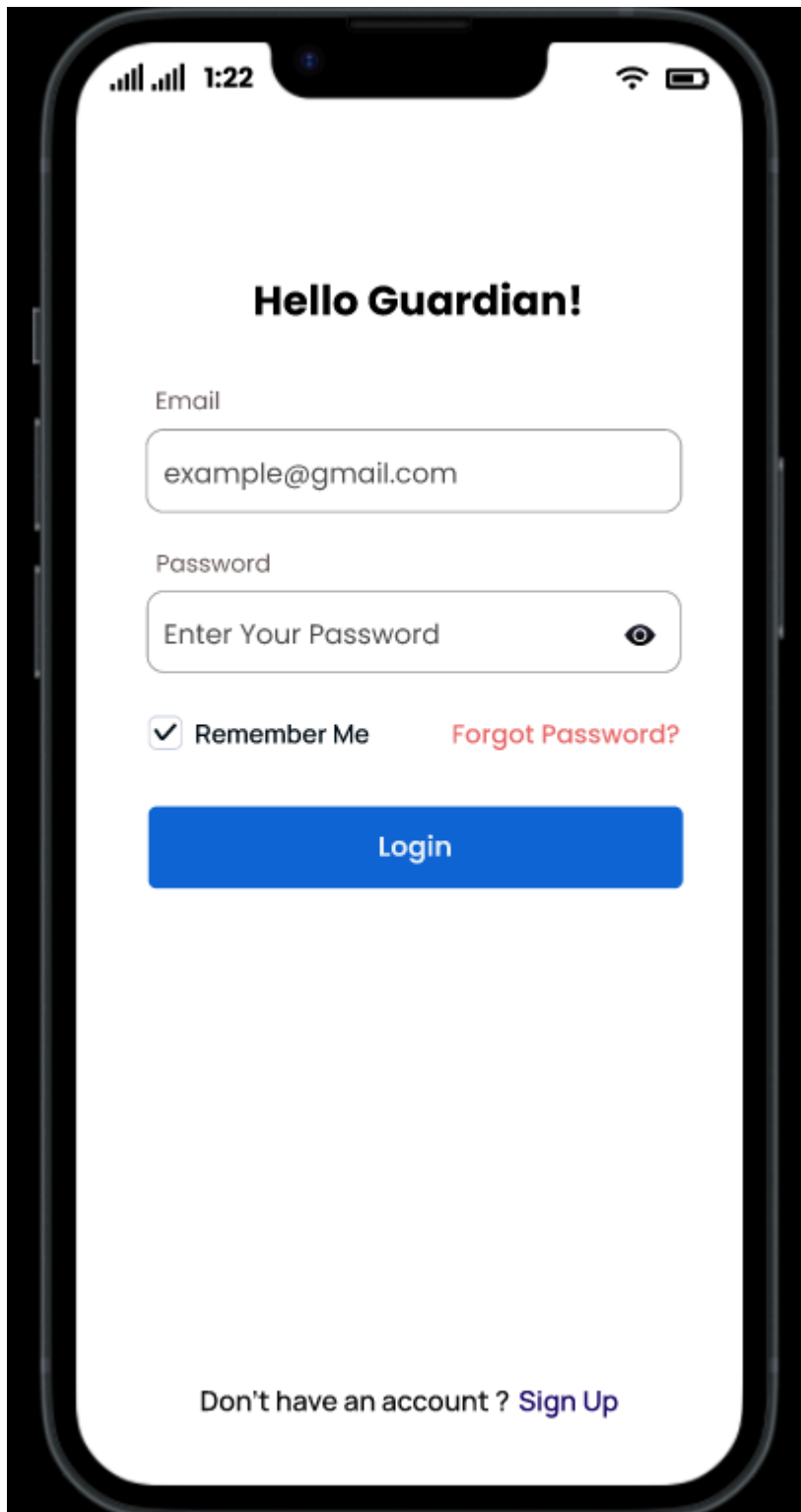
Sign Up

Already have an account?

[Login](#)

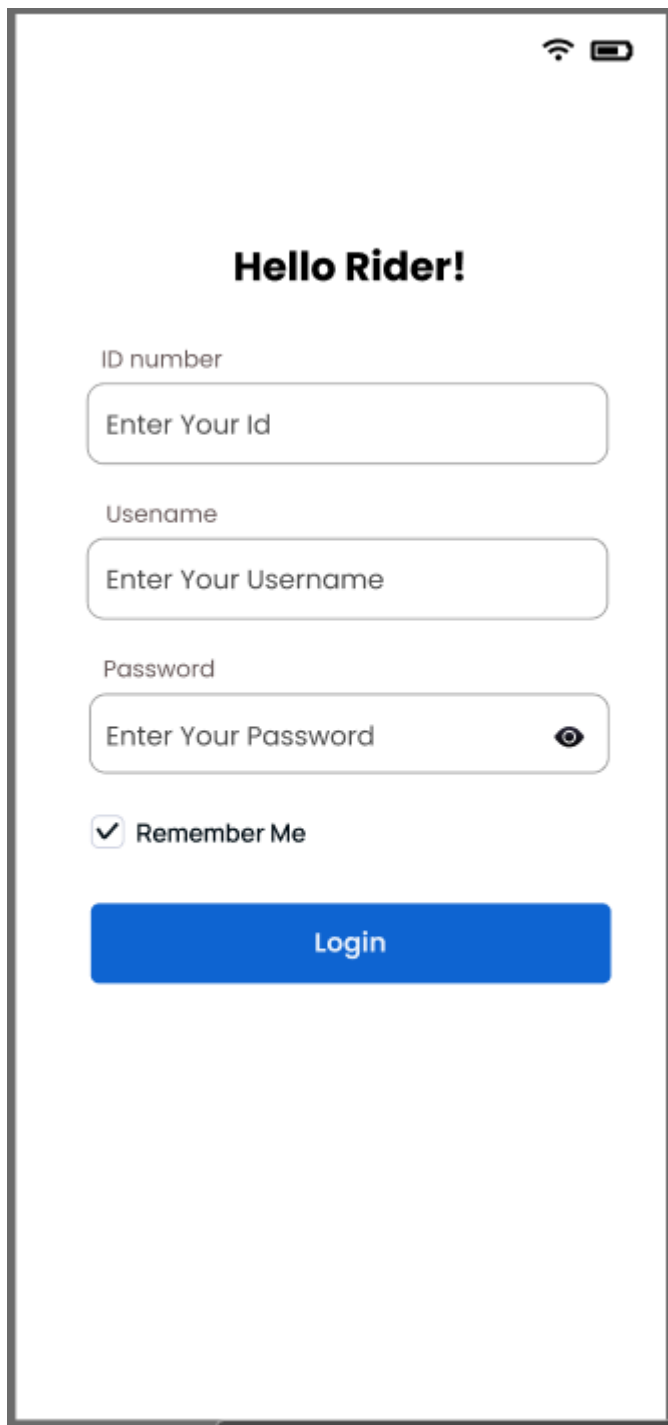
Agr Startup page se Signup pr click kren gy tou user iss page pr ajaye ga jahan application mein pehle Guardian ka account create hoga. Neeche option hoga k agr account already hai tou Login kren. Guardian k paas usska gender select krne ka bhi option aye ga dropdown menu se. Guardian jab account create kre ga tou Email enter krte waqt usse iss field k neeche yeh show ho k kia uss email address se account already ban chuka hai ya nahi (email valid hai ya nahi) or Password field mein bhi validations lagi hon or neeche yeh bhi pata lagy k password strong hai ya weak.

GUARDIAN LOGIN PAGE

A mobile app login screen for 'Guardian'. The status bar at the top shows signal strength, time 1:22, Wi-Fi, and battery. The main heading is 'Hello Guardian!'. Below it are two input fields: 'Email' with the value 'example@gmail.com' and 'Password' with the placeholder 'Enter Your Password' and an eye icon for toggling visibility. There is a checked checkbox for 'Remember Me' and a red link for 'Forgot Password?'. A large blue 'Login' button is centered below these. At the bottom, there is a link 'Don't have an account ? Sign Up'.

Agr “Login As” Page se user login as Guardian krta hai tou yeh page khul jaye ga. Neeche option hoga k agr account already create nahi hai tou Sign Up kren. Yahan login krne k baad Guardian Panel khul jaye ga

RIDER LOGIN PAGE



The image shows a mobile app login screen for a rider. At the top right, there are icons for Wi-Fi and battery status. The main heading is "Hello Rider!". Below this, there are three input fields: "ID number" with a placeholder "Enter Your Id", "Username" with a placeholder "Enter Your Username", and "Password" with a placeholder "Enter Your Password" and a toggle eye icon. Below the password field is a checkbox labeled "Remember Me" which is checked. At the bottom is a blue "Login" button.

Hello Rider!

ID number

Enter Your Id

Username

Enter Your Username

Password

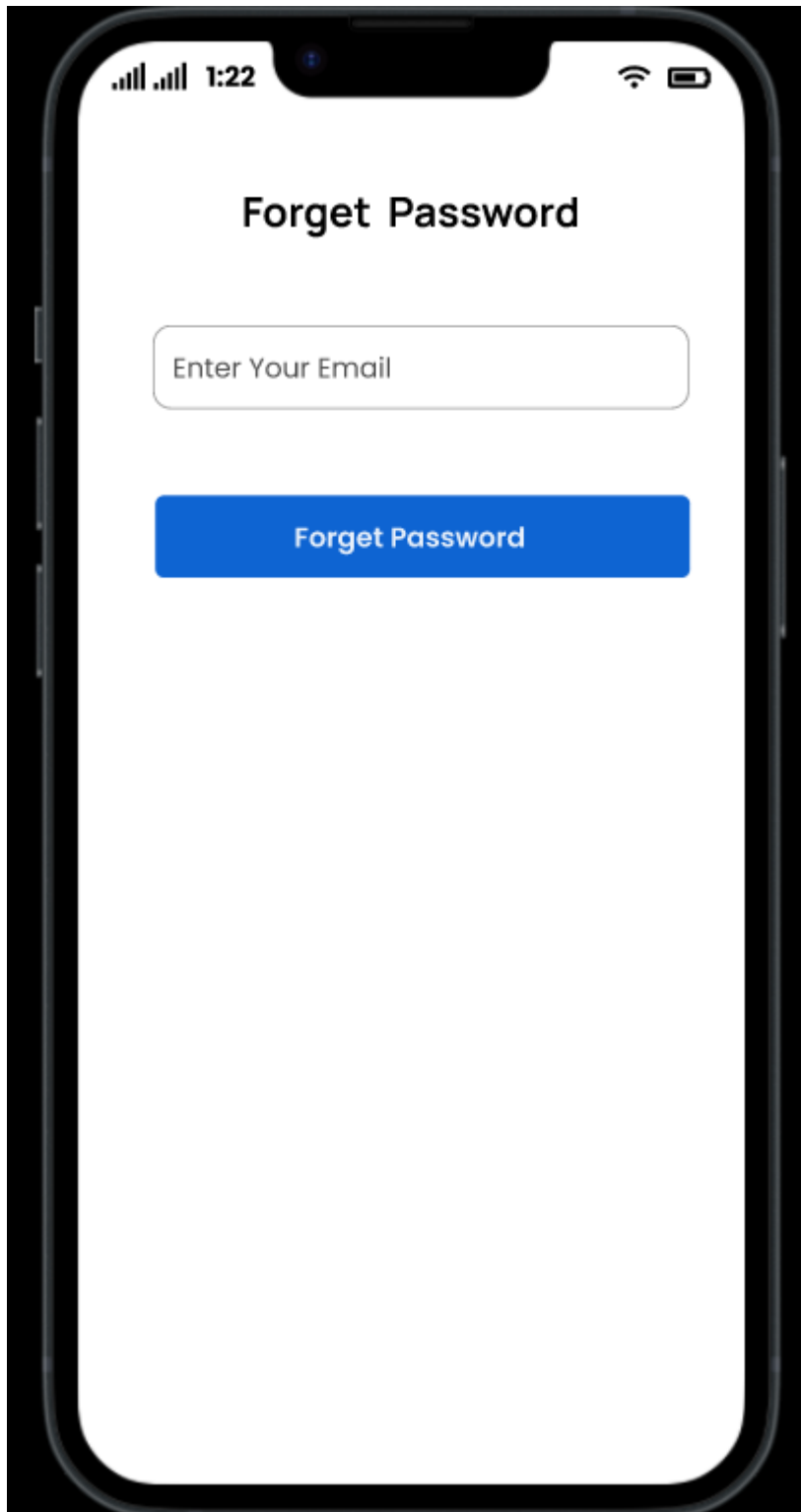
Enter Your Password

☒ Remember Me

Login

Agr "Login As" Page se user login as Rider krta hai tou yeh page khul jaye ga. Rider yahan login krne k liye vo ID dale ga jo Guardian generate kre ga. Rider apna username bhi issi page pr set kre ga. Yahan login krne k baad Rider Panel khul jaye ga.

FORGET PASSWORD PAGE



Forget password k liye yeh page Guardian k paas khule ga jahan vo apni email enter kre ga. Phir Guardian ki email pr usska password show hojaye ga jo uss ne account create krte waqt set kiya tha. Guardian ussi same password se dubara login krle ga.