

\$29.12M

Sum of Revenue

\$104.47

Average of adr

367.78K

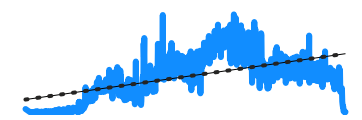
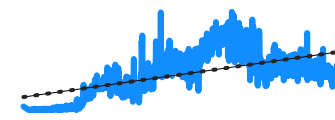
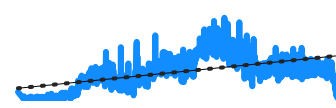
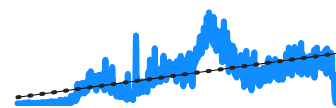
Total nights

25.81%

Average of Discount

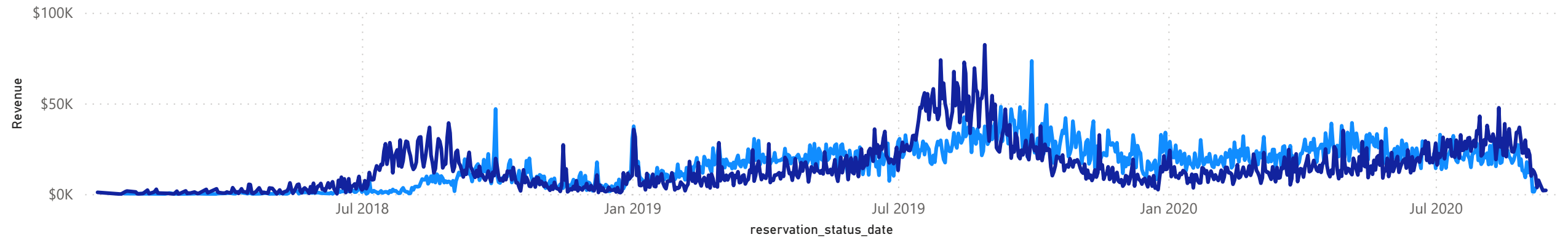
8.69K

Car spaces



Revenue by reservation_status_date and hotel

hotel ● City Hotel ● Resort Hotel



Year	Sum of Revenue	Sum of required_car_parking_spaces	Parking Perc
2019	\$15,497,129.45449973	5,161.00	
City Hotel	\$8,244,503.866499983	1,384.00	
Resort Hotel	\$7,252,625.588000007	3,777.00	
2020	\$9,896,131.054499906	2,248.00	
Total	\$29,118,280.05749968	8,692.00	

Revenue by by hotel

