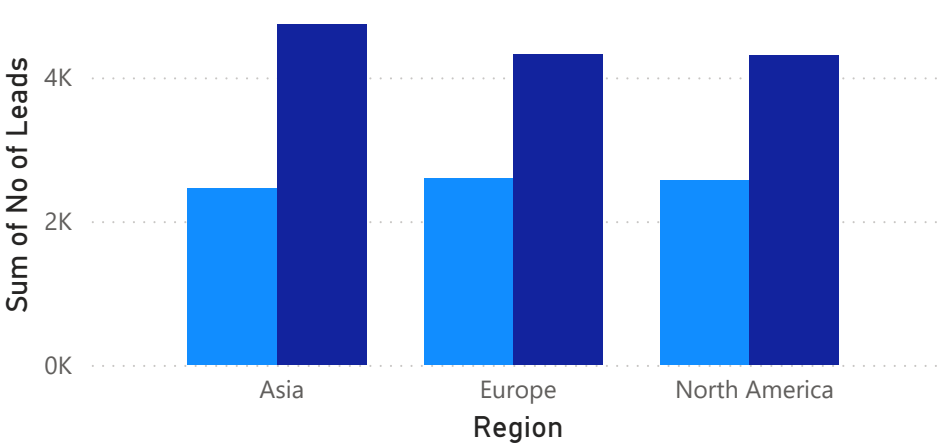


Leads

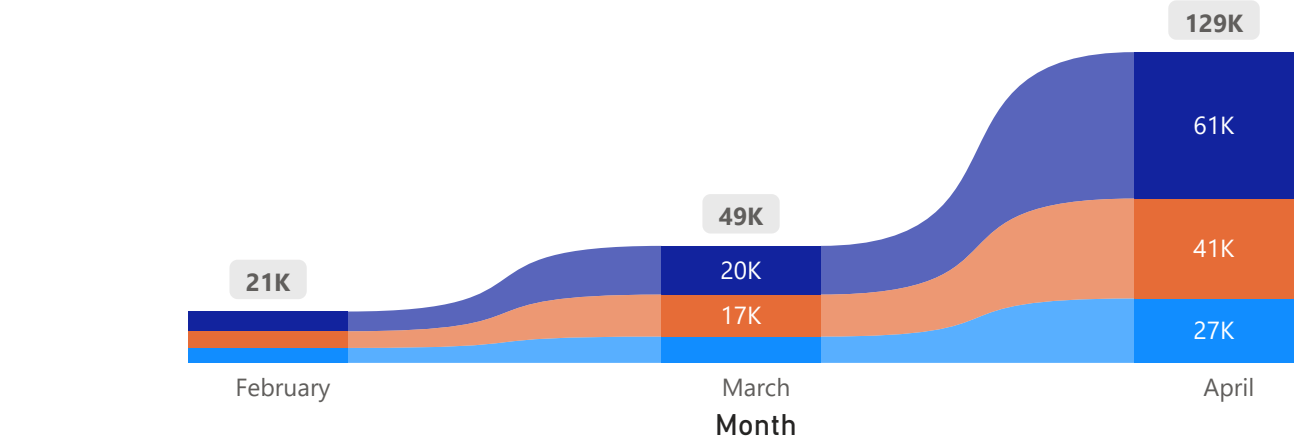
No of Leads By Region and Social Media

Social Media Facebook Google



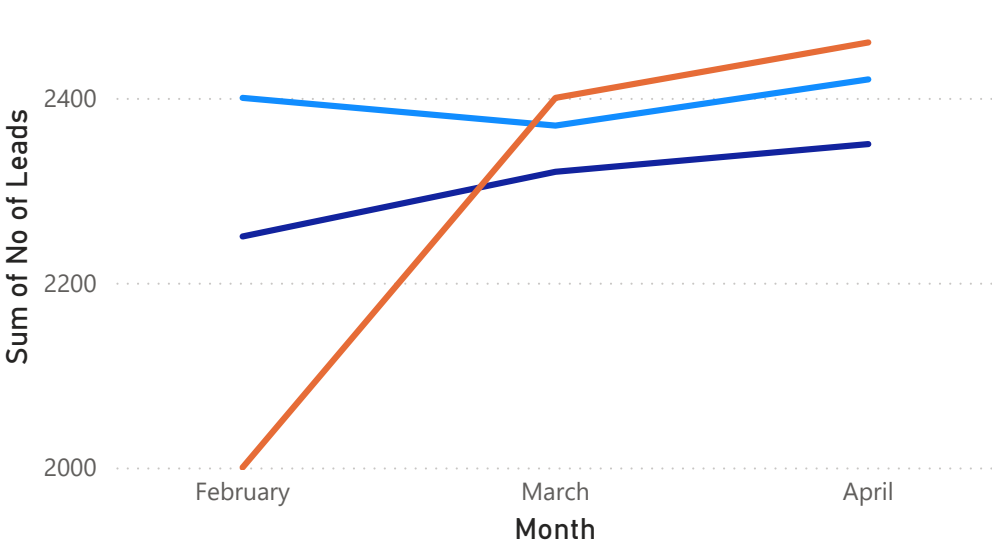
Order Total by Month and Product Region

Product Region Asia Europe North America



No of Leads by Month and Region

Region Asia Europe North America



Month	Product Region	Social Media	Sum of No of Leads	Sum of Order Quantity	Sum of Order Total
February	Asia	Facebook	2460	3	6200
February	Asia	Google	4730	3	6200
March	Asia	Facebook	2460	6	10900
March	Asia	Google	4730	6	10900
April	Asia	Facebook	2460	14	26700
April	Asia	Google	4730	14	26700
February	Europe	Facebook	2600	3	8200
February	Europe	Google	4320	3	8200
March	Europe	Facebook	2600	9	20200
March	Europe	Google	4320	9	20200
April	Europe	Facebook	2600	28	60700
April	Europe	Google	4320	28	60700
February	North America	Facebook	2560	6	6900
February	North America	Google	4300	6	6900
Total			20970	99	198600