

city

All

room_class

All

Month

May

June

July

week num

19

20

21

22

23

24

25

26

27

28

29

30

31

Revenue

1.69bn

0.00

RevPar

7,257

0.00

DSRN

2,556

0.00

Occupancy %

57.87%

0.00

ADR

12.70K

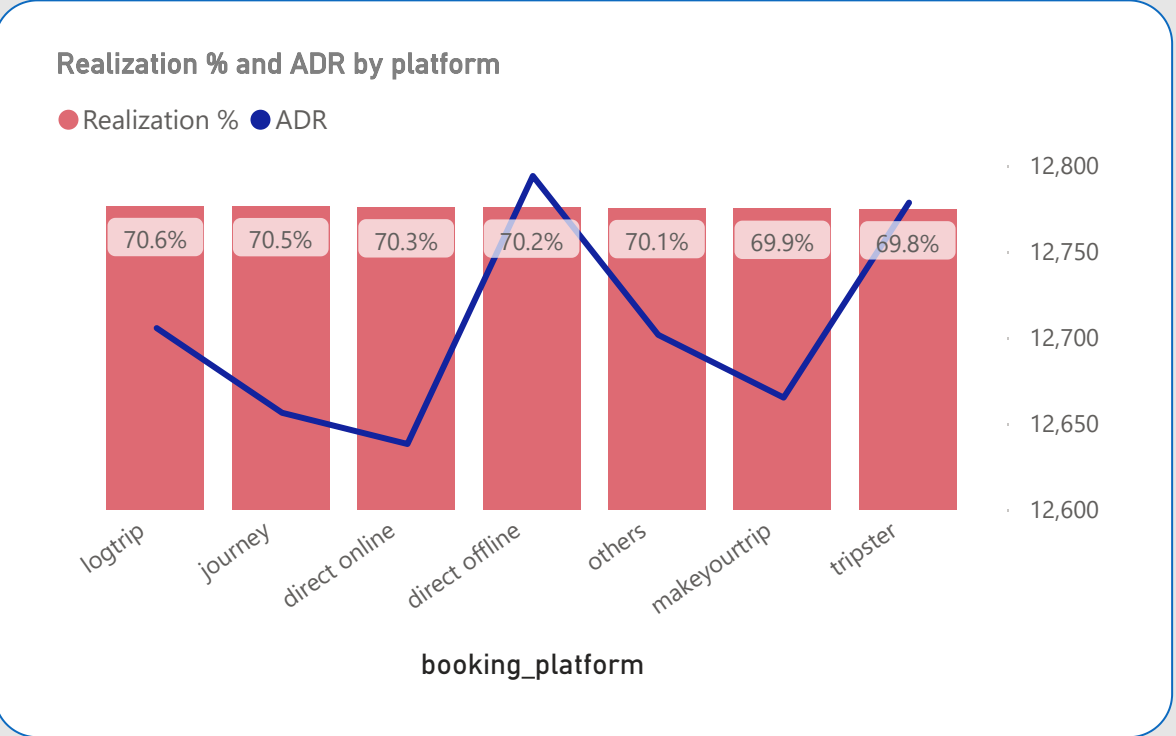
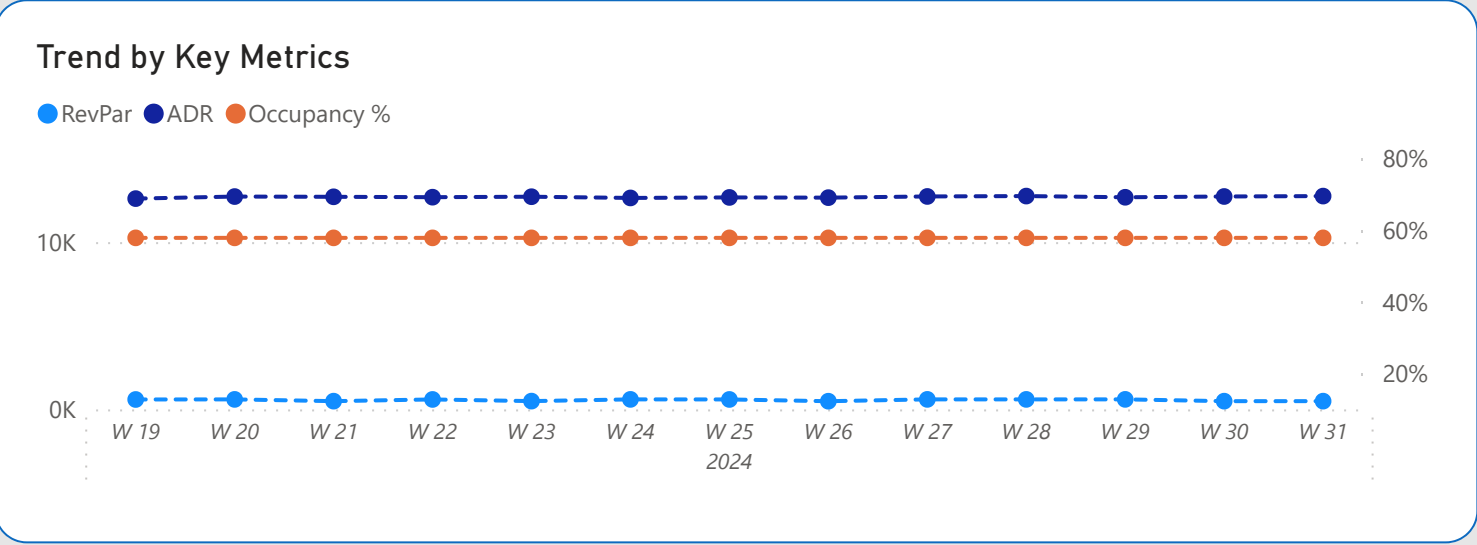
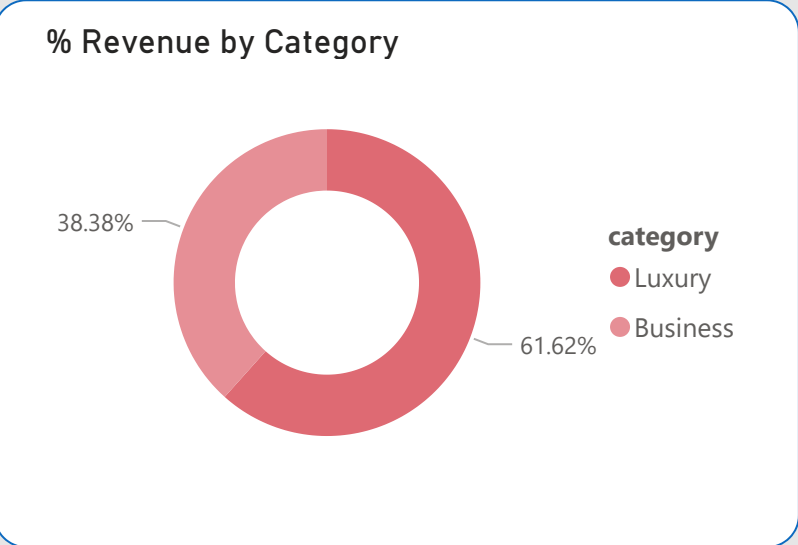
0.00

Realization

70.1%

0.00

	RevPar	Occupancy %	ADR	Realization %
Weekday	5,003.96	57.87%	12,682.41	69.94%
Weekend	2,252.85	57.87%	12,725.49	70.59%
Total	7,256.81	57.87%	12,695.75	70.14%



property_id	property_name	city	Revenue	RevPar	Occupancy %	ADR	DSRN	DBRN	DURN	Realization %	Cancellation %	Average Ratings
16558	Atliq Grands	Delhi	36M	7,444	65.91%	11,436	53	34	24	70.01%	25.08%	4.25
16559	Atliq Exotica	Mumbai	117M	10,514	65.92%	16,141	122	80	56	70.39%	24.63%	4.32
16560	Atliq City	Delhi	54M	6,212	53.70%	11,714	96	51	36	71.20%	24.03%	3.01
16561	Atliq Blu	Delhi	57M	8,518	65.78%	13,115	74	48	33	69.85%	25.56%	4.28
16562	Atliq Bay	Delhi	56M	6,186	53.46%	11,712	99	52	36	69.34%	25.24%	3.07
16563	Atliq Palace	Delhi	88M	8,179	66.40%	12,480	118	78	54	70.02%	25.19%	4.27
17558	Atliq Grands	Mumbai	74M	7,867	53.67%	14,839	103	55	38	69.91%	25.67%	3.05
17559	Atliq Exotica	Mumbai	93M	9,997	66.10%	15,293	102	67	47	70.81%	24.04%	4.32
17560	Atliq City	Mumbai	87M	7,679	53.14%	14,629	124	65	45	69.51%	25.12%	3.04
17561	Atliq Blu	Mumbai	73M	9,344	66.28%	14,271	86	56	39	70.14%	24.41%	4.30
17562	Atliq Bay	Mumbai	51M	6,729	44.84%	15,167	84	37	26	69.60%	25.44%	2.37
17563	Atliq Palace	Mumbai	100M	10,477	66.23%	16,016	105	69	49	70.67%	24.38%	4.29
17564	Atliq Seasons	Mumbai	65M	7,317	44.62%	16,597	98	43	31	70.59%	24.81%	2.30
18558	Atliq Grands	Hyderabad	46M	5,454	53.45%	10,331	92	49	34	69.73%	25.07%	3.06
18559	Atliq Exotica	Hyderabad	47M	4,017	44.63%	9,111	129	57	40	70.57%	24.33%	2.33
18560	Atliq City	Hyderabad	60M	6,002	66.19%	9,185	110	72	51	70.91%	24.13%	4.26
18561	Atliq Blu	Hyderabad	55M	5,618	65.60%	8,676	108	70	49	70.36%	24.27%	4.25
18562	Atliq Bay	Hyderabad	68M	6,149	65.87%	9,446	122	80	56	70.20%	24.68%	4.31
Total			1688M	7,257	57.87%	12,696	2,556	1,461	1,025	70.14%	24.84%	3.62

Revenue by week num and category

category ● Business ● Luxury

