

## Sales Insight

Menu

Overview

Details

Filters

Body Style

All

Dealer\_Name

All

Transmission

All

Engine

All

YTD Total Sales

\$70.8M

23.59%

\$371.2M

MTD Total Sales : \$54.28M

YTD Avg Price

(\$0.22K)

-0.79%

\$28.0K

MTD Avg Price : \$28.26K

YTD Cars Sold

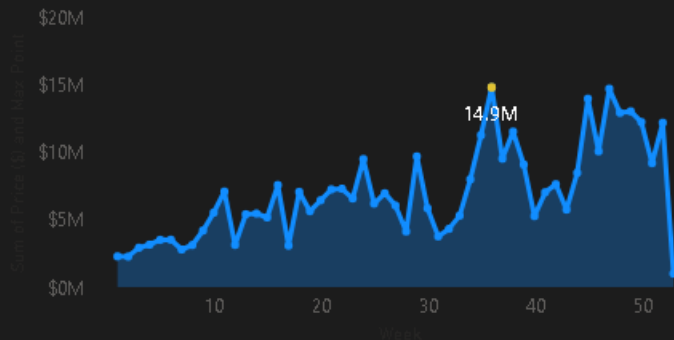
2.62K

24.57%

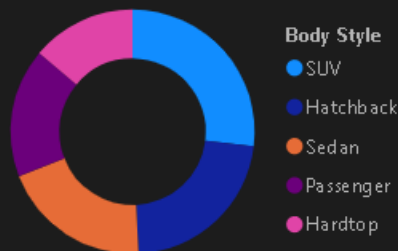
13.3K

MTD Cars Sold : \$1.92K

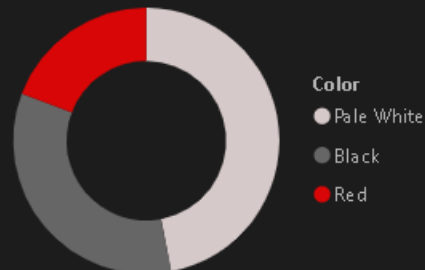
YTD Sales Weekly Trend



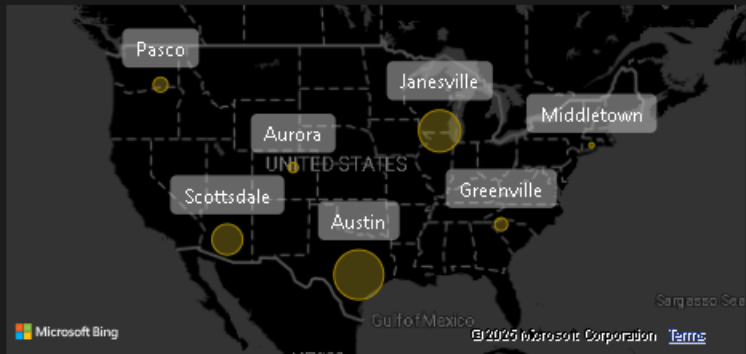
YTD Total Sales by Body Style



YTD Total Sales by Color



YTD Cars Sold by Dealer\_Region



Company wise Sales trend

Company	YTD Avg Price	YTD Cars Sold	YTD Total Sales	%GT YTD Total Sales
Cadillac	\$42.2K	363.0	\$15.3M	4.13%
Saab	\$37.4K	111.0	\$4.2M	1.12%
Lexus	\$34.1K	445.0	\$15.2M	4.08%
Buick	\$32.2K	243.0	\$7.8M	2.11%
Lincoln	\$32.1K	269.0	\$8.6M	2.33%
Oldsmobile	\$31.6K	622.0	\$19.6M	5.29%
Infiniti	\$30.5K	122.0	\$3.7M	1.00%
Saturn	\$30.4K	326.0	\$9.9M	2.67%
Pontiac	\$29.5K	448.0	\$13.2M	3.57%