

USA COVID REPORT

Total Population

295M

Total Cases

95M

Total Deaths

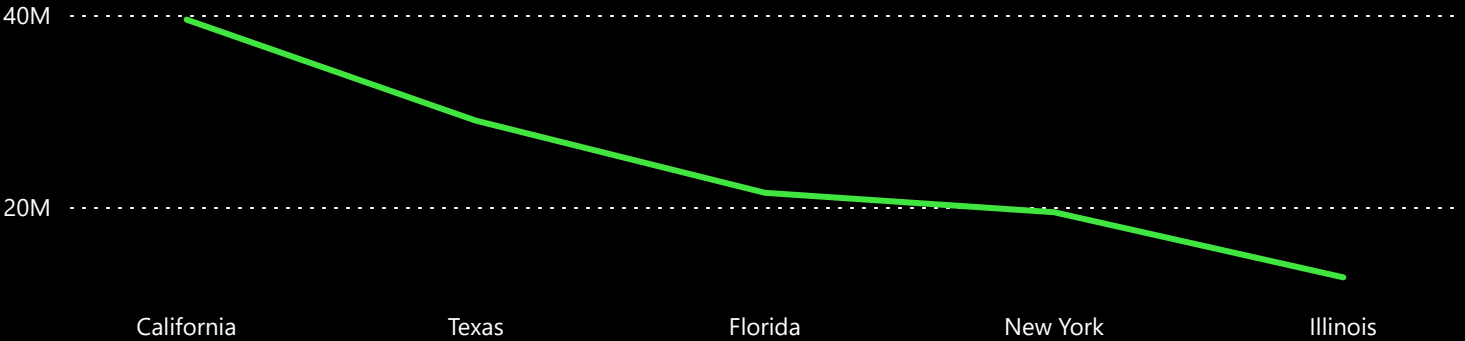
154K

Total Recovered

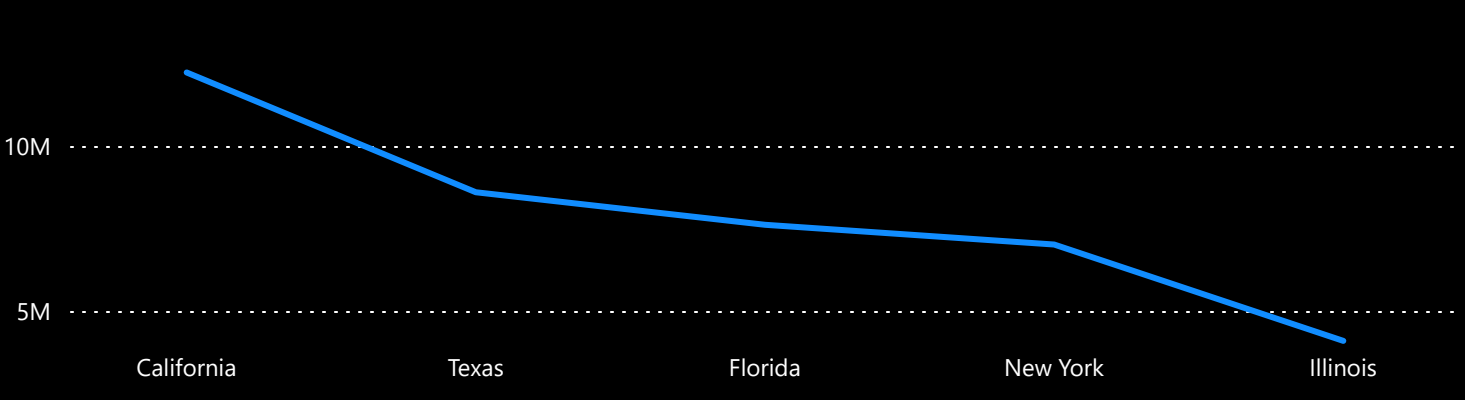
94M

USA_State	Population	Total_Tests	Case Fatality Rate	Test Positivity Rate
Alabama	4903185	9332317	1.3%	17.8%
Alaska	731545	4790640	0.5%	6.3%
Arizona	7278717	22489035	1.3%	11.2%
Arkansas	3017804	8036831	1.3%	12.8%
California	39512223	202799362	0.8%	6.1%
Colorado	5758736	21396759	0.9%	8.4%
Connecticut	3565287	16773196	1.3%	5.9%
Delaware	973764	1026007	1.0%	32.8%
Florida	21477737	66800091	1.2%	11.6%
Georgia	10617423	28915980	1.4%	10.9%
Hawaii	1415872	4101166	0.5%	9.8%
Idaho	1787065	3301678	1.0%	15.9%
Illinois	12671821	57898053	1.0%	7.1%
Iowa	3155070	8492575	1.0%	12.5%
Kansas	2913314	6215342	1.1%	15.2%
Total	295267112	1081107374	47.5%	496.3%

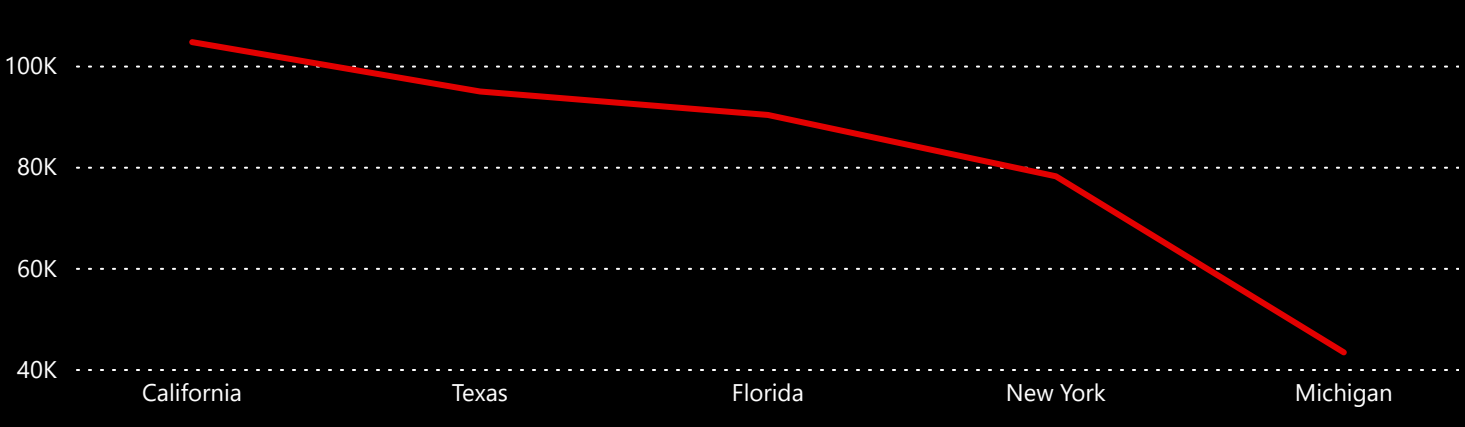
Top 5 USA State by Population



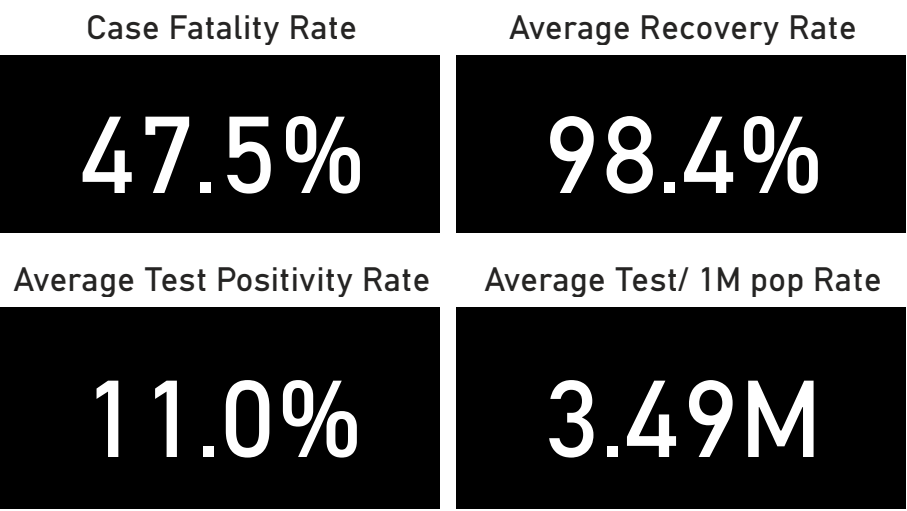
Top 5 USA State by Highest Recovered



Top 5 USA State by Highest Deaths



USA COVID REPORT



USA_State	Total_Tests	Case Fatality Rate	Average Recovery Rate
Alabama	9332317	1.3%	97.8%
Alaska	4790640	0.5%	99.1%
Arizona	22489035	1.3%	98.1%
Arkansas	8036831	1.3%	98.3%
California	202799362	0.8%	98.7%
Colorado	21396759	0.9%	98.6%
Connecticut	16773196	1.3%	98.6%
Delaware	1026007	1.0%	98.5%
Florida	66800091	1.2%	98.1%
Georgia	28915980	1.4%	97.4%
Hawaii	4101166	0.5%	98.3%
Idaho	3301678	1.0%	98.5%
Illinois	57898053	1.0%	99.0%
Iowa	8492575	1.0%	97.5%
Kansas	6215342	1.1%	98.7%
Total	1081107374	47.5%	98.4%

