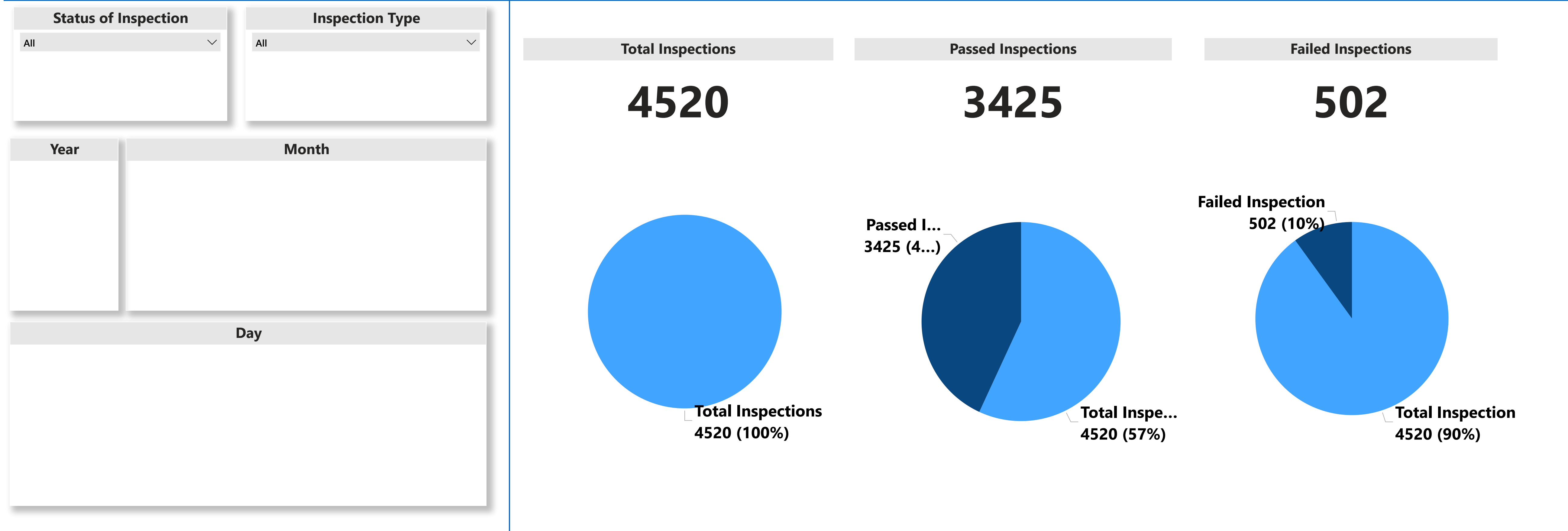




# QUALITY INSPECTION DASHBOARD



Total Inspections

4520

Passed Inspections

3425

Failed Inspections

502

Total Inspections

4520 (100%)

Passed I...

3425 (4...)

Failed Inspection

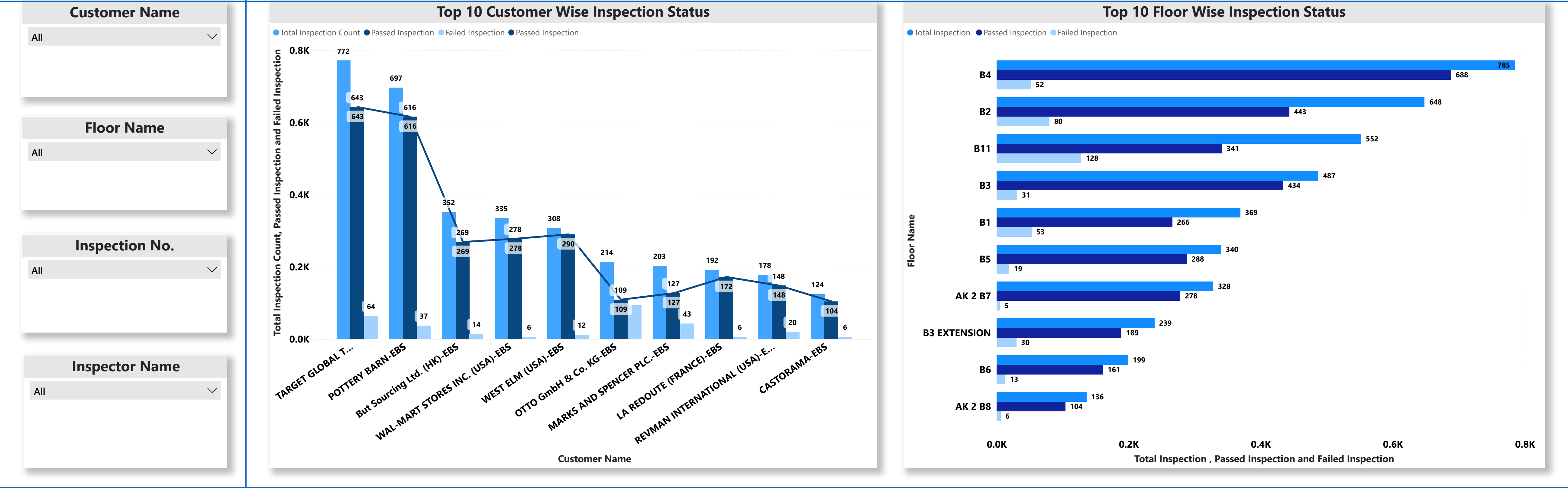
502 (10%)

Total Inspe...

4520 (57%)

Total Inspection

4520 (90%)



Top 10 Customer Wise Inspection Status

Total Inspection Count

Passed Inspection

Failed Inspection

Passed Inspection

772

643

643

697

616

616

352

269

269

335

278

278

308

290

290

214

109

109

203

127

127

192

172

172

178

148

148

124

104

104

TARGET GLOBAL T...

POTTERY BARN-EB5

But Sourcing Ltd. (HK)-EB5

WAL-MART STORES INC. (USA)-EB5

WEST ELM (USA)-EB5

OTTO GmbH & Co. KG-EB5

MARKS AND SPENCER PLC-EB5

LA REDOUTE (FRANCE)-EB5

REVMAN INTERNATIONAL (USA)-E...

CASTORAMA-EB5

Customer Name

Top 10 Floor Wise Inspection Status

Total Inspection

Passed Inspection

Failed Inspection

B4

52

688

785

B2

80

648

443

B11

128

552

341

B3

31

487

434

B1

53

369

266

B5

19

340

288

AK 2 B7

5

328

278

B3 EXTENSION

30

239

189

B6

13

199

161

AK 2 B8

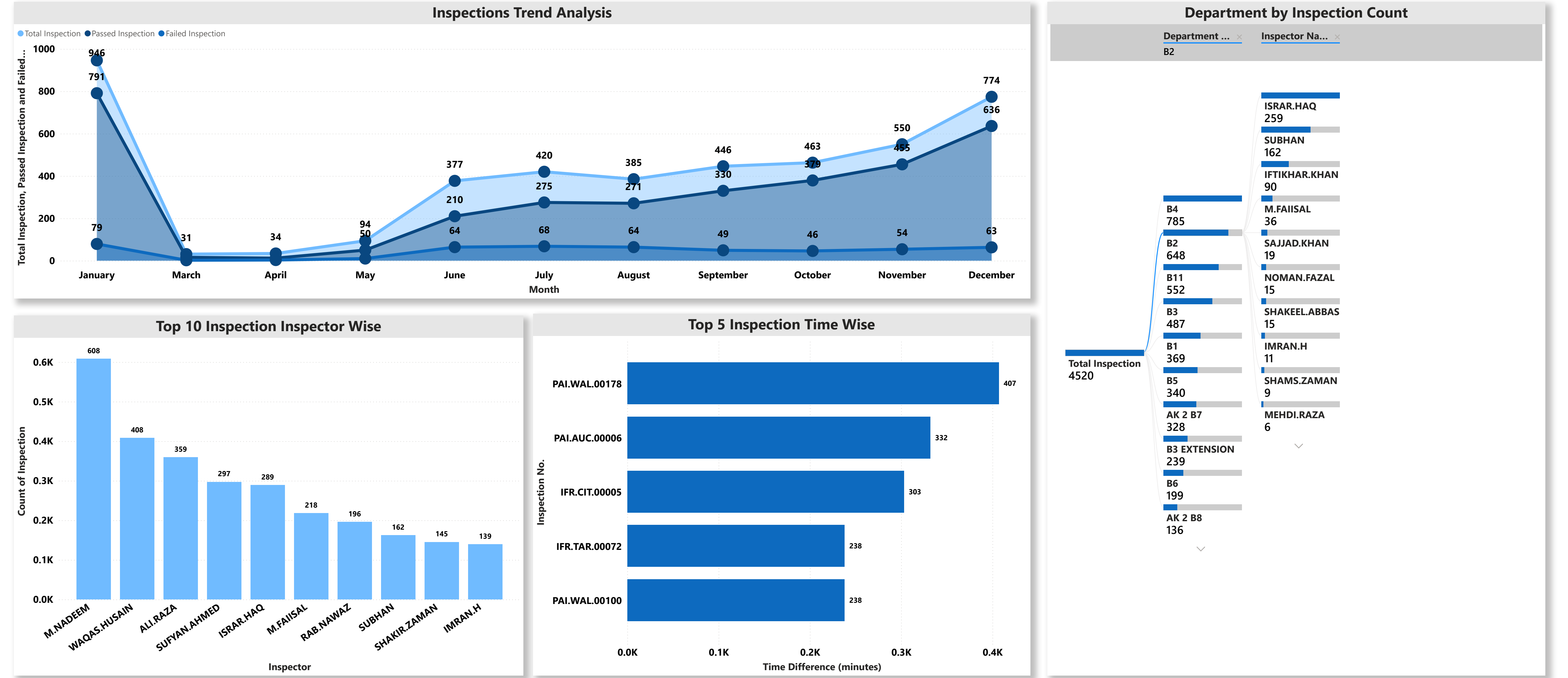
6

136

104

Floor Name

Total Inspection , Passed Inspection and Failed Inspection



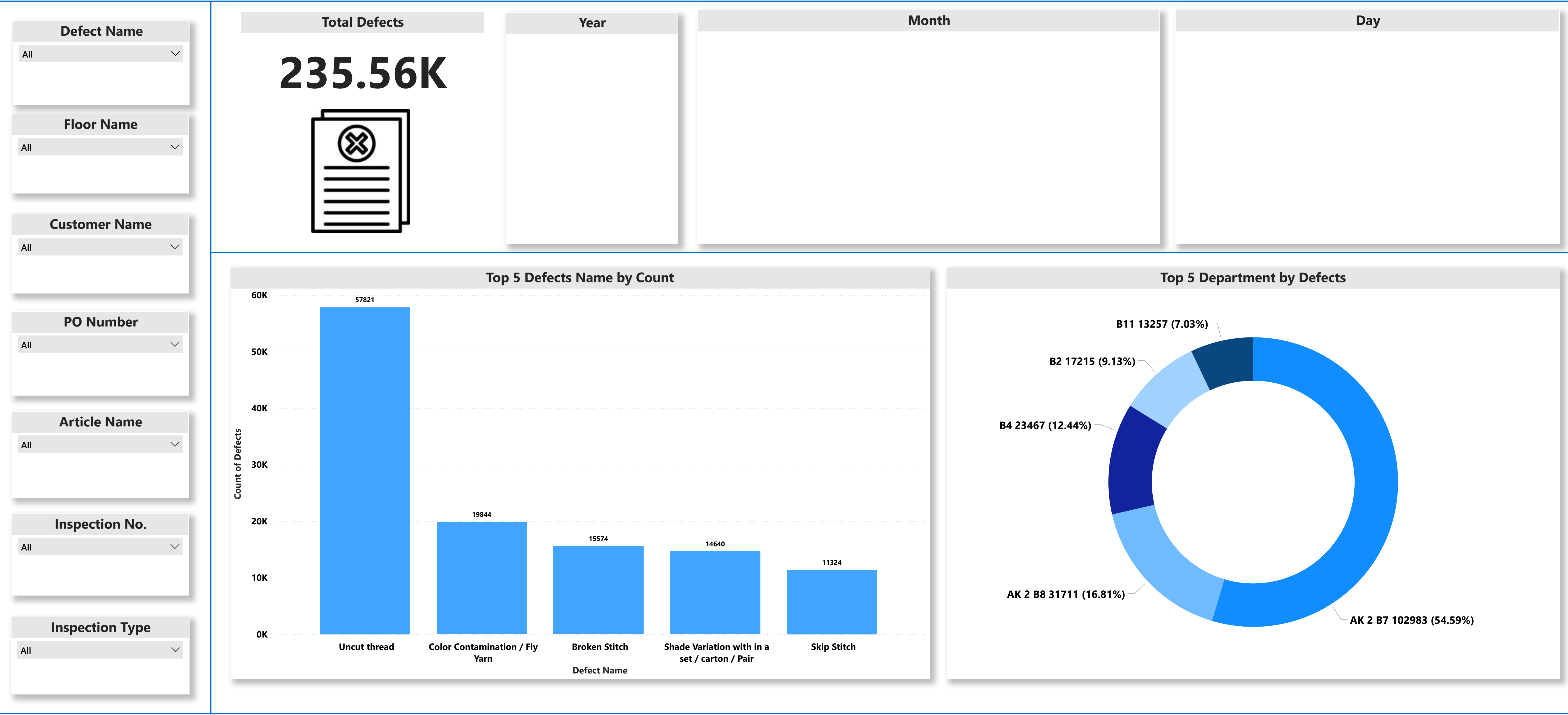
Inspector Wise Performance Analysis			
M.NADEEM			
608			
Total Inspection	552	Passed Inspection	28
		Failed Inspection	
WAQAS.HUSAIN			
408			
Total Inspection	319	Passed Inspection	56
		Failed Inspection	
ALI.RAZA			
359			
Total Inspection	325	Passed Inspection	4
		Failed Inspection	
SUFYAN.AHMED			
297			
Total Inspection	268	Passed Inspection	13
		Failed Inspection	

Time Analysis			
DUP.188.00001	6/8/2023 4:58:37 PM	6/8/2023 4:58:37 PM	0
Inspection No.	Start Time	End Time	Time Difference (Minutes)
DUP.188.00002	6/9/2023 9:26:41 AM	6/9/2023 9:26:41 AM	0
Inspection No.	Start Time	End Time	Time Difference (Minutes)
DUP.188.00003	6/21/2023 4:26:04 PM	6/21/2023 4:28:09 PM	2
Inspection No.	Start Time	End Time	Time Difference (Minutes)
DUP.188.00004	6/22/2023 1:13:09 PM	6/22/2023 1:13:09 PM	0
Inspection No.	Start Time	End Time	Time Difference (Minutes)
DUP.188.00005	6/22/2023 1:32:03 PM	6/22/2023 1:32:04 PM	0
Inspection No.	Start Time	End Time	Time Difference (Minutes)
DUP.188.00006	6/22/2023 2:57:12 PM	6/22/2023 2:57:12 PM	0
Inspection No.	Start Time	End Time	Time Difference (Minutes)
DUP.188.00007	6/22/2023 3:04:06 PM	6/22/2023 3:04:06 PM	0

Inspection Analysis			
Year	Total Inspection	Passed Inspection	Failed Inspection
2023	3574	2634	423
March	31	16	2
22	6	4	1
ANIQA ENTERPRISES	6	4	1
RAB.NAWAZ	6	4	1
24	16	7	1
AYAN	2		
RAB.NAWAZ	2		
ANIQA ENTERPRISES	14	7	1
RAB.NAWAZ	13	7	1
TAHIR.ISHAQ	1		
25	1		
B11	1		
Total	4520	3425	502



# QUALITY INSPECTION DASHBOARD



Top 5 Defects Name by Count

Defect Name	Count
Uncut thread	57821
Color Contamination / Fly Yarn	19844
Broken Stitch	15574
Shade Variation with in a set / carton / Pair	14640
Skip Stitch	11324

Top 5 Department by Defects

Department	Count	Percentage
AK 2 B7	102983	54.59%
B4	23467	12.44%
B2	17215	9.13%
B11	13257	7.03%
AK 2 B8	31711	16.81%

