



Ahmed Emad




01143552005



رواد مصر الرقمية

2nd Project HR Dashboard

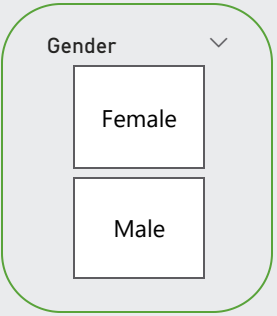

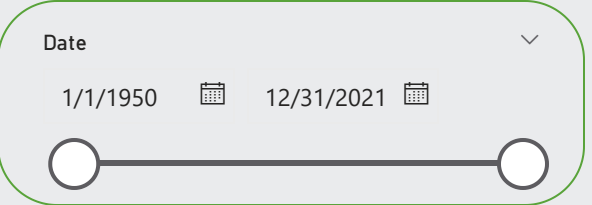



In this Dashboard we have employees Analysis By :

- Country.
- Salaries.
- Age.
- Tenure.
- Branch.
- Cost.
- Attrition.



Employee Overview



2076

Total Employees



1989

Males



87

Females



4.34K

AVG of Salary



378K

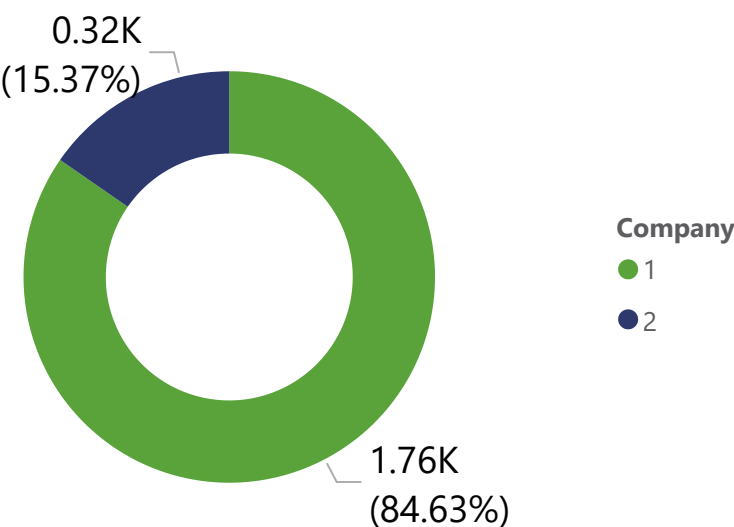
Total Salaries



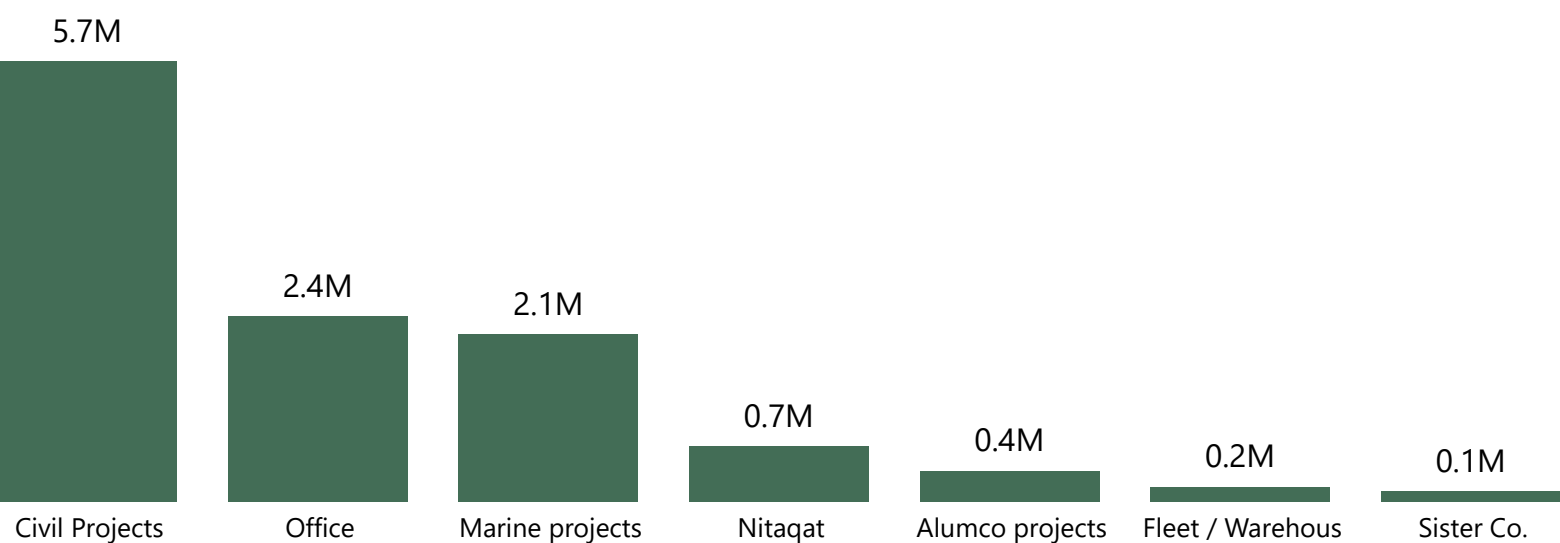
Average of Salary Per Gender



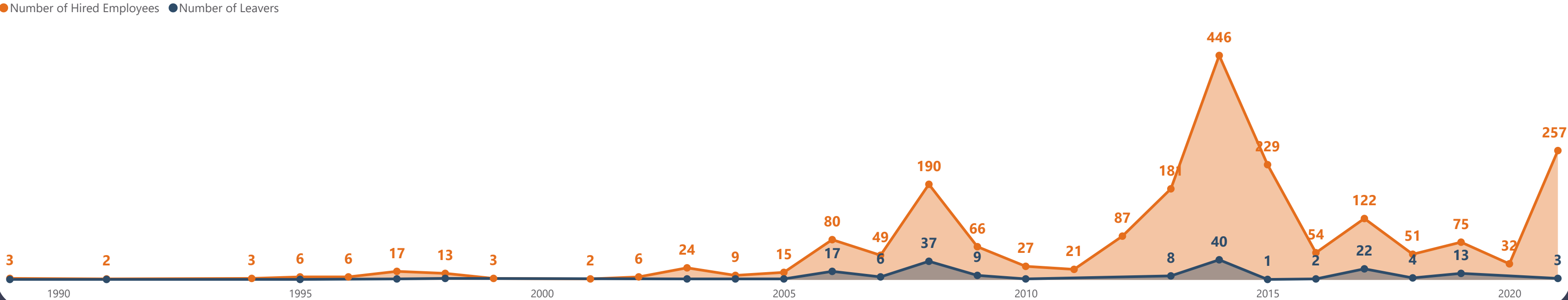
Number of Employees Per Company



Total Cost per Company



Hired Employees V.S Leavers Over Time



Employee Analysis



Age

20.7073.70

Date

1/1/195012/31/2021

Nationality

All

Gender

Female

Male

258



Saudi Employees

8.57%

Attrition



178

Leavers



387

On Leave employees



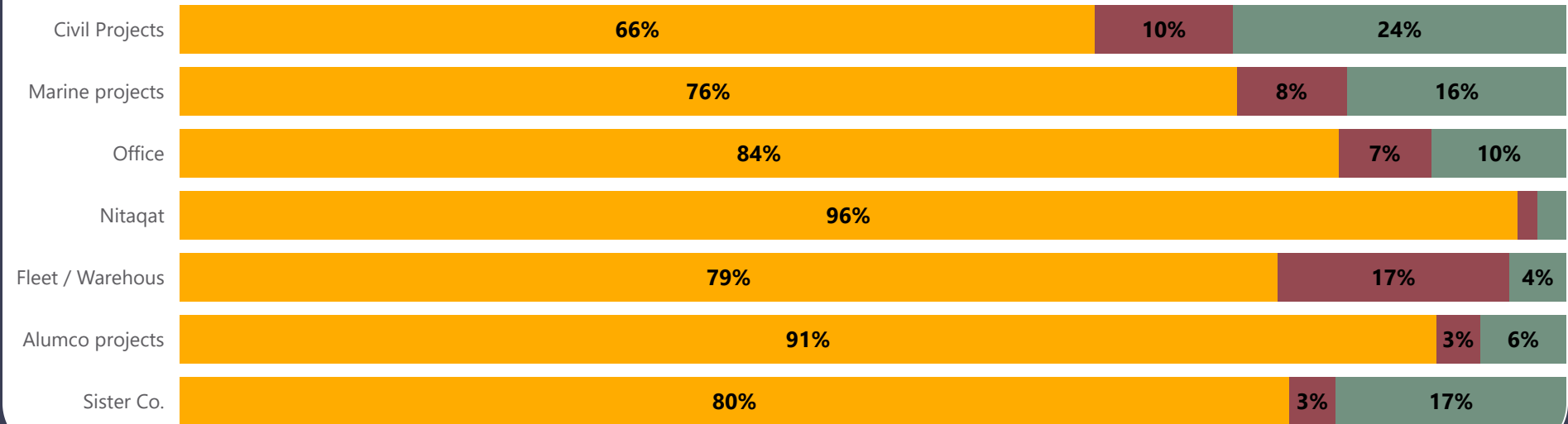
1511

Active Employees



Employee Status per Branch

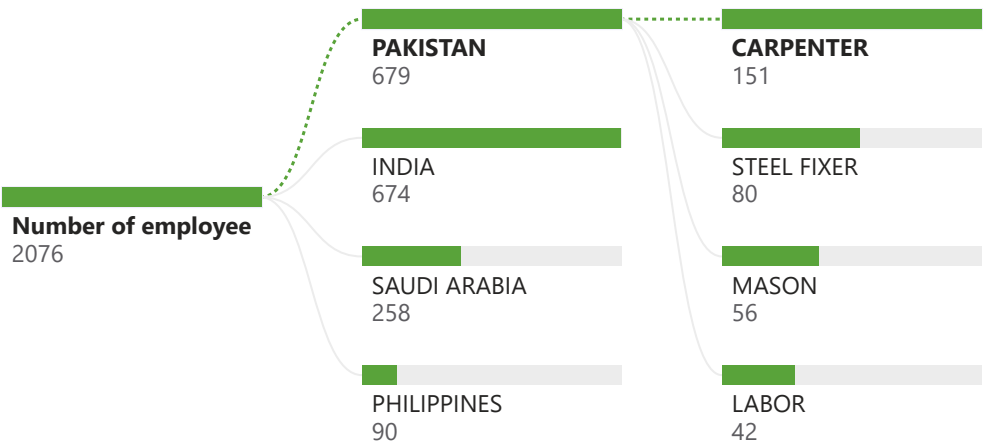
Employment Status ● Active ● Left ● Vacation



Nationality	Average of Age	AVG Of Salary	Total Cost	Average of Tenurity
SOMALIA	65	2200	3,492	7
U.S.A.	64	50000	63,574	3
TSHAD	62	2800	4,132	5
ENGLAND	61	55000	65,362	3
SRILANKA	58	9050	46,795	9
Switzerland	56	80000	94,884	3
SOUDAN	55	6799	111,214	14
TURKEY	55	5500	7,699	18
SENGAL	55	8000	10,338	7
BANGLADISH	52	1377	104,617	13
PHILIPPINES	52	5038	646,436	12
INDONESIA	49	1540	14,119	9
YAMEN	48	2916	263,071	12
LEBANON	47	26771	1,824,956	12
SYRIA	45	7719	644,324	12
PERAGUAY	45	32000	38,510	3
JORDAN	45	23229	349,266	11
PAKISTAN	43	1827	2,202,986	12
INDIA	43	2161	2,470,009	11
EGYPT	42	11611	666,232	7
NEPAL	40	1124	124,492	9
GHANA	40	4500	6,131	2

Nationality Job Title

PAKISTAN



Demographics and Distribution

Age

20.7073.70

Date

1/1/195012/31/2021

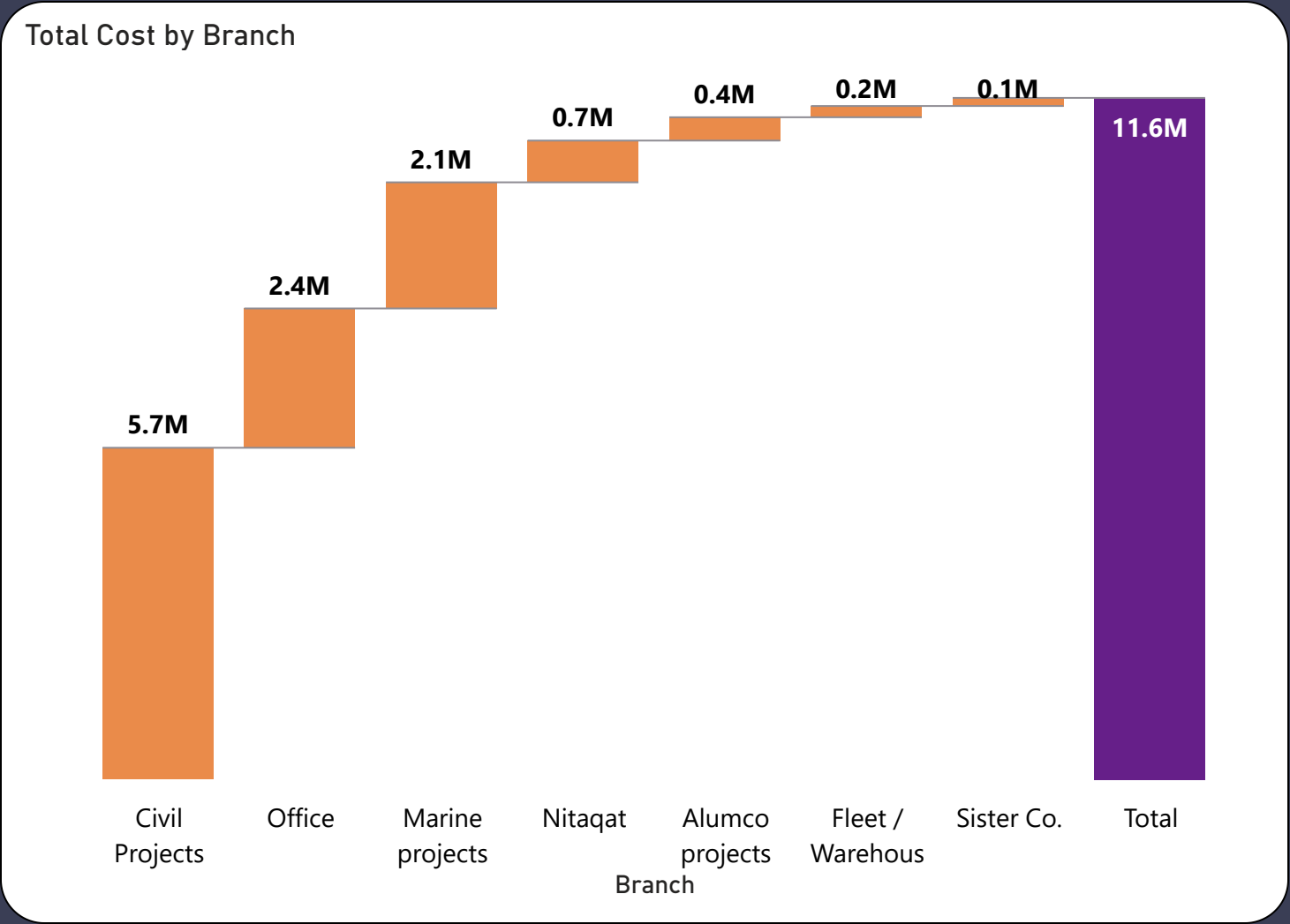
Nationality

All

Gender

Female

Male



Ask a question about your data

Try one of these to get started

top branches by attrition

top finish dates by attrition

top nationalities by attrition

what is the attrition by branch

what is the attrition by job title

what is the attrition by finish date

Show all suggestions