



Airplane Crashes Analysis

145K

Total Number of People Aboard

105K

Total Number of Fatalities

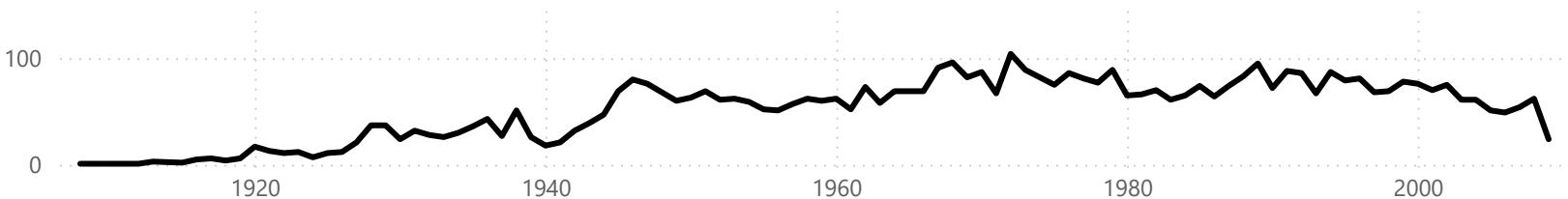
2470

Number of Operators

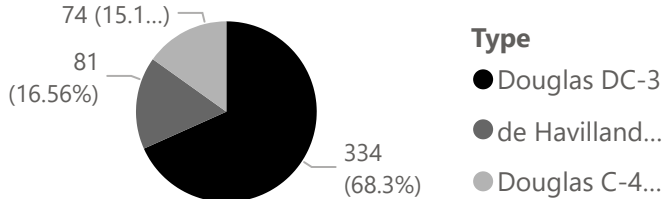
8440

Number of Ground Fatalities

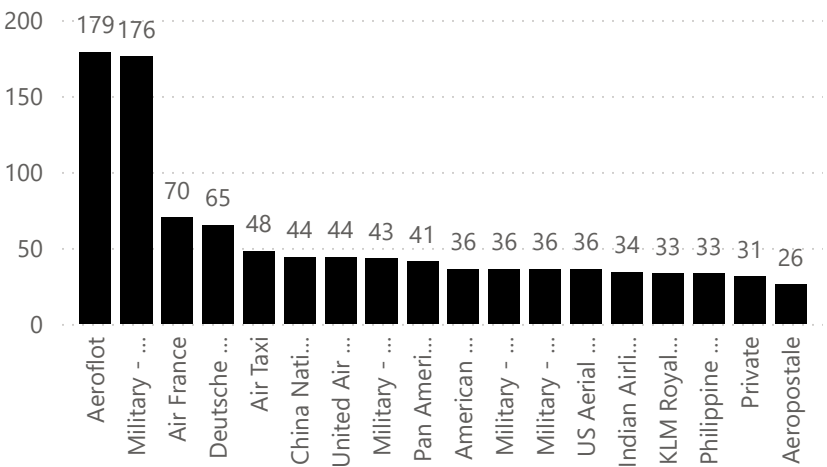
Number of Crashes by Year



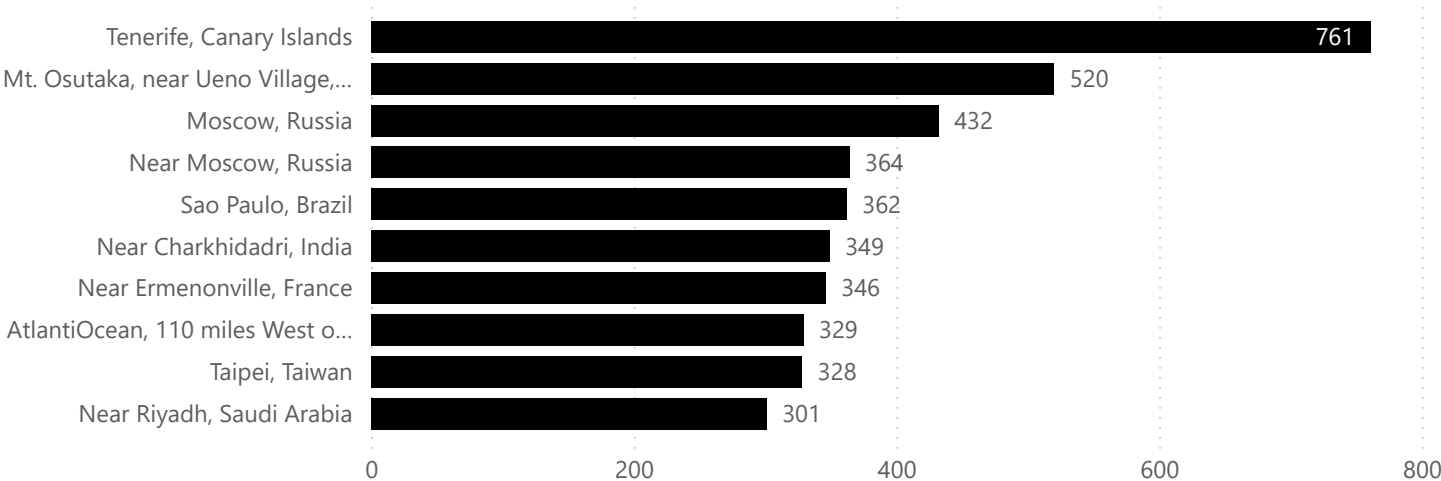
Number of Crashes by Type



Number of Crashes by Operator



Number of Fatalities by Location



Operator	Number of People Aboard	Number of Fatalities
Aeroflot	8870	7156
Military - U.S. Air Force	4502	3717
Air France	2874	1734
Pan American World Airways	2812	1302
United Air Lines	2460	1021
American Airlines	2063	1421
Philippine Air Lines	1712	455
China Airlines (Taiwan)	1590	847
Total	144551	105479

Operator	Number of Fatalities
Aeroflot	7156
Military - U.S. Air Force	3717
Air France	1734
American Airlines	1421
Pan American World Airways	1302
Military - U.S. Army Air Forces	1070
United Air Lines	1021
AVIANCA	945
Turkish Airlines (THY)	891
Total	105479

Type	Number of Ground Fatalities
Boeing 767-223ER	2750
Boeing B-767-222	2750
Antonov AN-32B	228
Boeing B-757-223	125
Boeing B-707-31	113
Canadair CL-44D4-1	107
Vickers Viscount 754D	87
Sukhoi Su-27	85
BAC One-Eleven 525ET	75
Total	8440