

Credit Card Transaction Report

Revenue

56.5M

Transaction Amount

45.5M

Total Interest

8.0M

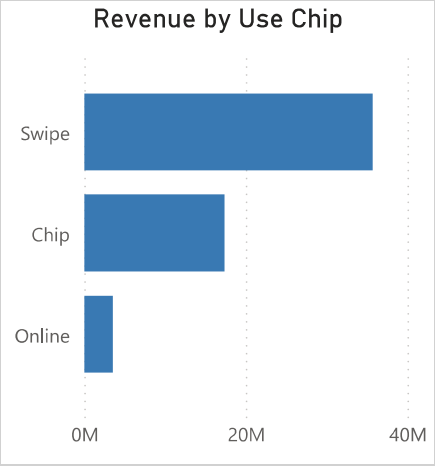
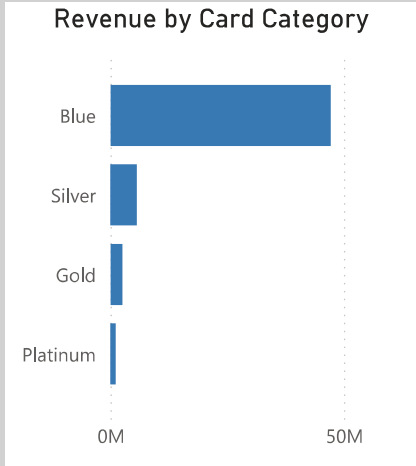
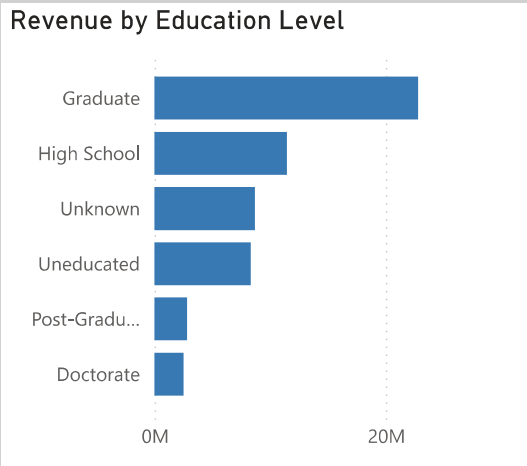
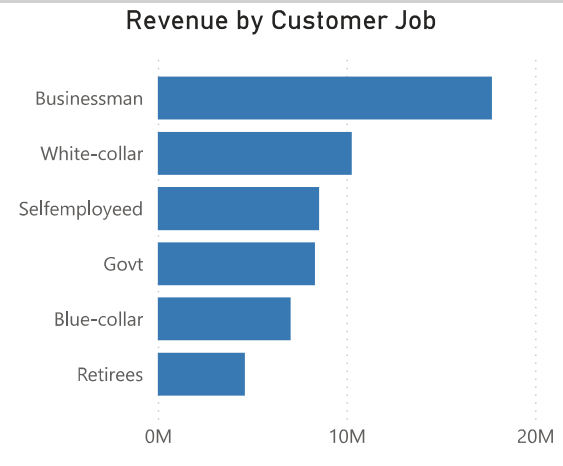
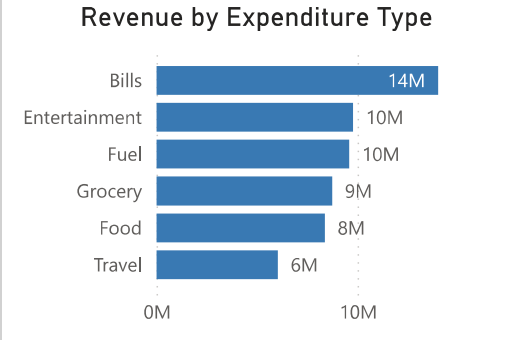
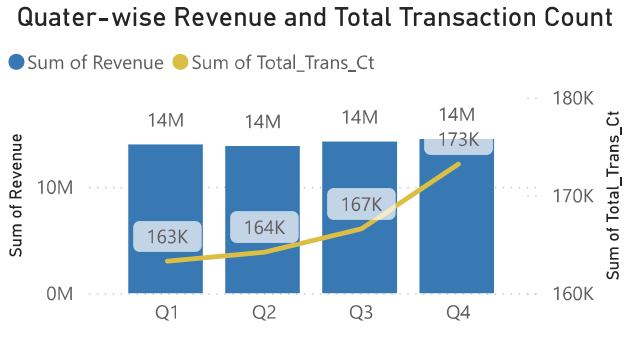
Transaction Count

667K

Week_Start_Date

All

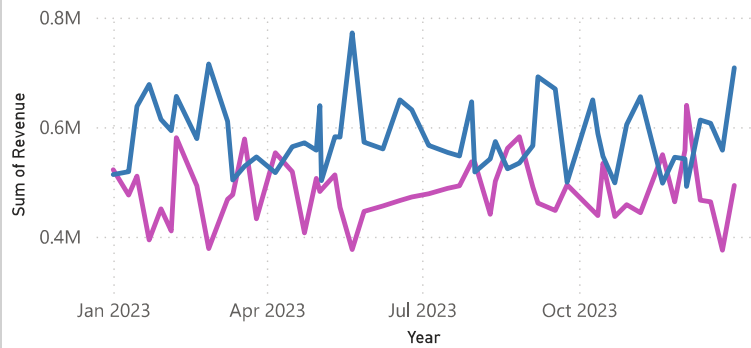
Card_Category	Sum of Revenue	Sum of Total_Trans_Amt	Sum of Interest_Earned
Blue	47188612	37840749	6614173
Gold	2533682	2091362	384755
Platinum	1135608	953314	161629
Silver	5659109	4647596	821923
Total	56517011	45533021	7982480



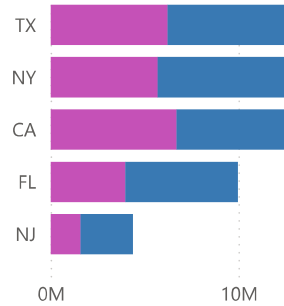
Credit Card Customer Report

Revenue	Transaction Amount	Total Interest	CSS	<div>Q4</div> <div>Q2</div> <div>Q3</div> <div>Q1</div>	<div>Week_Start_Date</div> <div>All</div>	<div>M</div> <div>F</div>
56.5M	45.5M	8.0M	3.19		<div>Gold</div> <div>Silver</div> <div>Blue</div> <div>Platinum</div>	<div>Low</div> <div>Med</div> <div>High</div>

Sum of Revenue by Year, Quarter, Month, Day and Gender

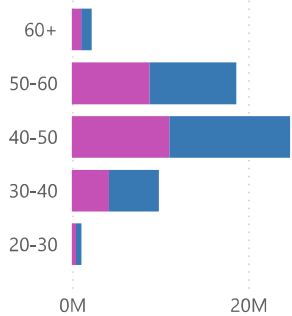


Top 5 States by Revenue

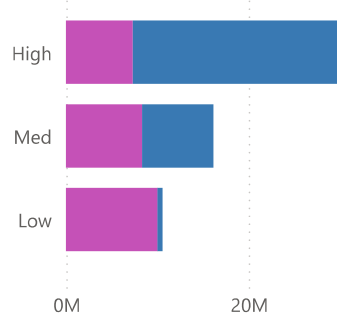


Customer_Job	Sum of Revenue	Sum of Total_Trans_Amt	Sum of Interest_Earned
Blue-collar	7040606	5602930	967751
Businessman	17697472	14538883	2584604
Govt	8335534	6701573	1182231
Retirees	4617448	3689646	641692
Selfemployeed	8542826	6640301	1141510
White-collar	10283124	8359688	1464691
Total	56517011	45533021	7982480

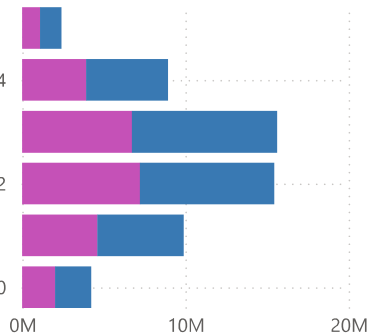
Revenue by Age Group



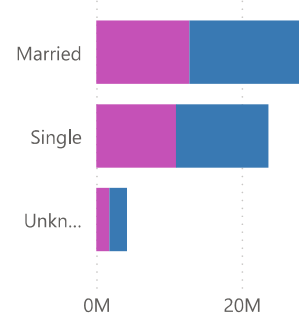
Revenue by Income Group



Revenue by Dependent



Revenue by Marital Status



Revenue by Educational Level

