


**biohack
academy**

Stirrer Assembly Guide



Assembly the box and position of the magnets


You may use one or two magnets. Use super glue to attach to the fan





Fan and LED circuit

Manhattan style soldering w/o breadboard. Check the Fritzing file for better documentation





Heating pad wiring

Vcc


Switch 1

Switch 2

Switch 3


68 Ohm
Power Resistors
in parallel

Wire to the Vcc of the heating pad





Attach the bottom panel





Put the lid on and mount the heating





**some
rights
reserved**

These slides are published by Waag
Society under CC-BY-SA 4.0 license