

# ROAD ACCIDENT ANALYSIS

Road Surface

☐ Dry

Weather Conditions

☒ Fine

Total CY casualties

158,0K

-10,6 %

Total CY accidents

117,0K

-10,4 %

CY Fatal casualties

2,4K

-29,4 %

CY Serious casualties

22,6K

-14,6 %

CY Slight casualties

132,9K

-9,4 %

Casualties by vehicle type



Agricultural

323



Other

1166



Bus

5335



Bike

12741



Van

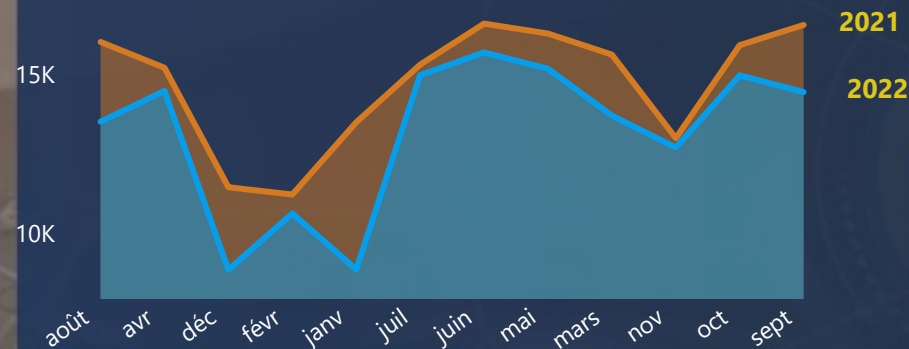
12772



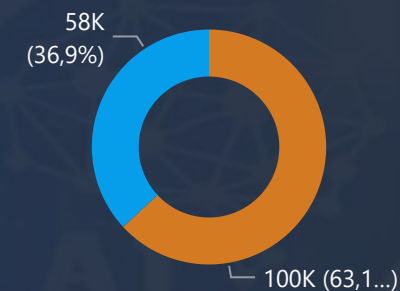
Car

125650

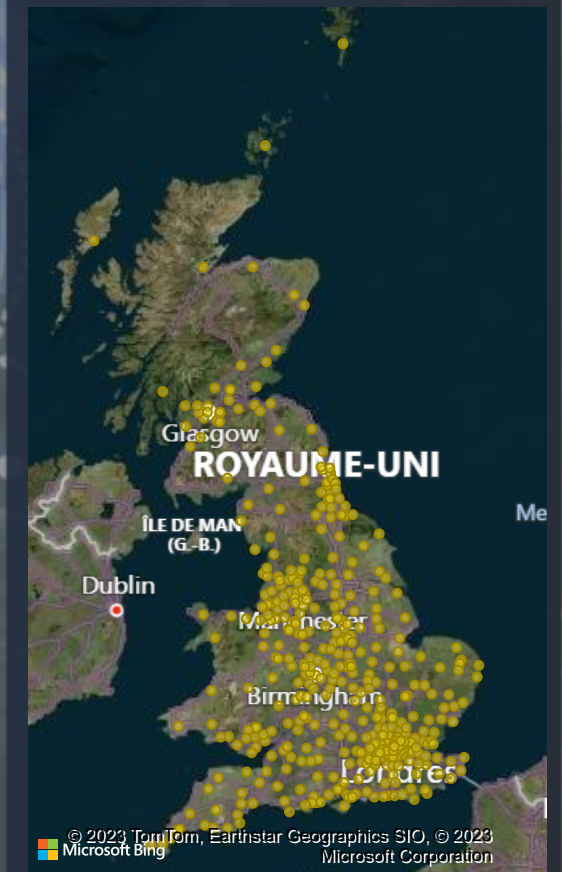
CY Casualties vs CP Casualties Monthly Trend



CY casualties by Urban/Rural



Casualties by location



CY casualties by Road Type



Casualties by Light cond

