



Employment Report

Age Ra.. Multiple values

Facility ..All

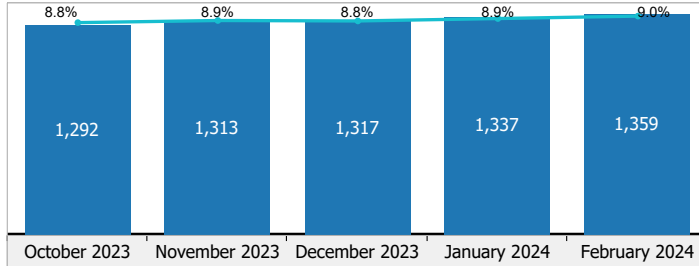
Date FY 2024 Q2 to FY 2024 Q4

Emplt/D.. Employment Combined

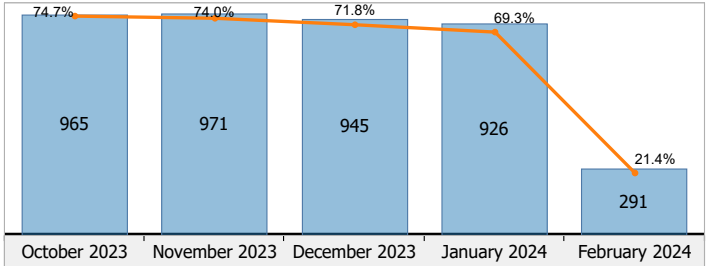
Total Waivers

14,860	14,925	14,969	14,993	15,044
October 2023	November 2023	December 2023	January 2024	February 2024

Authorizations



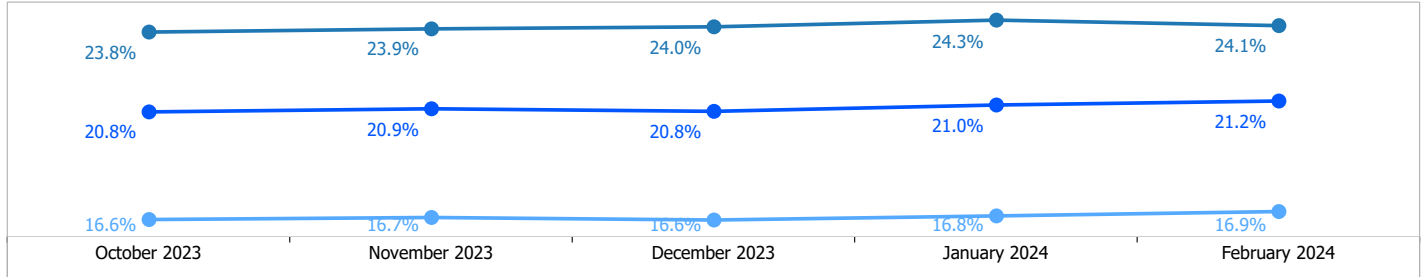
Claims



% of Individuals Authorizations

% of Auths with Claims Claims

Day Services to Employment Ratios



Community Day Serv as % of all DS
Employment as % of DH

Employment as % of all DS