

# Pizza Sales Dashboard

\$817.86K

Total Sales

50K

Units Sold

L

First size

Month

January

February

March

April

May

June

July

August

September

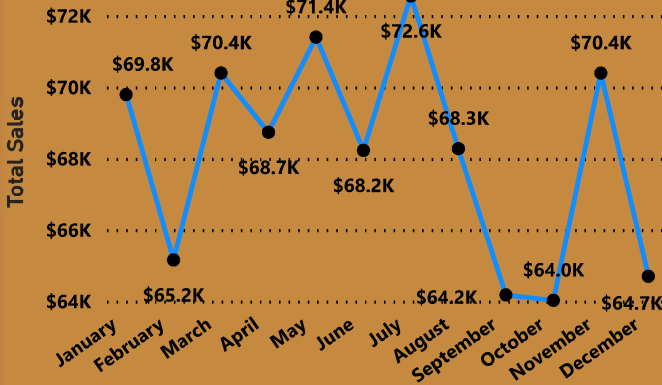
October

## Units Sold by Month



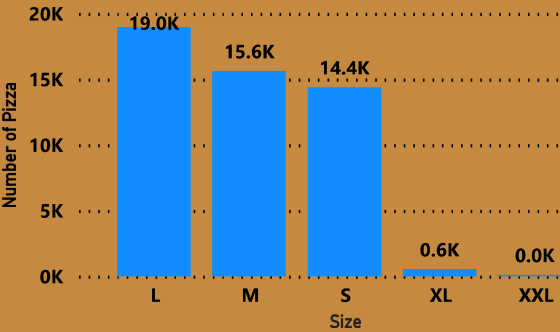
Units Sold

## Total Sales by Month



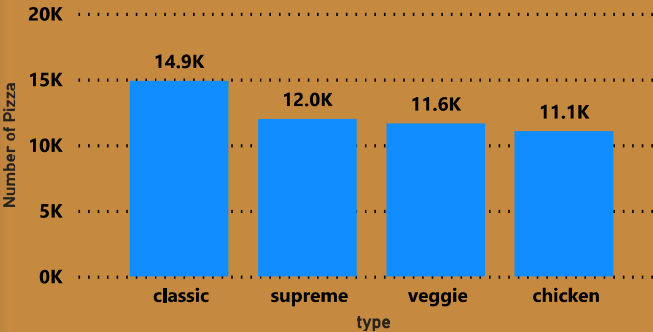
Month

## Pizza Size Distribution



Size

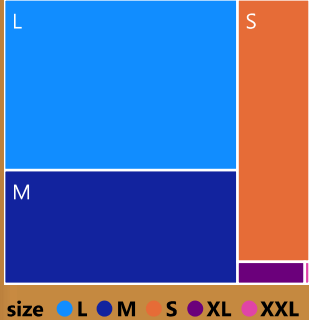
## Pizza Type Distribution



type

size	type	Total Sales
L	chicken	\$102,33
M	chicken	\$65,224.
S	chicken	\$28,35
L	classic	\$74,518.
M	classic	\$60,581.7
S	classic	\$69,870.2
XL	classic	\$14,07
XXL	classic	\$1,006.
L	supreme	\$94,258.
M	supreme	\$66,47
S	supreme	\$47,463.
L	veggie	\$104,202.
M	veggie	\$57,10
S	vegaie	\$32,386.7
Total		\$817,860.0

## Pizza Sales by Size



# Pizza Sales Dashboard

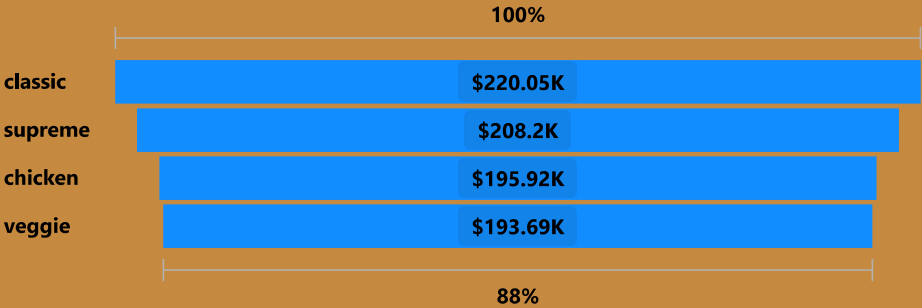
9:52:21 AM

Earliest time

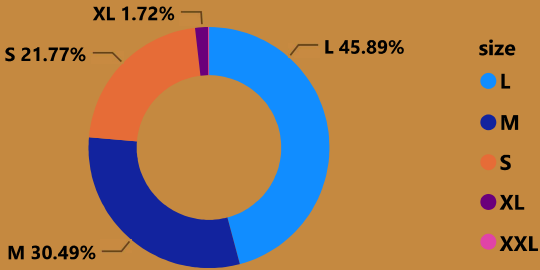
Friday

First Day of The Week

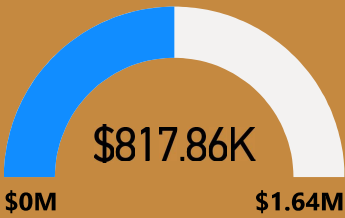
## Pizza Type Sales



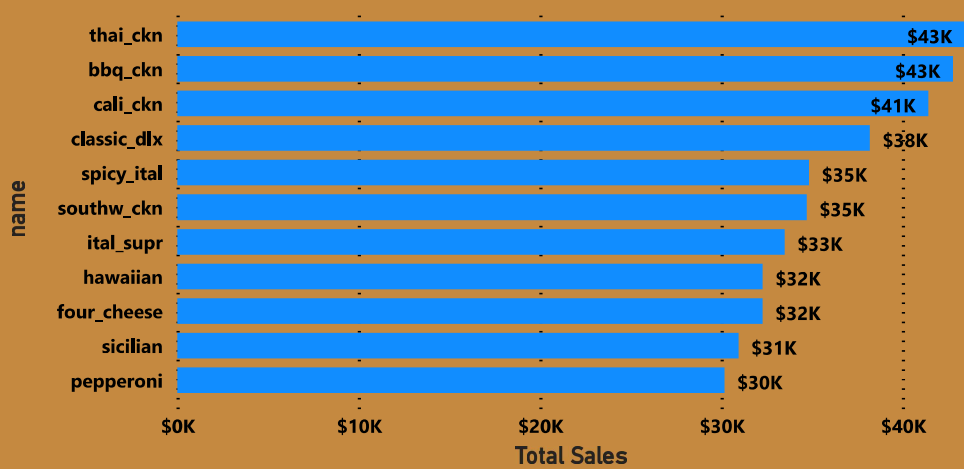
## Total Sales by size



## Total Sales



## Total Sales by name



## Total Units Sold by Week

